

EQ SMART-LEVEL ENTEGRA SYSTEM BOOK2015-2024

TABLE OF CONTENTS

2015 Aspire		6
2015 Anthem		6
2015 Cornerstone		7
2016 Aspire		8
2016 Aspire-Tag		9
2016 Anthem		10
2016 Cornerstone		11
2017 Aspire		12
2017 Apsire-Tag		13
2017 Anthem		14
2017 Cornerstone		15
2018 Apsire		16
2018 Apsire-Tag		17
2018 Anthem		18
2018 Cornerstone		19
2019 Vision 26X	Through 5/10/18	20
2019 Vision 26X	After 5/10/18	21
2019 Vision 29S	Through 5/10/18	22
2019 Vision 29S	After 5/10/18	23
2019 Vision 31V	Through 5/10/18	24
2019 Vision 31V	After 5/10/18	25
2019 Vision 31R	Through 5/10/18	24
2019 Vision 31R	After 5/10/18	25
2019 Emblem 36U	Through 5/10/18	26

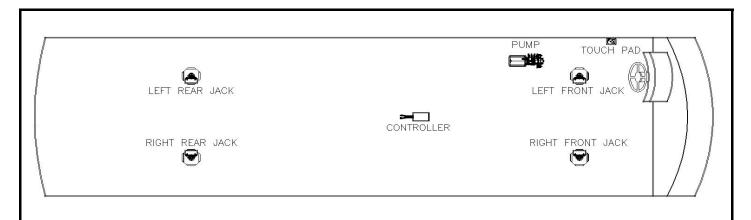
2019 Emblem 36U	After 5/10/18	27
2019 Emblem 36T	Through 5/10/18	26
2019 Emblem 36T	After 5/10/18	27
2019 Reatta		28
2019 Insignia		29
2019 Insignia-Tag		30
2019 Aspire		31
2019 Aspire-Tag		32
2019 Anthem		33
2019 Cornerstone		34
2020 Accolade		35
2020 Vision 26X		36
2020 Vision 27A		37
2020 Vision 29S		38
2020 Vision 29F, 31V		39
2020 Vision XL 34G, 33B		40
2020 Vision XL 36A		41
2020 Emblem		42
2020 Reatta		43
2020 Reatta XL		44
2020 Aspire 38M, 40P prior to 10	/1/19	45
2020 Aspire 38M, 40P after 10/1/	19	46
2020 Aspire 44B, 44F, 42DEQ, 44	4R, 44W	47
2020 Anthem		48

2020 Cornerstone	49
2021 Accolade	50
2021 Vision 26X	51
2021 Vision 27A	52
2021 Vision 29S	53
2021 Vision 29F, 31V	54
2021 Vision XL 34G, 36B	55
2021 Vision XL 36A	56
2021 Emblem	57
2021 Reatta	58
2021 Reatta XL	59
2021 Aspire	60
2021 Anthem	61
2021 Cornerstone	62
2022 Accolade	63
2022 Vision 26X	64
2022 Vision 27A	65
2022 Vision 29S	66
2022 Vision 29F, 31V	67
2022 Vision XL 34G, 36B	68
2022 Vision XL 36A, 36C	69
2022 Emblem	70
2022 Reatta	71
2022 Reatta XL	72
2022 Aspire	73

2022 Anthem	74
2022 Cornerstone	75
2023 Accolade & Accolade XL	76
2023 Accolade XT	77
2023 Vision 27A	78
2023 Vision 29S	79
2023 Vision 29F	80
2023 Vision XL 34G, 36B	81
2023 Vision XL 36A, 36C	82
2023 Emblem	83
2023 Reatta	84
2023 Reatta XL	85
2023 Aspire	86
2023 Anthem	87
2023 Cornerstone	88
2024 Accolade	89
2024 Accolade XL	90
2024 Accolade XT 29T	91
2024 Accolade XT 32U, 35L	92
2024 Vision 27A	93
2024 Vision 29S	94
2024 Vision 29F	95
2024 Vision XL 34G, 36B	96
2024 Vision XL 36A, 36C	97

2024 Emblem		98
2024 Reatta		99
2024 Reatta XL		100
2024 Aspire		101
2024 Anthem 44B, 44	1D, 44R, 44W, 44Z	102
2024 Anthem 44K		103
2024 Cornerstone		104
2024 Esteem XL		105
Jack Drawings	(7134, 7134TS, 7214, 7636)	106-115
Pump Drawings	(7545, 7545KS, 7948KS, 7953, 7953KS, 7960KS)	116-146
Hose Kits	(7547, 7952, 70091, 70109, 70110, 70111, 70112, 70239, 70462)	147-165
Wiring Schematic	(8630B, 8630C, 8738/8750, 8738C/8750 REV A, 8739, 8739 REV A)	166-171

ENTEGRA CHART MY 2015 ASPIRE ANTHEM MODELS




Notes:

Jack assembly in list includes mount plate and hardware. To order a replacement jack assembly, use part number 7134.

Item, Length	Description / Location	Qty	Color	Equalizer Part No.
Kit	(Items listed below)	1		8750A & 8750B
Pump	4-Function, Jacks	1		7545
Jack	17,500 lbs, 18" Stroke	4		7134TS
Touch Pad	Located to the left of the drivers seat	1		3103
AL Controller	Attached to bottom of structure	1		2745U
Harness	Connects Pump to Controller	1		6799U
Harness	Connects Controller to Touch Pad	1		6800U
Hose Kit	Complete Set of Hoses	1		7547
Hose, 3'	Pump to Jack, Left Front Top	1	Brown Solid	2458
Hose, 4'	Pump to Jack, Left Front Bottom	1	Brown Stripe	2459
Hose, 8'	Pump to Jack, Right Front Top	1	White Solid	2463
Hose, 10'	Pump to Jack, Right Front Bottom	1	White Stripe	2465
Hose, 10'	LR Jack Bottom to RR Jack Bottom	1	Org. Stripe/Yel Stripe	2465
Hose, 34'	Pump to Jack, Right Rear Top	1	Yellow Solid	2484
Hose, 36'	Pump to Jack, Right Rear Bottom	1	Yellow Stripe	2486
Hose, 36'	Pump to Jack, Left Rear Top	1	Orange Solid	2486
	Options			
	Revisions			

ENTEGRA CHART MY 2015 CORNERSTONE

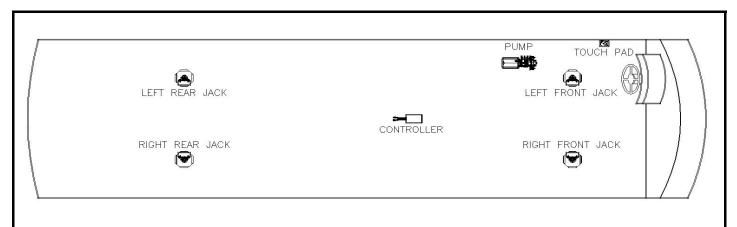


Notes:

Jack assembly in list includes mount plate and hardware. To order a replacement jack assembly, use part number 7134.

Item, Length	Description / Location	Qty	Color	Equalizer Part No.
Kit	(Items listed below)	1		8750A & 8750B
Pump	4-Function, Jacks	1		7545
Jack	17,500 lbs, 18" Stroke	4		7134TS
Touch Pad	Located to the left of the drivers seat	1		3103
AL Controller	Attached to bottom of structure	1		2745U
Harness	Connects Pump to Controller	1		6799U
Harness	Connects Controller to Touch Pad	1		6800U
Hose Kit	Complete Set of Hoses	1		7547
Hose, 3'	Pump to Jack, Right Front Top	1	White Solid	2458
Hose, 4'	Pump to Jack, Right Front Bottom	1	White Stripe	2459
Hose, 8'	Pump to Jack, Left Front Top	1	Brown Solid	2463
Hose, 10'	Pump to Jack, Left Front Bottom	1	Brown Stripe	2465
Hose, 10'	LR Jack Bottom to RR Jack Bottom	1	Org. Stripe/Yel Stripe	2465
Hose, 34'	Pump to Jack, Right Rear Top	1	Yellow Solid	2484
Hose, 36'	Pump to Jack, Right Rear Bottom	1	Yellow Stripe	2486
Hose, 36'	Pump to Jack, Left Rear Top	1	Orange Solid	2486
	Options			
	Povisions			
	Revisions			
	1			

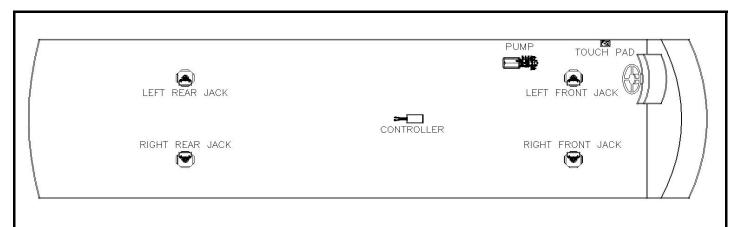
ENTEGRA MY 2016 ASPIRE



Notes:	

Item, Length	Description / Location	Qty	Color	Equalizer Part No.
Kit	(Items listed below)	1		8739A & 8739B
Pump	4-Function, Jacks	1		7953
Jack	12,000 lbs, 16" Stroke	4		7214
Touch Pad	Located to the left of the drivers seat	1		3103
AL Controller	Attached to bottom of structure	1		2745U
Harness	Connects Pump to Controller	1		6799U
Harness	Connects Controller to Touch Pad	1		6800U
Hose Kit	Complete Set of Hoses	1		7547
Hose, 3'	Pump to Jack, Left Front Top	1	Brown Solid	2458
Hose, 4'	Pump to Jack, Left Front Bottom	1	Brown Stripe	2459
Hose, 8'	Pump to Jack, Right Front Top	1	White Solid	2463
Hose, 10'	Pump to Jack, Right Front Bottom	1	White Stripe	2465
Hose, 10'	LR Jack Bottom to RR Jack Bottom	1	Org. Stripe/Yel Stripe	2465
Hose, 34'	Pump to Jack, Right Rear Top	1	Yellow Solid	2484
Hose, 36'	Pump to Jack, Right Rear Bottom	1	Yellow Stripe	2486
Hose, 36'	Pump to Jack, Left Rear Top	1	Orange Solid	2486
	Ontions			
	Options			
	Revisions			

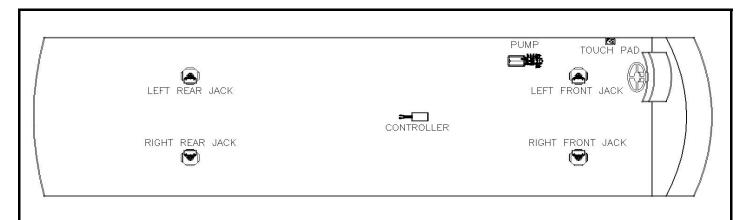
ENTEGRA MY 2016 ASPIRE-TAG AXLE



Notes:	

Item, Length	Description / Location	Qty	Color	Equalizer Part No
Kit	(Items listed below)	1		8738A & 8738B
Pump	4-Function, Jacks	1		7545
Jack	12,000 lbs, 16" Stroke/Front	2		7214
Jack	17,500 lbs, 18" Stroke/Rear	2		7134
Touch Pad	Located to the left of the drivers seat	1		3103
AL Controller	Attached to bottom of structure	1		2745U
Harness	Connects Pump to Controller	1		6799U
Harness	Connects Controller to Touch Pad	1		6800U
Hose Kit	Complete Set of Hoses	1		7547
Hose, 3'	Pump to Jack, Left Front Top	1	Brown Solid	2458
Hose, 4'	Pump to Jack, Left Front Bottom	1	Brown Stripe	2459
Hose, 8'	Pump to Jack, Right Front Top	1	White Solid	2463
Hose, 10'	Pump to Jack, Right Front Bottom	1	White Stripe	2465
Hose, 10'	LR Jack Bottom to RR Jack Bottom	1	Org. Stripe/Yel Stripe	2465
Hose, 34'	Pump to Jack, Right Rear Top	1	Yellow Solid	2484
Hose, 36'	Pump to Jack, Right Rear Bottom	1	Yellow Stripe	2486
Hose, 36'	Pump to Jack, Left Rear Top	1	Orange Solid	2486
	Options			
	+			
	Revisions			

ENTEGRA MY 2016 ANTHEM

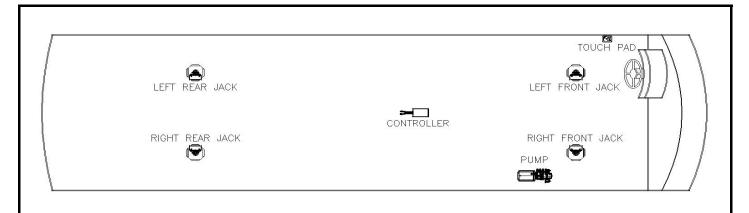


Notes:

Jack assembly in list includes mount plate and hardware. To order a replacement jack assembly, use part number 7134.

Item, Length	Description / Location	Qty	Color	Equalizer Part No.
Kit	(Items listed below)	1		8750A & 8750B
Pump	4-Function, Jacks	1		7545
Jack	17,500 lbs, 18" Stroke	4		7134TS
Touch Pad	Located to the left of the drivers seat	1		3103
AL Controller	Attached to bottom of structure	1		2745U
Harness	Connects Pump to Controller	1		6799U
Harness	Connects Controller to Touch Pad	1		6800U
Hose Kit	Complete Set of Hoses	1		7547
Hose, 3'	Pump to Jack, Left Front Top	1	Brown Solid	2458
Hose, 4'	Pump to Jack, Left Front Bottom	1	Brown Stripe	2459
Hose, 8'	Pump to Jack, Right Front Top	1	White Solid	2463
Hose, 10'	Pump to Jack, Right Front Bottom	1	White Stripe	2465
Hose, 10'	LR Jack Bottom to RR Jack Bottom	1	Org. Stripe/Yel Stripe	2465
Hose, 34'	Pump to Jack, Right Rear Top	1	Yellow Solid	2484
Hose, 36'	Pump to Jack, Right Rear Bottom	1	Yellow Stripe	2486
Hose, 36'	Pump to Jack, Left Rear Top	1	Orange Solid	2486
	Outland			
	Options			
	Revisions			

ENTEGRA MY2016 CORNERSTONE

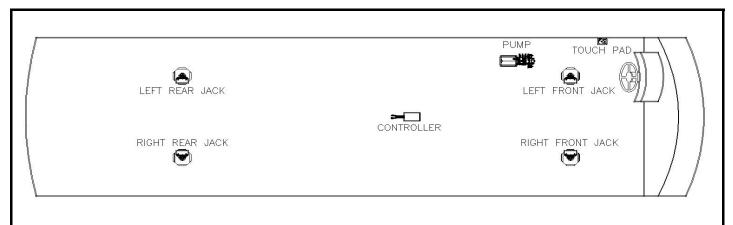


Notes:

Jack assembly in list includes mount plate and hardware. To order a replacement jack assembly, use part number 7134.

Item, Length	Description / Location	Qty	Color	Equalizer Part No.
Kit	(Items listed below)	1		8750A & 8750B
Pump	4-Function, Jacks	1		7545
Jack	17,500 lbs, 18" Stroke	4		7134TS
Touch Pad	Located to the left of the drivers seat	1		3103
AL Controller	Attached to bottom of structure	1		2745U
Harness	Connects Pump to Controller	1		6799U
Harness	Connects Controller to Touch Pad	1		6800U
Hose Kit	Complete Set of Hoses	1		7547
Hose, 3'	Pump to Jack, Right Front Top	1	White Solid	2458
Hose, 4'	Pump to Jack, Right Front Bottom	1	White Stripe	2459
Hose, 8'	Pump to Jack, Left Front Top	1	Brown Solid	2463
Hose, 10'	Pump to Jack, Left Front Bottom	1	Brown Stripe	2465
Hose, 10'	LR Jack Bottom to RR Jack Bottom	1	Org. Stripe/Yel Stripe	2465
Hose, 34'	Pump to Jack, Right Rear Top	1	Yellow Solid	2484
Hose, 36'	Pump to Jack, Right Rear Bottom	1	Yellow Stripe	2486
Hose, 36'	Pump to Jack, Left Rear Top	1	Orange Solid	2486
	Options			
	-			
	Revisions			

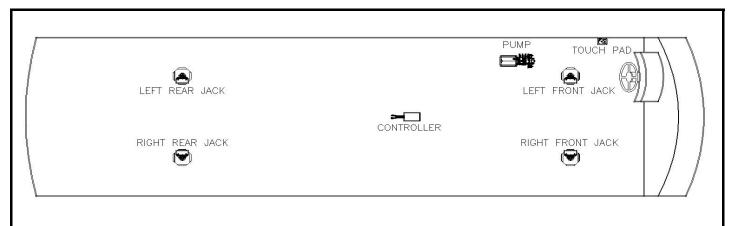
ENTEGRA MY 2017 ASPIRE



otes:	

Item, Length	Description / Location	Qty	Color	Equalizer Part No
Kit	(Items listed below)	1		8769 & 8770A
Pump	4-Function, Jacks	1		7953
Jack	12,000 lbs, 16" Stroke	4		7214
Touch Pad	Located to the left of the drivers seat	1		3103
AL Controller	Attached to bottom of structure	1		2745U
Harness	Connects Pump to Controller	1		6799U
Harness	Connects Controller to Touch Pad	1		6800U
Hose Kit	Complete Set of Hoses	1		7547
Hose, 3'	Pump to Jack, Left Front Top	1	Brown Solid	2458
Hose, 4'	Pump to Jack, Left Front Bottom	1	Brown Stripe	2459
Hose, 8'	Pump to Jack, Right Front Top	1	White Solid	2463
Hose, 10'	Pump to Jack, Right Front Bottom	1	White Stripe	2465
Hose, 10'	LR Jack Bottom to RR Jack Bottom	1	Org. Stripe/Yel Stripe	2465
Hose, 34'	Pump to Jack, Right Rear Top	1	Yellow Solid	2484
Hose, 36'	Pump to Jack, Right Rear Bottom	1	Yellow Stripe	2486
Hose, 36'	Pump to Jack, Left Rear Top	1	Orange Solid	2486
	Options			
	·			
				_
	Revisions			
	l e e e e e e e e e e e e e e e e e e e			

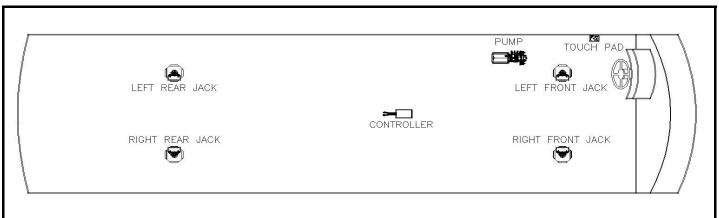
ENTEGRA MY 2017 ASPIRE-TAG AXLE



lotes:	

Item, Length	Description / Location	Qty	Color	Equalizer Part No
Kit	(Items listed below)	1		8769 & 8770B
Pump	4-Function, Jacks	1		7545
Jack	12,000 lbs, 16" Stroke/Front	2		7214
Jack	17,500 lbs, 18" Stroke/Rear	2		7134
Touch Pad	Located to the left of the drivers seat	1		3103
AL Controller	Attached to bottom of structure	1		2745U
Harness	Connects Pump to Controller	1		6799U
Harness	Connects Controller to Touch Pad	1		6800U
Hose Kit	Complete Set of Hoses	1		7547
Hose, 3'	Pump to Jack, Left Front Top	1	Brown Solid	2458
Hose, 4'	Pump to Jack, Left Front Bottom	1	Brown Stripe	2459
Hose, 8'	Pump to Jack, Right Front Top	1	White Solid	2463
Hose, 10'	Pump to Jack, Right Front Bottom	1	White Stripe	2465
Hose, 10'	LR Jack Bottom to RR Jack Bottom	1	Org. Stripe/Yel Stripe	2465
Hose, 34'	Pump to Jack, Right Rear Top	1	Yellow Solid	2484
Hose, 36'	Pump to Jack, Right Rear Bottom	1	Yellow Stripe	2486
Hose, 36'	Pump to Jack, Left Rear Top	1	Orange Solid	2486
	Options			
	+			
	Revisions			
	+			

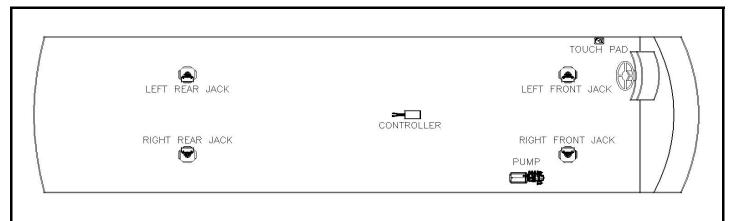
ENTEGRA MY 2017 ANTHEM



otes:				
Item, Length	Description / Location	Qty	Color	Equalizer Part N
Kit	(Items listed below)	1		8769 & 8770C
		. 1		

Item, Length	Description / Location	Qty	Color	Equalizer Part No.
Kit	(Items listed below)	1		8769 & 8770C
Pump	4-Function, Jacks	1		7545
Jack	17,500 lbs, 18" Stroke	4		7134
Touch Pad	Located to the left of the drivers seat	1		3103
AL Controller	Attached to bottom of structure	1		2745U
Harness	Connects Pump to Controller	1		6799U
Harness	Connects Controller to Touch Pad	1		6800U
Hose Kit	Complete Set of Hoses	1		7547
Hose, 3'	Pump to Jack, Left Front Top	1	Brown Solid	2458
Hose, 4'	Pump to Jack, Left Front Bottom	1	Brown Stripe	2459
Hose, 8'	Pump to Jack, Right Front Top	1	White Solid	2463
Hose, 10'	Pump to Jack, Right Front Bottom	1	White Stripe	2465
Hose, 10'	LR Jack Bottom to RR Jack Bottom	1	Org. Stripe/Yel Stripe	2465
Hose, 34'	Pump to Jack, Right Rear Top	1	Yellow Solid	2484
Hose, 36'	Pump to Jack, Right Rear Bottom	1	Yellow Stripe	2486
Hose, 36'	Pump to Jack, Left Rear Top	1	Orange Solid	2486
	Options			
	Revisions			

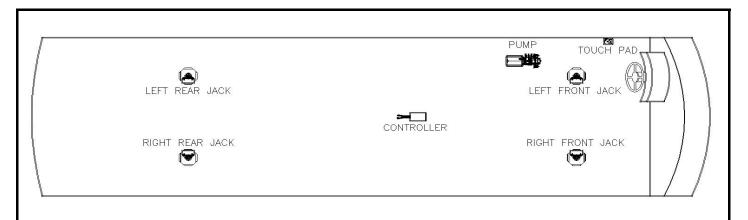
ENTEGRA MY 2017 CORNERSTONE



tes:

Item, Length	Description / Location	Qty	Color	Equalizer Part No
Kit	(Items listed below)	1		8769 & 8770C
Pump	4-Function, Jacks	1		7545
Jack	17,500 lbs, 18" Stroke	4		7134
Touch Pad	Located to the left of the drivers seat	1		3103
AL Controller	Attached to bottom of structure	1		2745U
Harness	Connects Pump to Controller	1		6799U
Harness	Connects Controller to Touch Pad	1		6800U
Hose Kit	Complete Set of Hoses	1		7547
Hose, 3'	Pump to Jack, Right Front Top	1	White Solid	2458
Hose, 4'	Pump to Jack, Right Front Bottom	1	White Stripe	2459
Hose, 8'	Pump to Jack, Left Front Top	1	Brown Solid	2463
Hose, 10'	Pump to Jack, Left Front Bottom	1	Brown Stripe	2465
Hose, 10'	LR Jack Bottom to RR Jack Bottom	1	Org. Stripe/Yel Stripe	2465
Hose, 34'	Pump to Jack, Right Rear Top	1	Yellow Solid	2484
Hose, 36'	Pump to Jack, Right Rear Bottom	1	Yellow Stripe	2486
Hose, 36'	Pump to Jack, Left Rear Top	1	Orange Solid	2486
	Options			
	Options		T	
	Revisions			

ENTEGRA MY 2018 ASPIRE

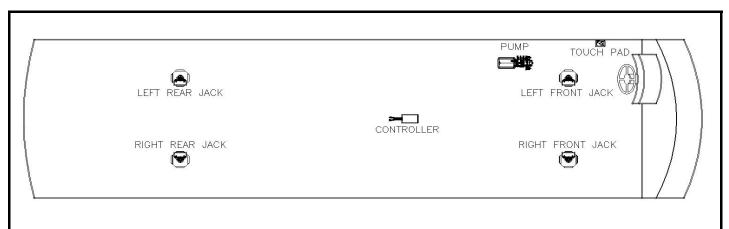


Notes:

Beginning in June of 2017 pump changed from 7953 to 7953KS

Item, Length	Description / Location	Qty	Color	Equalizer Part No.
Kit	(Items listed below)	1		8769 & 8770A
Pump	4-Function, Jacks	1		7953KS
Jack	12,000 lbs, 16" Stroke	4		7214
Touch Pad	Located to the left of the drivers seat	1		3103
AL Controller	Attached to bottom of structure	1		2745U
Harness	Connects Pump to Controller	1		6799U
Harness	Connects Controller to Touch Pad	1		6800U
Hose Kit	Complete Set of Hoses	1		7547
Hose, 3'	Pump to Jack, Left Front Top	1	Brown Solid	2458
Hose, 4'	Pump to Jack, Left Front Bottom	1	Brown Stripe	2459
Hose, 8'	Pump to Jack, Right Front Top	1	White Solid	2463
Hose, 10'	Pump to Jack, Right Front Bottom	1	White Stripe	2465
Hose, 10'	LR Jack Bottom to RR Jack Bottom	1	Org. Stripe/Yel Stripe	2465
Hose, 34'	Pump to Jack, Right Rear Top	1	Yellow Solid	2484
Hose, 36'	Pump to Jack, Right Rear Bottom	1	Yellow Stripe	2486
Hose, 36'	Pump to Jack, Left Rear Top	1	Orange Solid	2486
	Options			
	Revisions			

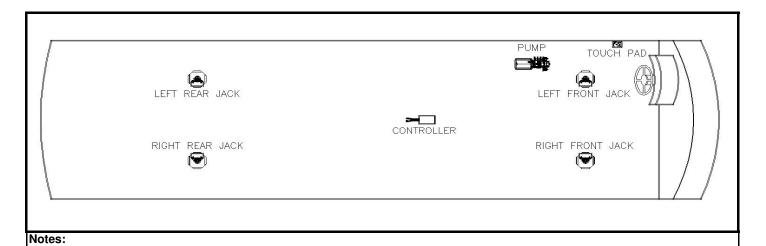
ENTEGRA MY 2018 ASPIRE-TAG AXLE



Notes:	
	_

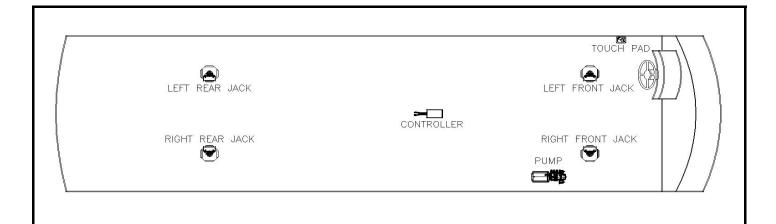
Item, Length	Description / Location	Qty	Color	Equalizer Part No.
Kit	(Items listed below)	1		8769 & 8770B
Pump	4-Function, Jacks	1		7545
Jack	12,000 lbs, 16" Stroke/Front	2		7214
Jack	17,500 lbs, 18" Stroke/Rear	2		7134
Touch Pad	Located to the left of the drivers seat	1		3103
AL Controller	Attached to bottom of structure	1		2745U
Harness	Connects Pump to Controller	1		6799U
Harness	Connects Controller to Touch Pad	1		6800U
Hose Kit	Complete Set of Hoses	1		7547
Hose, 3'	Pump to Jack, Left Front Top	1	Brown Solid	2458
Hose, 4'	Pump to Jack, Left Front Bottom	1	Brown Stripe	2459
Hose, 8'	Pump to Jack, Right Front Top	1	White Solid	2463
Hose, 10'	Pump to Jack, Right Front Bottom	1	White Stripe	2465
Hose, 10'	LR Jack Bottom to RR Jack Bottom	1	Org. Stripe/Yel Stripe	2465
Hose, 34'	Pump to Jack, Right Rear Top	1	Yellow Solid	2484
Hose, 36'	Pump to Jack, Right Rear Bottom	1	Yellow Stripe	2486
Hose, 36'	Pump to Jack, Left Rear Top	1	Orange Solid	2486
	Options			
	·			
	Revisions			
	Tievisions			

ENTEGRA MY 2018 ANTHEM



Item, Length	Description / Location	Qty	Color	Equalizer Part N
Kit	(Items listed below)	1	33.5.	8769 & 87700
Pump	4-Function, Jacks	1		7545
Jack	17,500 lbs, 18" Stroke	4		7134
Touch Pad	Located to the left of the drivers seat	1		3103
AL Controller	Attached to bottom of structure	1		2745U
Harness	Connects Pump to Controller	1		6799U
Harness	Connects Controller to Touch Pad	1		6800U
Hose Kit	Complete Set of Hoses	1		7547
Hose, 3'	Pump to Jack, Left Front Top	1	Brown Solid	2458
Hose, 4'	Pump to Jack, Left Front Bottom	1	Brown Stripe	2459
Hose, 8'	Pump to Jack, Right Front Top	1	White Solid	2463
Hose, 10'	Pump to Jack, Right Front Bottom	1	White Stripe	2465
Hose, 10'	LR Jack Bottom to RR Jack Bottom	1	Org. Stripe/Yel Stripe	2465
Hose, 34'	Pump to Jack, Right Rear Top	1	Yellow Solid	2484
Hose, 36'	Pump to Jack, Right Rear Bottom	1	Yellow Stripe	2486
Hose, 36'	Pump to Jack, Left Rear Top	1	Orange Solid	2486
	Options			
	Options			
	+			
	Revisions			


ENTEGRA MY 2018 CORNERSTONE



Notes:

Item, Length	Description / Location	Qty	Color	Equalizer Part I
Kit	(Items listed below)	1	00.01	8769 & 87700
Pump	4-Function, Jacks	1		7545
Jack	17,500 lbs, 18" Stroke	4		7134
Touch Pad	Located to the left of the drivers seat	1		3103
AL Controller	Attached to bottom of structure	1		2745U
Harness	Connects Pump to Controller	1		6799U
Harness	Connects Controller to Touch Pad	1		6800U
Hose Kit	Complete Set of Hoses	1		7547
Hose, 3'	Pump to Jack, Right Front Top	1	White Solid	2458
Hose, 4'	Pump to Jack, Right Front Bottom	1	White Stripe	2459
Hose, 8'	Pump to Jack, Left Front Top	1	Brown Solid	2463
Hose, 10'	Pump to Jack, Left Front Bottom	1	Brown Stripe	2465
Hose, 10'	LR Jack Bottom to RR Jack Bottom	1	Org. Stripe/Yel Stripe	2465
Hose, 34'	Pump to Jack, Right Rear Top	1	Yellow Solid	2484
Hose, 36'	Pump to Jack, Right Rear Bottom	1	Yellow Stripe	2486
Hose, 36'	Pump to Jack, Left Rear Top	1	Orange Solid	2486
	Options			
	Options			
	+			
	Revisions			


MY2019 VISION 26X (Shipped to Jayco through 5/10/18)



Notes:	

Item, Length	Description / Location	Qty	Color	Equalizer Part N
Kit	(Items listed below)	1		
Pump	4-Function, Jacks	1		7960KS
Jacks	7,500 lbs, 15" Stroke Jacks	4		7636
Touch Pad	Located in dash left of driver	1		3103
AL Controller	Attached to bottom of structure	1		3197U
Harness	Connects Controller & Touch Pad	1		6127U
Harness	Connects Controller & Pump	1		6799U
Hose Kit	Complete Set of Hoses	1		70109
Hose, 4'	Pump to Jack, Right Rear Top	1	Yellow Solid	2459
Hose, 4'	Pump to Jack, Right Rear Bottom	1	Yellow Stripe	2459
Hose, 8'	LR Jack Bottom to RR Jack Bottom	1	Orange/Yellow Stripe	2463
Hose, 8'	Pump to Jack, Left Rear Top	1	Orange Solid	2463
Hose, 12'	LF Jack Bottom to RF Jack Bottom	1	Brown/White Stripe	2467
Hose, 18'	Pump to Jack, Right Front Top	1	White Solid	2473
Hose, 18'	Pump to Jack, Right Front Bottom	1	White Stripe	2473
Hose, 20'	Pump to Jack, Left Front Top	1	Brown Solid	2475
				-
·				
	Options			
	+			
	+			
	+			
	Revisions			
		•		
· · · · · · · · · · · · · · · · · · ·				

MY2019 VISION 26X (Shipped to Jayco after 5/10/18)

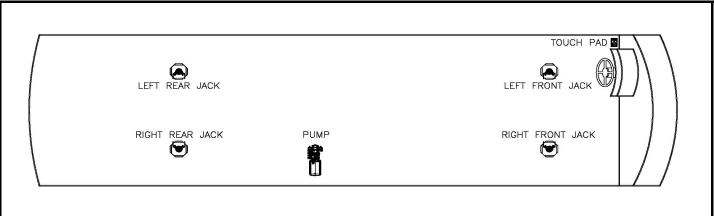


N	Otos	

After May 10th, 2018 the controls were changed to Smart Level

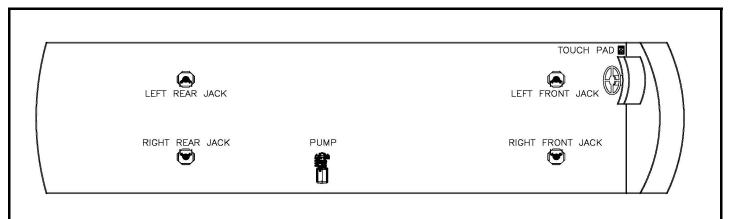
Kit (Items listed below) Pump Jacks 7 Control Panel Lo Harness Conne Hose Kit Hose, 4' Pump to Hose, 8' LR Jack E Hose, 8' Pu Hose, 12' LF Jack I Hose, 18' Pum Hose, 18' Pum	4-Function, Jacks 500 lbs, 15" Stroke Jacks cated in dash left of driver cts Control Panel & Pump Complete Set of Hoses p to Jack, Right Rear Top Jack, Right Rear Bottom bottom to RR Jack Bottom mp to Jack, Left Rear Top Sottom to RF Jack Bottom to to Jack, Right Front Top Jack, Right Front Bottom p to Jack, Left Front Top	1 1 1 1 1	Yellow Solid Yellow Stripe Orange/Yellow Stripe Orange Solid Brown/White Stripe	7960KS 7636 3197SBT 6147 70109 2459 2459 2463 2463
Jacks 7 Control Panel Lo Harness Conne Hose Kit Pum Hose, 4' Pump to Hose, 8' LR Jack E Hose, 8' Pu Hose, 12' LF Jack E Hose, 18' Pum Hose, 18' Pump to	500 lbs, 15" Stroke Jacks cated in dash left of driver cts Control Panel & Pump Complete Set of Hoses p to Jack, Right Rear Top Jack, Right Rear Bottom to RR Jack Bottom to RR Jack Bottom to RF Jack Bottom to Tack, Right Front Top Jack, Right Front Bottom Jack, Right Front Bottom	4 1 1 1 1 1 1 1 1 1	Yellow Stripe Orange/Yellow Stripe Orange Solid Brown/White Stripe	7636 3197SBT 6147 70109 2459 2459 2463 2463
Control Panel Lo Harness Conne Hose Kit Pum Hose, 4' Pump to Hose, 8' LR Jack E Hose, 8' Pu Hose, 12' LF Jack E Hose, 18' Pum Hose, 18' Pump to	cated in dash left of driver cts Control Panel & Pump Complete Set of Hoses p to Jack, Right Rear Top o Jack, Right Rear Bottom bottom to RR Jack Bottom mp to Jack, Left Rear Top Bottom to RF Jack Bottom to to Jack, Right Front Top Jack, Right Front Bottom	1 1 1 1 1 1 1 1 1	Yellow Stripe Orange/Yellow Stripe Orange Solid Brown/White Stripe	3197SBT 6147 70109 2459 2459 2463 2463
Harness Conne Hose Kit Pum Hose, 4' Pump to Hose, 8' LR Jack E Hose, 8' Pu Hose, 12' LF Jack E Hose, 18' Pum Hose, 18' Pump to	cts Control Panel & Pump Complete Set of Hoses p to Jack, Right Rear Top Jack, Right Rear Bottom Bottom to RR Jack Bottom mp to Jack, Left Rear Top Bottom to RF Jack Bottom to to Jack, Right Front Top Jack, Right Front Bottom	1 1 1 1 1 1 1 1	Yellow Stripe Orange/Yellow Stripe Orange Solid Brown/White Stripe	6147 70109 2459 2459 2463 2463
Hose Kit Hose, 4' Pump to Hose, 4' Hose, 8' Hose, 8' Hose, 12' Hose, 18' Hose, 18' Pum Hose, 18' Pum Hose, 18' Pum Hose, 18' Pump to	Complete Set of Hoses p to Jack, Right Rear Top Jack, Right Rear Bottom to RR Jack Bottom to Jack, Left Rear Top Bottom to RF Jack Bottom to to Jack, Right Front Top Jack, Right Front Bottom	1 1 1 1 1 1	Yellow Stripe Orange/Yellow Stripe Orange Solid Brown/White Stripe	70109 2459 2459 2463 2463
Hose, 4' Pum Hose, 4' Pump to Hose, 8' LR Jack E Hose, 8' Pu Hose, 12' LF Jack I Hose, 18' Pum Hose, 18' Pum Hose, 18' Pump to	p to Jack, Right Rear Top o Jack, Right Rear Bottom Bottom to RR Jack Bottom on to Jack, Left Rear Top Bottom to RF Jack Bottom to to Jack, Right Front Top Jack, Right Front Bottom	1 1 1 1 1	Yellow Stripe Orange/Yellow Stripe Orange Solid Brown/White Stripe	2459 2459 2463 2463
Hose, 4' Pump to Hose, 8' LR Jack E Hose, 8' Pu Hose, 12' LF Jack I Hose, 18' Pum Hose, 18' Pump to	D Jack, Right Rear Bottom Bottom to RR Jack Bottom mp to Jack, Left Rear Top Bottom to RF Jack Bottom to Jack, Right Front Top Jack, Right Front Bottom	1 1 1 1 1	Yellow Stripe Orange/Yellow Stripe Orange Solid Brown/White Stripe	2459 2463 2463
Hose, 8' LR Jack E Hose, 8' Pu Hose, 12' LF Jack I Hose, 18' Pum Hose, 18' Pump to	Sottom to RR Jack Bottom mp to Jack, Left Rear Top Bottom to RF Jack Bottom to Jack, Right Front Top Jack, Right Front Bottom	1 1 1	Orange/Yellow Stripe Orange Solid Brown/White Stripe	2463 2463
Hose, 8' Pu Hose, 12' LF Jack I Hose, 18' Pum Hose, 18' Pump to	mp to Jack, Left Rear Top Bottom to RF Jack Bottom to Jack, Right Front Top Jack, Right Front Bottom	1 1 1	Orange Solid Brown/White Stripe	2463
Hose, 12' LF Jack I Hose, 18' Pum Hose, 18' Pump to	Bottom to RF Jack Bottom to Jack, Right Front Top Jack, Right Front Bottom	1	Brown/White Stripe	
Hose, 18' Pum Hose, 18' Pump to	to Jack, Right Front Top Jack, Right Front Bottom	1		
Hose, 18' Pump to	Jack, Right Front Bottom		14(1.1)	2467
,			White Solid	2473
Hose, 20' Pur	np to Jack, Left Front Top	1	White Stripe	2473
		1	Brown Solid	2475
	Options			
	Revisions		<u> </u>	
	11011010110			
	11071010110			
	110110110			

MY2019 VISION 29S (Shipped to Jayco through 5/10/18)



es:				
,3.				
Item, Length	Description / Location	Qty	Color	Equalizer Part
Kit	(Items listed below)	1		
Pump	4-Function, Jacks	1		7960KS
Jacks	7,500 lbs, 15" Stroke Jacks	4		7636
Touch Pad	Located in dash left of driver	11		3103
AL Controller	Attached to bottom of structure	1		3197U
Harness	Connects Controller & Touch Pad	1		6127U
Harness	Connects Controller & Pump	1		6799U
Hose Kit	Complete Set of Hoses	1		70111
Hose, 8'	LR Jack Bottom to RR Jack Bottom	1	Orange/Yellow Stripe	2463
Hose, 10'	Pump to Jack, Right Rear Top	1	Yellow Solid	2465
Hose, 10'	Pump to Jack, Right Rear Bottom	1	Yellow Stripe	2465
Hose, 12'	LF Jack Bottom to RF Jack Bottom	1	Brown/White Stripe	2467
Hose, 12'	Pump to Jack, Right Front Top	1	White Solid	2467
Hose, 14'	Pump to Jack, Right Front Bottom	1	White Stripe	2469
Hose, 14'	Pump to Jack, Left Rear Top	1	Orange Solid	2469
Hose, 16'	Pump to Jack, Left Front Top	1	Brown Solid	2471
	Options			
	Revisions			

MY2019 VISION 29S (Shipped to Jayco after 5/10/18)




•				
N	\mathbf{n}	ıΤſ	٠.	•

After May 10th, 2018 the controls were changed to Smart Level

Item, Length	Description / Location	Qty	Color	Equalizer Part No.
Kit	(Items listed below)	1		
Pump	4-Function, Jacks	1		7960KS
Jacks	7,500 lbs, 15" Stroke Jacks	4		7636
Control Panel	Located in dash left of driver	1		3197SBT
Harness	Connects Control Panel & Pump	1		6147
Hose Kit	Complete Set of Hoses	1		70111
Hose, 8'	LR Jack Bottom to RR Jack Bottom	1	Orange/Yellow Stripe	2463
Hose, 10'	Pump to Jack, Right Rear Top	1	Yellow Solid	2465
Hose, 10'	Pump to Jack, Right Rear Bottom	1	Yellow Stripe	2465
Hose, 12'	LF Jack Bottom to RF Jack Bottom	1	Brown/White Stripe	2467
Hose, 12'	Pump to Jack, Right Front Top	1	White Solid	2467
Hose, 14'	Pump to Jack, Right Front Bottom	1	White Stripe	2469
Hose, 14'	Pump to Jack, Left Rear Top	1	Orange Solid	2469
Hose, 16'	Pump to Jack, Left Front Top	1	Brown Solid	2471
	Options			
	Produkana			
	Revisions			
_				


MY2019 VISION 31V 31R (Shipped to Jayco through 5/10/18)



Notes:			


Kit (Ite Pump Jacks Touch Pad AL Controller Harness Harness Hose Kit Hose, 4' Hose, 8' Hose, 8' Hose, 12' Hose, 22' Hose, 22' Hose, 22' Hose, 24'	tems listed below) 4-Function, Jacks	1		
Jacks Touch Pad AL Controller Harness Harness Hose Kit Hose, 4' Hose, 8' Hose, 8' Hose, 12' Hose, 22' Hose, 22'	4-Function, Jacks			
Touch Pad AL Controller Harness Harness Hose Kit Hose, 4' Hose, 8' Hose, 8' Hose, 12' Hose, 22' Hose, 22'	aston, casks	1		7960KS
AL Controller Harness Harness Hose Kit Hose, 4' Hose, 8' Hose, 8' Hose, 12' Hose, 22' Hose, 22'	7,500 lbs, 15" Stroke Jacks	4		7636
Harness Harness Hose Kit Hose, 4' Hose, 8' Hose, 8' Hose, 12' Hose, 22' Hose, 22'	Located in dash left of driver	1		3103
Harness Hose Kit Hose, 4' Hose, 4' Hose, 8' Hose, 8' Hose, 12' Hose, 22' Hose, 22'	Attached to bottom of structure	1		3197U
Hose Kit Hose, 4' Hose, 4' Hose, 8' Hose, 8' Hose, 12' Hose, 22' Hose, 22'	Connects Controller & Touch Pad	1		6127U
Hose, 4' Hose, 4' Hose, 8' Hose, 8' Hose, 12' Hose, 22' Hose, 22'	Connects Controller & Pump	1		6799U
Hose, 4' Hose, 8' Hose, 8' Hose, 12' Hose, 22' Hose, 22'	Complete Set of Hoses	1		70110
Hose, 8' Hose, 8' Hose, 12' Hose, 22' Hose, 22'	Pump to Jack, Right Rear Top	1	Yellow Solid	2459
Hose, 8' Hose, 12' Hose, 22' Hose, 22'	Pump to Jack, Right Rear Bottom	1	Yellow Stripe	2459
Hose, 12' Hose, 22' Hose, 22'	LR Jack Bottom to RR Jack Bottom	1	Orange/Yellow Stripe	2463
Hose, 22' Hose, 22'	Pump to Jack, Left Rear Top	1	Orange Solid	2463
Hose, 22'	LF Jack Bottom to RF Jack Bottom	1	Brown/White Stripe	2467
	Pump to Jack, Right Front Top	1	White Solid	2476
	Pump to Jack, Right Front Bottom	1	White Stripe	2476
	Pump to Jack, Left Front Top	1	Brown Solid	2478
	Options		T	
1	Revisions			

MY2019 VISION 31V 31R (Shipped to Jayco after 5/10/18)



Item, Length	Description / Location	Qty	Color	Equalizer Part
Kit	(Items listed below)	1		
Pump	4-Function, Jacks	1		7960KS
Jacks	7,500 lbs, 15" Stroke Jacks	4		7636
Control Panel	Located in dash left of driver	1		3197SBT
Harness	Connects Control Panel & Pump	1		6147
Hose Kit	Complete Set of Hoses	1		70110
Hose, 4'	Pump to Jack, Right Rear Top	1	Yellow Solid	2459
Hose, 4'	Pump to Jack, Right Rear Bottom	1	Yellow Stripe	2459
Hose, 8'	LR Jack Bottom to RR Jack Bottom	1	Orange/Yellow Stripe	2463
Hose, 8'	Pump to Jack, Left Rear Top	1	Orange Solid	2463
Hose, 12'	LF Jack Bottom to RF Jack Bottom	1	Brown/White Stripe	2467
Hose, 22'	Pump to Jack, Right Front Top	1	White Solid	2476
Hose, 22'	Pump to Jack, Right Front Bottom	1	White Stripe	2476
Hose, 24'	Pump to Jack, Left Front Top	1	Brown Solid	2478
,				
	+			
	Options			
	Орионо			
	Revisions			


MY2019 EMBLEM 36U 36T (Shipped to Jayco through 5/10/18)



Notes:			

Item, Length	Description / Location	Qty	Color	Equalizer Part No.
Kit	(Items listed below)	1		
Pump	4-Function, Jacks	1		7948KS
Jacks	7,500 lbs, 15" Stroke Jacks	4		7636
Touch Pad	Located in dash left of driver	1		3103
AL Controller	Attached to bottom of structure	1		3197U
Harness	Connects Controller & Touch Pad	1		6127U
Harness	Connects Controller & Pump	1		6799U
Hose Kit	Complete Set of Hoses	1		70091
Hose, 8'	LR Jack Bottom to RR Jack Bottom	1	Orange/Yellow Stripe	2463
Hose, 10'	Pump to Jack, Left Rear Top	1	Orange Solid	2465
Hose, 10'	Pump to Jack, Left Rear Bottom	1	Orange Stripe	2465
Hose, 10'	Pump to Jack, Right Rear Top	1	Yellow Solid	2465
Hose, 12'	LF Jack Bottom to RF Jack Bottom	1	Brown/White Stripe	2467
Hose, 32'	Pump to Jack, Left Front Top	1	Brown Solid	2482
Hose, 32'	Pump to Jack, Left Front Bottom	1	Brown Stripe	2482
Hose, 34'	Pump to Jack, Right Front Top	1	White Solid	2484
	Options			
	Options			
	Revisions			
	Hevisions			

MY2019 EMBLEM 36U 36T (Shipped to Jayco after 5/10/18)

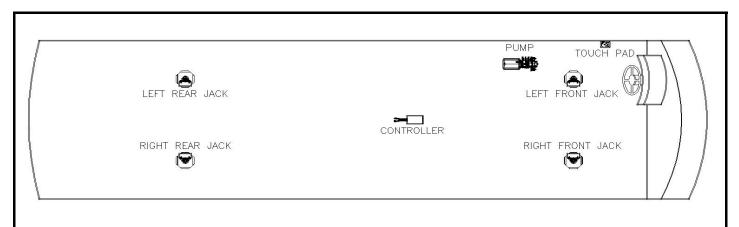


N	Α.	łΔe	

After May 10th, 2018 the controls were changed to Smart Level

Item, Length	Description / Location	Qty	Color	Equalizer Part No.
Kit	(Items listed below)	1		
Pump	4-Function, Jacks	1		7948KS
Jacks	7,500 lbs, 15" Stroke Jacks	4		7636
Control Panel	Located in dash left of driver	1		3197SBT
Harness	Connects Control Panel & Pump	1		6147
Hose Kit	Complete Set of Hoses	1		70091
Hose, 8'	LR Jack Bottom to RR Jack Bottom	1	Orange/Yellow Stripe	2463
Hose, 10'	Pump to Jack, Left Rear Top	1	Orange Solid	2465
Hose, 10'	Pump to Jack, Left Rear Bottom	1	Orange Stripe	2465
Hose, 10'	Pump to Jack, Right Rear Top	1	Yellow Solid	2465
Hose, 12'	LF Jack Bottom to RF Jack Bottom	1	Brown/White Stripe	2467
Hose, 32'	Pump to Jack, Left Front Top	1	Brown Solid	2482
Hose, 32'	Pump to Jack, Left Front Bottom	1	Brown Stripe	2482
Hose, 34'	Pump to Jack, Right Front Top	1	White Solid	2484
	Options			
	Revisions			

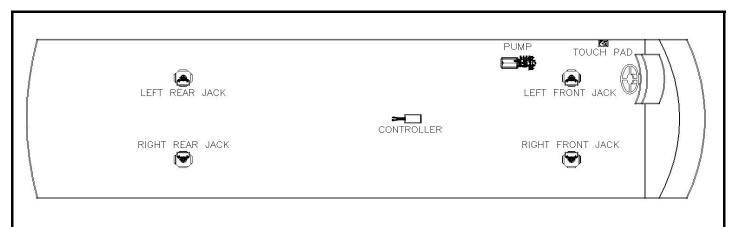
ENTEGRA MY 2019 REATTA



Notes:	

Item, Length	Description / Location	Qty	Color	Equalizer Part No.
Kit	(Items listed below)	1		8769 & 8770A
Pump	4-Function, Jacks	1		7953KS
Jack	12,000 lbs, 16" Stroke	4		7214
Touch Pad	Located to the left of the drivers seat	1		3103
AL Controller	Attached to bottom of structure	1		2745U
Harness	Connects Pump to Controller	1		6799U
Harness	Connects Controller to Touch Pad	1		6800U
Hose Kit	Complete Set of Hoses	1		7547
Hose, 3'	Pump to Jack, Left Front Top	1	Brown Solid	2458
Hose, 4'	Pump to Jack, Left Front Bottom	1	Brown Stripe	2459
Hose, 8'	Pump to Jack, Right Front Top	1	White Solid	2463
Hose, 10'	Pump to Jack, Right Front Bottom	1	White Stripe	2465
Hose, 10'	LR Jack Bottom to RR Jack Bottom	1	Org. Stripe/Yel Stripe	2465
Hose, 34'	Pump to Jack, Right Rear Top	1	Yellow Solid	2484
Hose, 36'	Pump to Jack, Right Rear Bottom	1	Yellow Stripe	2486
Hose, 36'	Pump to Jack, Left Rear Top	1	Orange Solid	2486
	Options			
	Revisions		•	

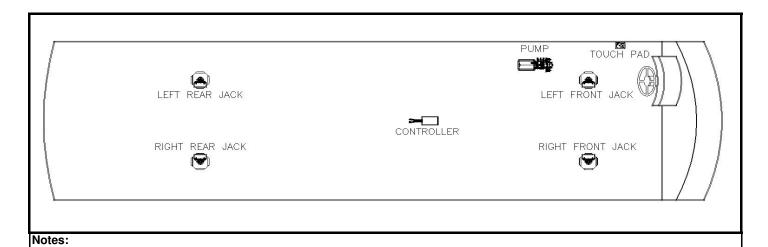
ENTEGRA MY 2019 INSIGNIA



Notes:	

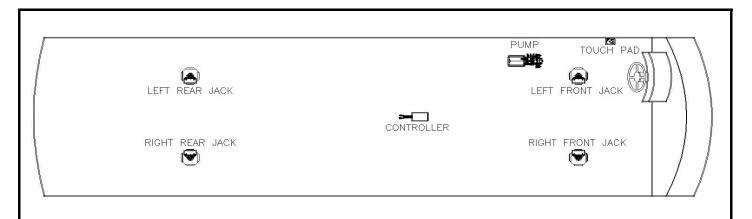
Item, Length	Description / Location	Qty	Color	Equalizer Part No.
Kit	(Items listed below)	1		8769 & 8770A
Pump	4-Function, Jacks	1		7953KS
Jack	12,000 lbs, 16" Stroke	4		7214
Touch Pad	Located to the left of the drivers seat	1		3103
AL Controller	Attached to bottom of structure	1		2745U
Harness	Connects Pump to Controller	1		6799U
Harness	Connects Controller to Touch Pad	1		6800U
Hose Kit	Complete Set of Hoses	1		7547
Hose, 3'	Pump to Jack, Left Front Top	1	Brown Solid	2458
Hose, 4'	Pump to Jack, Left Front Bottom	1	Brown Stripe	2459
Hose, 8'	Pump to Jack, Right Front Top	1	White Solid	2463
Hose, 10'	Pump to Jack, Right Front Bottom	1	White Stripe	2465
Hose, 10'	LR Jack Bottom to RR Jack Bottom	1	Org. Stripe/Yel Stripe	2465
Hose, 34'	Pump to Jack, Right Rear Top	1	Yellow Solid	2484
Hose, 36'	Pump to Jack, Right Rear Bottom	1	Yellow Stripe	2486
Hose, 36'	Pump to Jack, Left Rear Top	1	Orange Solid	2486
	Options			
	Revisions		•	

ENTEGRA MY 2019 INSIGNIA-TAG AXLE



Item, Length	Description / Location	Qty	Color	Equalizer Part
Kit	(Items listed below)	1	00.01	8769 & 8770
Pump	4-Function, Jacks	1		7545
Jack	12,000 lbs, 16" Stroke/Front	2		7214
Jack	17,500 lbs, 18" Stroke/Rear	2		7134
Touch Pad	Located to the left of the drivers seat	1		3103
AL Controller	Attached to bottom of structure	1		2745U
Harness	Connects Pump to Controller	1		6799U
Harness	Connects Controller to Touch Pad	1		6800U
Hose Kit	Complete Set of Hoses	1		7547
Hose, 3'	Pump to Jack, Left Front Top	1	Brown Solid	2458
Hose, 4'	Pump to Jack, Left Front Bottom	1	Brown Stripe	2459
Hose, 8'	Pump to Jack, Right Front Top	1	White Solid	2463
Hose, 10'	Pump to Jack, Right Front Bottom	1	White Stripe	2465
Hose, 10'	LR Jack Bottom to RR Jack Bottom	1	Org. Stripe/Yel Stripe	2465
Hose, 34'	Pump to Jack, Right Rear Top	1	Yellow Solid	2484
Hose, 36'	Pump to Jack, Right Rear Bottom	1	Yellow Stripe	2486
Hose, 36'	Pump to Jack, Left Rear Top	1	Orange Solid	2486
	Options			

ENTEGRA MY 2019 ASPIRE

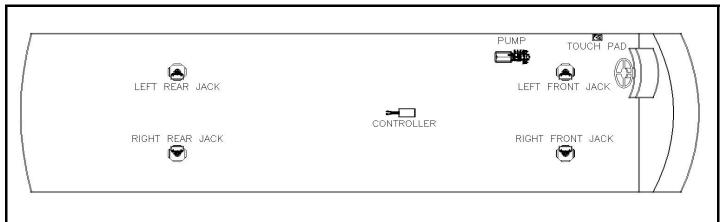


N	Otos	

Beginning in June of 2017 pump changed from 7953 to 7953KS

Item, Length	Description / Location	Qty	Color	Equalizer Part No.
Kit	(Items listed below)	1		8769 & 8770A
Pump	4-Function, Jacks	1		7953KS
Jack	12,000 lbs, 16" Stroke	4		7214
Touch Pad	Located to the left of the drivers seat	1		3103
AL Controller	Attached to bottom of structure	1		2745U
Harness	Connects Pump to Controller	1		6799U
Harness	Connects Controller to Touch Pad	1		6800U
Hose Kit	Complete Set of Hoses	1		7547
Hose, 3'	Pump to Jack, Left Front Top	1	Brown Solid	2458
Hose, 4'	Pump to Jack, Left Front Bottom	1	Brown Stripe	2459
Hose, 8'	Pump to Jack, Right Front Top	1	White Solid	2463
Hose, 10'	Pump to Jack, Right Front Bottom	1	White Stripe	2465
Hose, 10'	LR Jack Bottom to RR Jack Bottom	1	Org. Stripe/Yel Stripe	2465
Hose, 34'	Pump to Jack, Right Rear Top	1	Yellow Solid	2484
Hose, 36'	Pump to Jack, Right Rear Bottom	1	Yellow Stripe	2486
Hose, 36'	Pump to Jack, Left Rear Top	1	Orange Solid	2486
	Options			
	Revisions			
			<u> </u>	


ENTEGRA MY 2019 ASPIRE-TAG AXLE



Notes:	

Item, Length	Description / Location	Qty	Color	Equalizer Part No
Kit	(Items listed below)	1		8769 & 8770B
Pump	4-Function, Jacks	1		7545
Jack	12,000 lbs, 16" Stroke/Front	2		7214
Jack	17,500 lbs, 18" Stroke/Rear	2		7134
Touch Pad	Located to the left of the drivers seat	1		3103
AL Controller	Attached to bottom of structure	1		2745U
Harness	Connects Pump to Controller	1		6799U
Harness	Connects Controller to Touch Pad	1		6800U
Hose Kit	Complete Set of Hoses	1		7547
Hose, 3'	Pump to Jack, Left Front Top	1	Brown Solid	2458
Hose, 4'	Pump to Jack, Left Front Bottom	1	Brown Stripe	2459
Hose, 8'	Pump to Jack, Right Front Top	1	White Solid	2463
Hose, 10'	Pump to Jack, Right Front Bottom	1	White Stripe	2465
Hose, 10'	LR Jack Bottom to RR Jack Bottom	1	Org. Stripe/Yel Stripe	2465
Hose, 34'	Pump to Jack, Right Rear Top	1	Yellow Solid	2484
Hose, 36'	Pump to Jack, Right Rear Bottom	1	Yellow Stripe	2486
Hose, 36'	Pump to Jack, Left Rear Top	1	Orange Solid	2486
	Options			
	Revisions			

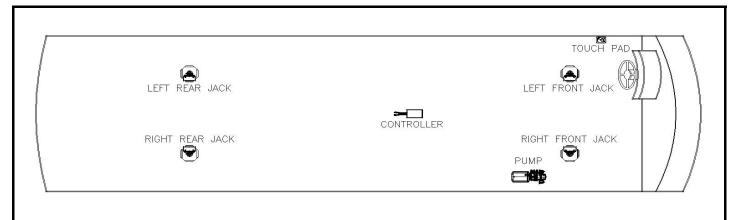
ENTEGRA MY 2019 ANTHEM



Notes:	

Item, Length	Description / Location	Qty	Color	Equalizer Part No.
Kit	(Items listed below)	1		8769 & 8770C
Pump	4-Function, Jacks	1		7545
Jack	17,500 lbs, 18" Stroke	4		7134
Touch Pad	Located to the left of the drivers seat	1		3103
AL Controller	Attached to bottom of structure	1		2745U
Harness	Connects Pump to Controller	1		6799U
Harness	Connects Controller to Touch Pad	1		6800U
Hose Kit	Complete Set of Hoses	1		7547
Hose, 3'	Pump to Jack, Left Front Top	1	Brown Solid	2458
Hose, 4'	Pump to Jack, Left Front Bottom	1	Brown Stripe	2459
Hose, 8'	Pump to Jack, Right Front Top	1	White Solid	2463
Hose, 10'	Pump to Jack, Right Front Bottom	1	White Stripe	2465
Hose, 10'	LR Jack Bottom to RR Jack Bottom	1	Org. Stripe/Yel Stripe	2465
Hose, 34'	Pump to Jack, Right Rear Top	1	Yellow Solid	2484
Hose, 36'	Pump to Jack, Right Rear Bottom	1	Yellow Stripe	2486
Hose, 36'	Pump to Jack, Left Rear Top	1	Orange Solid	2486
	Options			
	+			
	Revisions			
				

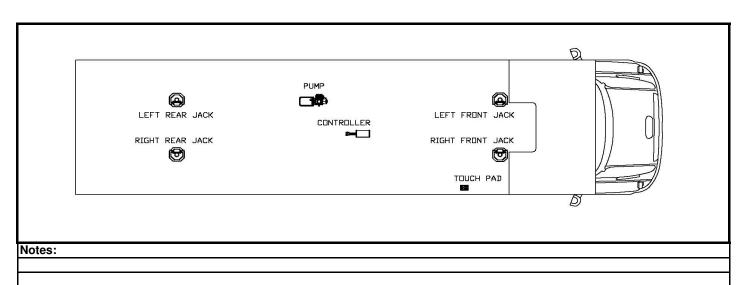
ENTEGRA MY 2019 CORNERSTONE



lotes:	

Item, Length	Description / Location	Qty	Color	Equalizer Part No
Kit	(Items listed below)	1		8769 & 8770C
Pump	4-Function, Jacks	1		7545
Jack	17,500 lbs, 18" Stroke	4		7134
Touch Pad	Located to the left of the drivers seat	1		3103
AL Controller	Attached to bottom of structure	1		2745U
Harness	Connects Pump to Controller	1		6799U
Harness	Connects Controller to Touch Pad	1		6800U
Hose Kit	Complete Set of Hoses	1		7547
Hose, 3'	Pump to Jack, Right Front Top	1	White Solid	2458
Hose, 4'	Pump to Jack, Right Front Bottom	1	White Stripe	2459
Hose, 8'	Pump to Jack, Left Front Top	1	Brown Solid	2463
Hose, 10'	Pump to Jack, Left Front Bottom	1	Brown Stripe	2465
Hose, 10'	LR Jack Bottom to RR Jack Bottom	1	Org. Stripe/Yel Stripe	2465
Hose, 34'	Pump to Jack, Right Rear Top	1	Yellow Solid	2484
Hose, 36'	Pump to Jack, Right Rear Bottom	1	Yellow Stripe	2486
Hose, 36'	Pump to Jack, Left Rear Top	1	Orange Solid	2486
	Options			
	Options			
				_
	Revisions			

ENTEGRA MY2020 ACCOLADE - 37K, 37HJ, 37RB, 37TS, 37L



Item, Length	Description / Location	Qty	Color	Equalizer Part No
Kit	(Items listed below)			•
Pump	4-Function, Jacks	1		7948KS
Jacks	12,000 lbs, 16" Stroke Jacks	4		7214
Touch Pad	Located near entry door	1		3103
AL Controller	Attached to bottom of structure	1		2745U
Harness	Connects Controller & Touch Pad	1		6975U
Harness	Connects Controller & Pump	1		6955U
Hose Kit	Complete Set of Hoses	1		7952
Hose, 8'	LF Jack Bottom to RF Jack Bottom	1	Brown/White Stripe	2463
Hose, 8'	LR Jack Bottom to RR Jack Bottom	1	Orange/Yellow Stripe	2463
Hose, 10'	Pump to Jack, Left Rear Top	1	Orange Solid	2465
Hose, 10'	Pump to Jack, Left Rear Bottom	1	Orange Stripe	2465
Hose, 12'	Pump to Jack, Right Rear Top	1	Yellow Solid	2467
Hose, 16'	Pump to Jack, Left Front Top	1	Brown Solid	2471
Hose, 18'	Pump to Jack, Left Front Bottom	1	Brown Stripe	2473
Hose, 18'	Pump to Jack, Right Front Top	1	White Solid	2473
	Options			
	Revisions			

Page 1 of 15 10/16/2019

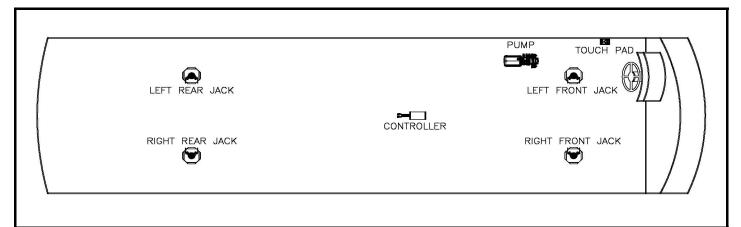
ENTEGRA MY2020 VISION - 26X



Kit	(Items listed below)	1		
Pump	4-Function, Jacks	1		7960KS
Jacks	7,500 lbs, 15" Stroke Jacks	4		7636
Control Panel	Located in dash left of driver	1		3197SBT
Harness	Connects Control Panel & Pump	1		6147
Hose Kit	Complete Set of Hoses	1		70109
Hose, 4'	Pump to Jack, Right Rear Top	1	Yellow Solid	2459
Hose, 4'	Pump to Jack, Right Rear Bottom	1	Yellow Stripe	2459
Hose, 8'	LR Jack Bottom to RR Jack Bottom	1	Orange/Yellow Stripe	2463
Hose, 8'	Pump to Jack, Left Rear Top	1	Orange Solid	2463
Hose, 12'	LF Jack Bottom to RF Jack Bottom	1	Brown/White Stripe	2467
Hose, 18'	Pump to Jack, Right Front Top	1	White Solid	2473
Hose, 18'	Pump to Jack, Right Front Bottom	1	White Stripe	2473
Hose, 22'	Pump to Jack, Left Front Top	1	Brown Solid	2476
	Options			
	Revisions			

Page 2 of 15 10/16/2019

ENTEGRA MY2020 VISION - 27A

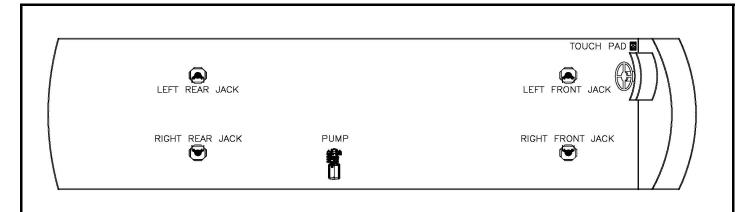


Notes:			

Item, Length	Description / Location	Qty	Color	Equalizer Part No
Kit	(Items listed below)	1		
Pump	4-Function, Jacks	1		7948KS
Jacks	7,500 lbs, 15" Stroke Jacks	4		7636
Control Panel	Located in dash left of driver	1		3197SBT
Harness	Connects Control Panel & Pump	1		6147
Hose Kit	Complete Set of Hoses	1		70239
Hose, 8'	Pump to Jack, Left Front Top	1	Brown Solid	2463
Hose, 8'	Pump to Jack, Left Front Bottom	1	Brown Stripe	2463
Hose, 8'	LR Jack Bottom to RR Jack Bottom	1	Orange/Yellow Stripe	2463
Hose, 12'	LF Jack Bottom to RF Jack Bottom	1	Brown/White Stripe	2467
Hose, 14'	Pump to Jack, Right Front Top	1	White Solid	2469
Hose, 16'	Pump to Jack, Left Rear Top	1	Orange Solid	2471
Hose, 18'	Pump to Jack, Left Rear Bottom	1	Orange Stripe	2473
Hose, 20'	Pump to Jack, Right Rear Top	1	Yellow Solid	2475
	Options			
	Revisions			
	Hevisions			
_		_		

Page 3 of 15 10/16/2019

ENTEGRA MY2020 VISION - 29S




N	0	ŀ۸	•	
		re		

After May 10th, 2018 the controls were changed to Smart Level

Item, Length	Description / Location	Qty	Color	Equalizer Part No.
Kit	(Items listed below)	1		
Pump	4-Function, Jacks	1		7960KS
Jacks	7,500 lbs, 15" Stroke Jacks	4		7636
Control Panel	Located in dash left of driver	1		3197SBT
Harness	Connects Control Panel & Pump	1		6147
Hose Kit	Complete Set of Hoses	1		70111
Hose, 8'	LR Jack Bottom to RR Jack Bottom	1	Orange/Yellow Stripe	2463
Hose, 10'	Pump to Jack, Right Rear Top	1	Yellow Solid	2465
Hose, 10'	Pump to Jack, Right Rear Bottom	1	Yellow Stripe	2465
Hose, 12'	LF Jack Bottom to RF Jack Bottom	1	Brown/White Stripe	2467
Hose, 12'	Pump to Jack, Right Front Top	1	White Solid	2467
Hose, 14'	Pump to Jack, Right Front Bottom	1	White Stripe	2469
Hose, 14'	Pump to Jack, Left Rear Top	1	Orange Solid	2469
Hose, 16'	Pump to Jack, Left Front Top	1	Brown Solid	2471
	Options			
	Produtono			
	Revisions			

Page 4 of 15 10/16/2019

ENTEGRA MY2020 VISION - 29F, 31V




Notes:

Item, Length **Description / Location** Qty Color **Equalizer Part No.** Kit (Items listed below) 1 7960KS Pump 4-Function, Jacks 1 7,500 lbs, 15" Stroke Jacks Jacks 4 7636 Control Panel Located in dash left of driver 3197SBT 1 Connects Control Panel & Pump 1 6147 Harness Hose Kit Complete Set of Hoses 1 70110 Pump to Jack, Right Rear Top Yellow Solid 2459 Hose, 4' 1 Hose, 4' Pump to Jack, Right Rear Bottom Yellow Stripe 2459 1 Hose, 8' LR Jack Bottom to RR Jack Bottom 1 Orange/Yellow Stripe 2463 Pump to Jack, Left Rear Top Hose, 8' 1 Orange Solid 2463 LF Jack Bottom to RF Jack Bottom Hose, 12' Brown/White Stripe 2467 1 Hose, 22' Pump to Jack, Right Front Top 1 White Solid 2476 Hose, 22' Pump to Jack, Right Front Bottom 1 White Stripe 2476 Hose, 24' Pump to Jack, Left Front Top 1 Brown Solid 2478 **Options**

Revisions

Page 5 of 15 10/16/2019

ENTEGRA MY2020 VISION XL - 34G, 33B




Notes:

Item, Length	Description / Location	Qty	Color	Equalizer Part No.
Kit	(Items listed below)	1		
Pump	4-Function, Jacks	1		7948KS
Jacks	7,500 lbs, 15" Stroke Jacks	4		7636
Control Panel	Located in dash left of driver	1		3197SBT
Harness	Connects Control Panel & Pump	1		6147
Hose Kit	Complete Set of Hoses	1		70112
Hose, 8'	LR Jack Bottom to RR Jack Bottom	1	Orange/Yellow Stripe	2463
Hose, 10'	Pump to Jack, Left Rear Top	1	Orange Solid	2465
Hose, 10'	Pump to Jack, Left Rear Bottom	1	Orange Stripe	2465
Hose, 12'	Pump to Jack, Right Rear Top	1	Yellow Solid	2467
Hose, 12'	LF Jack Bottom to RF Jack Bottom	1	Brown/White Stripe	2467
Hose, 30'	Pump to Jack, Left Front Top	1	Brown Solid	2527
Hose, 30'	Pump to Jack, Left Front Bottom	1	Brown Stripe	2527
Hose, 34'	Pump to Jack, Right Front Top	1	White Solid	2482
	Options			
	· I			
	Revisions			

Page 6 of 15 10/16/2019

ENTEGRA MY2020 VISION XL - 36A




Notes:		

tem, Length	Description / Location	Qty	Color	Equalizer Part N
Kit	(Items listed below)	1		
Pump	4-Function, Jacks	1		7948KS
Jacks	7,500 lbs, 15" Stroke Jacks	4		7636
Control Panel	Located in dash left of driver	1		3197SBT
Harness	Connects Control Panel & Pump	1		6147
Hose Kit	Complete Set of Hoses	1		70091
Hose, 8'	LR Jack Bottom to RR Jack Bottom	1	Orange/Yellow Stripe	2463
Hose, 10'	Pump to Jack, Left Rear Top	1	Orange Solid	2465
Hose, 10'	Pump to Jack, Left Rear Bottom	1	Orange Stripe	2465
Hose, 10'	Pump to Jack, Right Rear Top	1	Yellow Solid	2465
Hose, 12'	LF Jack Bottom to RF Jack Bottom	1	Brown/White Stripe	2467
Hose, 32'	Pump to Jack, Left Front Top	1	Brown Solid	2482
Hose, 32'	Pump to Jack, Left Front Bottom	1	Brown Stripe	2482
Hose, 36'	Pump to Jack, Right Front Top	1	White Solid	2486
	Options			
	Pavisions			
	Revisions			

Page 7 of 15 10/16/2019

ENTEGRA MY2020 EMBLEM - 36H, 36U, 36T

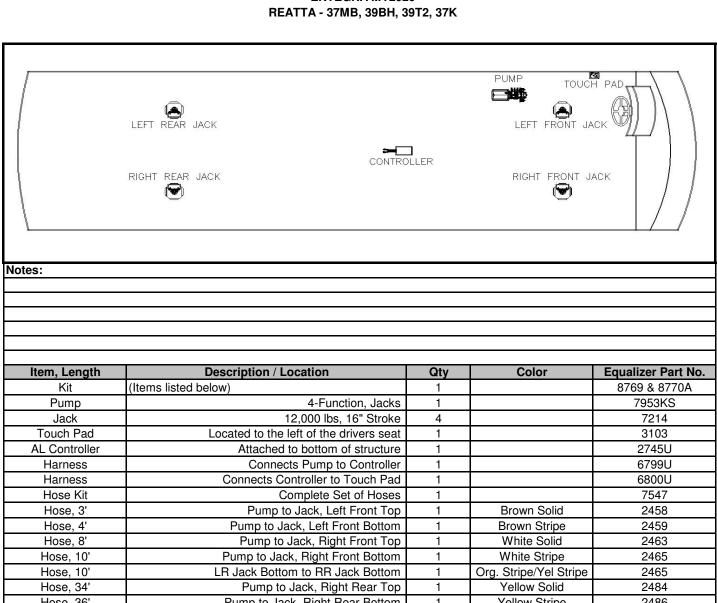


Notes:

tem, Length	Description / Location	Qty	Color	Equalizer Part No
Kit	(Items listed below)	1		,
Pump	4-Function, Jacks	1		7948KS
Jacks	7,500 lbs, 15" Stroke Jacks	4		7636
Control Panel	Located in dash left of driver	1		3197SBT
Harness	Connects Control Panel & Pump	1		6147
Hose Kit	Complete Set of Hoses	1		70091
Hose, 8'	LR Jack Bottom to RR Jack Bottom	1	Orange/Yellow Stripe	2463
Hose, 10'	Pump to Jack, Left Rear Top	1	Orange Solid	2465
Hose, 10'	Pump to Jack, Left Rear Bottom	1	Orange Stripe	2465
Hose, 10'	Pump to Jack, Right Rear Top	1	Yellow Solid	2465
Hose, 12'	LF Jack Bottom to RF Jack Bottom	1	Brown/White Stripe	2467
Hose, 32'	Pump to Jack, Left Front Top	1	Brown Solid	2482
Hose, 32'	Pump to Jack, Left Front Bottom	1	Brown Stripe	2482
Hose, 36'	Pump to Jack, Right Front Top	1	White Solid	2486
	Options			
·				
	Revisions			

Page 8 of 15 10/16/2019

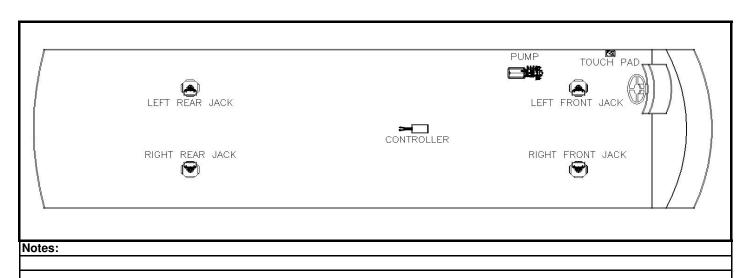
ENTEGRA MY2020



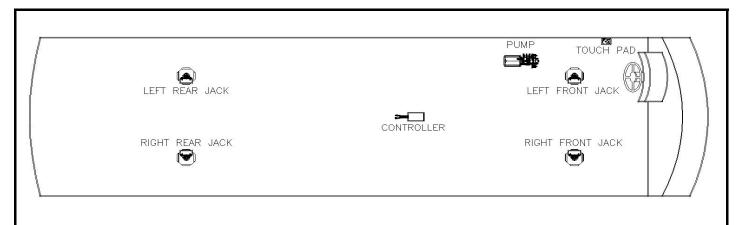
Touch Pad	Located to the left of the drivers seat	1		3103
AL Controller	Attached to bottom of structure	1		2745U
Harness	Connects Pump to Controller	1		6799U
Harness	Connects Controller to Touch Pad	1		6800U
Hose Kit	Complete Set of Hoses	1		7547
Hose, 3'	Pump to Jack, Left Front Top	1	Brown Solid	2458
Hose, 4'	Pump to Jack, Left Front Bottom	1	Brown Stripe	2459
Hose, 8'	Pump to Jack, Right Front Top	1	White Solid	2463
Hose, 10'	Pump to Jack, Right Front Bottom	1	White Stripe	2465
Hose, 10'	LR Jack Bottom to RR Jack Bottom	1	Org. Stripe/Yel Stripe	2465
Hose, 34'	Pump to Jack, Right Rear Top	1	Yellow Solid	2484
Hose, 36'	Pump to Jack, Right Rear Bottom	1	Yellow Stripe	2486
Hose, 36'	Pump to Jack, Left Rear Top	1	Orange Solid	2486
	Options			
	Revisions			
	- Itevisions			

Page 9 of 15 10/16/2019

ENTEGRA MY2020 REATTA XL - 42Q2, 39BH, 39T2, 37K



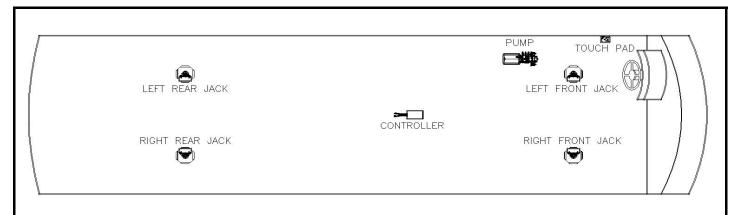
tem, Length	Description / Location	Qty	Color	Equalizer Part No
Kit	(Items listed below)	1		8769 & 8770A
Pump	4-Function, Jacks	1		7953KS
Jack	12,000 lbs, 16" Stroke	4		7214
Touch Pad	Located to the left of the drivers seat	1		3103
AL Controller	Attached to bottom of structure	1		2745U
Harness	Connects Pump to Controller	1		6799U
Harness	Connects Controller to Touch Pad	1		6800U
Hose Kit	Complete Set of Hoses	1		7547
Hose, 3'	Pump to Jack, Left Front Top	1	Brown Solid	2458
Hose, 4'	Pump to Jack, Left Front Bottom	1	Brown Stripe	2459
Hose, 8'	Pump to Jack, Right Front Top	1	White Solid	2463
Hose, 10'	Pump to Jack, Right Front Bottom	1	White Stripe	2465
Hose, 10'	LR Jack Bottom to RR Jack Bottom	1	Org. Stripe/Yel Stripe	2465
Hose, 34'	Pump to Jack, Right Rear Top	1	Yellow Solid	2484
Hose, 36'	Pump to Jack, Right Rear Bottom	1	Yellow Stripe	2486
Hose, 36'	Pump to Jack, Left Rear Top	1	Orange Solid	2486
	Options			
	+			
	Revisions			



Notes:		

Item, Length	Description / Location	Qty	Color	Equalizer Part No
Kit	(Items listed below)	1		8769 & 8770A
Pump	4-Function, Jacks	1		7953KS
Jack	12,000 lbs, 16" Stroke	4		7214
Touch Pad	Located to the left of the drivers seat	1		3103
AL Controller	Attached to bottom of structure	1		2745U
Harness	Connects Pump to Controller	1		6799U
Harness	Connects Controller to Touch Pad	1		6800U
Hose Kit	Complete Set of Hoses	1		7547
Hose, 3'	Pump to Jack, Left Front Top	1	Brown Solid	2458
Hose, 4'	Pump to Jack, Left Front Bottom	1	Brown Stripe	2459
Hose, 8'	Pump to Jack, Right Front Top	1	White Solid	2463
Hose, 10'	Pump to Jack, Right Front Bottom	1	White Stripe	2465
Hose, 10'	LR Jack Bottom to RR Jack Bottom	1	Org. Stripe/Yel Stripe	2465
Hose, 34'	Pump to Jack, Right Rear Top	1	Yellow Solid	2484
Hose, 36'	Pump to Jack, Right Rear Bottom	1	Yellow Stripe	2486
Hose, 36'	Pump to Jack, Left Rear Top	1	Orange Solid	2486
	Options			
	- Spitche			
	Revisions			

ENTEGRA MY2020 ASPIRE - 38M, 40P After 10-1-19

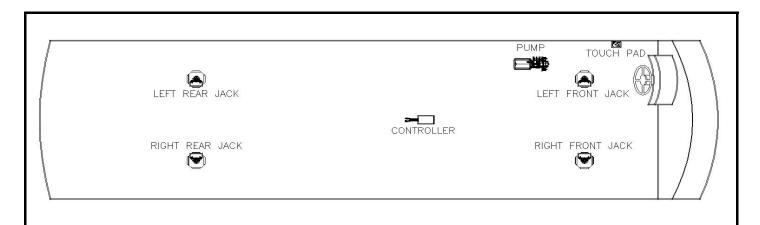


Notes:

Beginning with VIN 88227, rear jacks changed to 17.5K and pump changed.

Item, Length	Description / Location	Qty	Color	Equalizer Part No.
Kit	(Items listed below)	1		8769 & 8770A
Pump	4-Function, Jacks	1		7545KS
Jack	12,000 lbs, 16" Stroke/Front	2		7214
Jack	17,500 lbs, 18" Stroke/Rear	2		7134
Touch Pad	Located to the left of the drivers seat	1		3103
AL Controller	Attached to bottom of structure	1		2745U
Harness	Connects Pump to Controller	1		6799U
Harness	Connects Controller to Touch Pad	1		6800U
Hose Kit	Complete Set of Hoses	1		7547
Hose, 3'	Pump to Jack, Left Front Top	1	Brown Solid	2458
Hose, 4'	Pump to Jack, Left Front Bottom	1	Brown Stripe	2459
Hose, 8'	Pump to Jack, Right Front Top	1	White Solid	2463
Hose, 10'	Pump to Jack, Right Front Bottom	1	White Stripe	2465
Hose, 10'	LR Jack Bottom to RR Jack Bottom	1	Org. Stripe/Yel Stripe	2465
Hose, 34'	Pump to Jack, Right Rear Top	1	Yellow Solid	2484
Hose, 36'	Pump to Jack, Right Rear Bottom	1	Yellow Stripe	2486
Hose, 36'	Pump to Jack, Left Rear Top	1	Orange Solid	2486
	Options			
	Revisions			
				

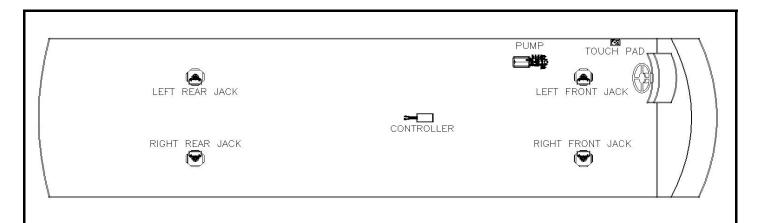
ENTEGRA MY2020 ASPIRE - 44B, 44F, 42DEQ, 44R, 44W



notes										
In Se	ptember	2019	the	pump	chang	ged	from	7545	to	7545KS

Item, Length	Description / Location	Qty	Color	Equalizer Part No.
Kit	(Items listed below)	1		8769 & 8770B
Pump	4-Function, Jacks	1		7545KS
Jack	12,000 lbs, 16" Stroke/Front	2		7214
Jack	17,500 lbs, 18" Stroke/Rear	2		7134
Touch Pad	Located to the left of the drivers seat	1		3103
AL Controller	Attached to bottom of structure	1		2745U
Harness	Connects Pump to Controller	1		6799U
Harness	Connects Controller to Touch Pad	1		6800U
Hose Kit	Complete Set of Hoses	1		7547
Hose, 3'	Pump to Jack, Left Front Top	1	Brown Solid	2458
Hose, 4'	Pump to Jack, Left Front Bottom	1	Brown Stripe	2459
Hose, 8'	Pump to Jack, Right Front Top	1	White Solid	2463
Hose, 10'	Pump to Jack, Right Front Bottom	1	White Stripe	2465
Hose, 10'	LR Jack Bottom to RR Jack Bottom	1	Org. Stripe/Yel Stripe	2465
Hose, 34'	Pump to Jack, Right Rear Top	1	Yellow Solid	2484
Hose, 36'	Pump to Jack, Right Rear Bottom	1	Yellow Stripe	2486
Hose, 36'	Pump to Jack, Left Rear Top	1	Orange Solid	2486
	Options			
	Revisions			

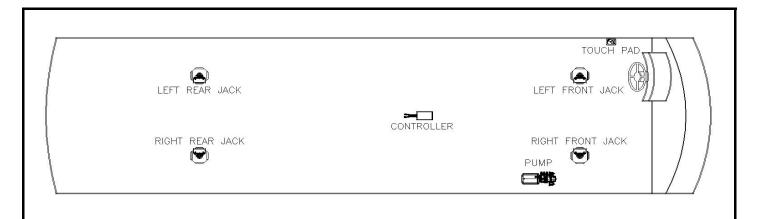
ENTEGRA MY2020 ANTHEM - 44A, 44B, 44F, 42DEQ, 44W



notes:		
In September 2019	the pump changed	I from 7545 to 7545KS

Item, Length	Description / Location	Qty	Color	Equalizer Part No.
Kit	(Items listed below)	1		8769 & 8770C
Pump	4-Function, Jacks	1		7545KS
Jack	17,500 lbs, 18" Stroke	4		7134
Touch Pad	Located to the left of the drivers seat	1		3103
AL Controller	Attached to bottom of structure	1		2745U
Harness	Connects Pump to Controller	1		6799U
Harness	Connects Controller to Touch Pad	1		6800U
Hose Kit	Complete Set of Hoses	1		7547
Hose, 3'	Pump to Jack, Left Front Top	1	Brown Solid	2458
Hose, 4'	Pump to Jack, Left Front Bottom	1	Brown Stripe	2459
Hose, 8'	Pump to Jack, Right Front Top	1	White Solid	2463
Hose, 10'	Pump to Jack, Right Front Bottom	1	White Stripe	2465
Hose, 10'	LR Jack Bottom to RR Jack Bottom	1	Org. Stripe/Yel Stripe	2465
Hose, 34'	Pump to Jack, Right Rear Top	1	Yellow Solid	2484
Hose, 36'	Pump to Jack, Right Rear Bottom	1	Yellow Stripe	2486
Hose, 36'	Pump to Jack, Left Rear Top	1	Orange Solid	2486
	Options			
	Revisions			
				

ENTEGRA MY2020 CORNERSTONE - 45A, 45B, 45F, 45W, 45X, 45Y

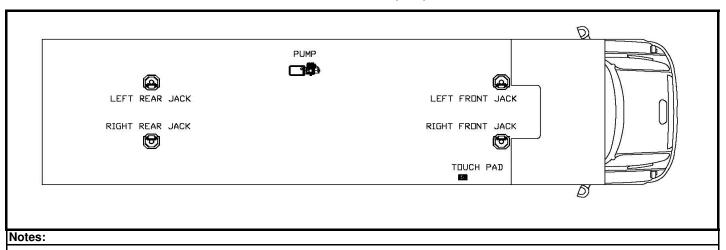


N	ote	s:			
	$\overline{}$		 		

In September 2019 the pump changed from 7545 to 7545KS							

Item, Length	Description / Location	Qty	Color	Equalizer Part No.
Kit	(Items listed below)	1		8769 & 8770C
Pump	4-Function, Jacks	1		7545KS
Jack	17,500 lbs, 18" Stroke	4		7134
Touch Pad	Located to the left of the drivers seat	1		3103
AL Controller	Attached to bottom of structure	1		2745U
Harness	Connects Pump to Controller	1		6799U
Harness	Connects Controller to Touch Pad	1		6800U
Hose Kit	Complete Set of Hoses	1		7547
Hose, 3'	Pump to Jack, Right Front Top	1	White Solid	2458
Hose, 4'	Pump to Jack, Right Front Bottom	1	White Stripe	2459
Hose, 8'	Pump to Jack, Left Front Top	1	Brown Solid	2463
Hose, 10'	Pump to Jack, Left Front Bottom	1	Brown Stripe	2465
Hose, 10'	LR Jack Bottom to RR Jack Bottom	1	Org. Stripe/Yel Stripe	2465
Hose, 34'	Pump to Jack, Right Rear Top	1	Yellow Solid	2484
Hose, 36'	Pump to Jack, Right Rear Bottom	1	Yellow Stripe	2486
Hose, 36'	Pump to Jack, Left Rear Top	1	Orange Solid	2486
	Options			
	Pavialana			
	Revisions			


ENTEGRA MY2021 ACCOLADE - 37K, 37HJ, 37RB, 37TS, 37L ACCOLADE XL - 37K, 37L, 37M



Item, Length	Description / Location	Qty	Color	Equalizer Part N
Kit	(Items listed below)	Qty	Coloi	Lyuanzer Fart i
Pump	4-Function, Jacks	1		7948KS
Jacks	12,000 lbs, 16" Stroke Jacks	4		7214
Control Panel	Located near entry door	. 1		3197SBT
Harness	Connects Control Panel & Pump	1		6133-30
Hose Kit	Complete Set of Hoses	1		7952
Hose, 8'	LF Jack Bottom to RF Jack Bottom	1	Brown/White Stripe	2463
Hose, 8'	LR Jack Bottom to RR Jack Bottom	1	Orange/Yellow Stripe	2463
Hose, 10'	Pump to Jack, Left Rear Top	1	Orange Solid	2465
Hose, 10'	Pump to Jack, Left Rear Bottom	1	Orange Stripe	2465
Hose, 12'	Pump to Jack, Right Rear Top	1	Yellow Solid	2467
Hose, 16'	Pump to Jack, Left Front Top	1	Brown Solid	2471
Hose, 18'	Pump to Jack, Left Front Bottom	1	Brown Stripe	2473
Hose, 18'	Pump to Jack, Right Front Top	1	White Solid	2473
	+			
	+			
	+			
	Options			
	Options			
	+			
	Revisions			

Page 1 of 13 10/26/2021

ENTEGRA MY2021 VISION - 26X



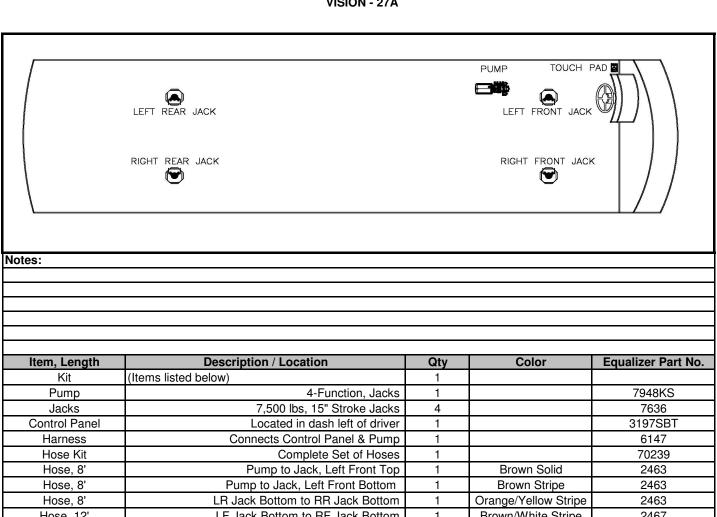
Notes:

		01		
Item, Length Kit	Description / Location	Qty	Color	Equalizer Part
Pump	(Items listed below)	<u> </u>		7960KS
Jacks	4-Function, Jacks	4		7960KS 7636
Control Panel	7,500 lbs, 15" Stroke Jacks Located in dash left of driver	1		3197SBT
Harness	Connects Control Panel & Pump	1		6147
Hose Kit	Complete Set of Hoses	1		70109
Hose, 4'	Pump to Jack, Right Rear Top	- 1	Yellow Solid	2459
Hose, 4'	Pump to Jack, Right Rear Bottom	1	Yellow Stripe	2459
Hose, 8'	LR Jack Bottom to RR Jack Bottom	1	Orange/Yellow Stripe	2463
Hose, 8'	Pump to Jack, Left Rear Top	1	Orange Solid	2463
Hose, 12'	LF Jack Bottom to RF Jack Bottom	1	Brown/White Stripe	2467
Hose, 18'	Pump to Jack, Right Front Top	1	White Solid	2473
Hose, 18'	Pump to Jack, Right Front Bottom	1	White Stripe	2473
Hose, 22'	Pump to Jack, Left Front Top	1	Brown Solid	2476

Revisions

Page 2 of 13 10/26/2021

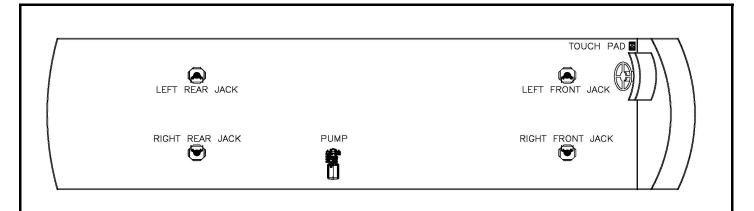
ENTEGRA MY2021 VISION - 27A



Jacks	7,500 lbs, 15 Stroke Jacks	4		7636
Control Panel	Located in dash left of driver	1		3197SBT
Harness	Connects Control Panel & Pump	1		6147
Hose Kit	Complete Set of Hoses	1		70239
Hose, 8'	Pump to Jack, Left Front Top	1	Brown Solid	2463
Hose, 8'	Pump to Jack, Left Front Bottom	1	Brown Stripe	2463
Hose, 8'	LR Jack Bottom to RR Jack Bottom	1	Orange/Yellow Stripe	2463
Hose, 12'	LF Jack Bottom to RF Jack Bottom	1	Brown/White Stripe	2467
Hose, 14'	Pump to Jack, Right Front Top	1	White Solid	2469
Hose, 16'	Pump to Jack, Left Rear Top	1	Orange Solid	2471
Hose, 18'	Pump to Jack, Left Rear Bottom	1	Orange Stripe	2473
Hose, 20'	Pump to Jack, Right Rear Top	1	Yellow Solid	2475
	Options			
	Revisions			
				-

Page 3 of 13 10/26/2021

ENTEGRA MY2021 VISION - 29S




N	0	ŀ۸	•	
		re		

After May 10th, 2018 the controls were changed to Smart Level

Item, Length	Description / Location	Qty	Color	Equalizer Part No.
Kit	(Items listed below)	1		
Pump	4-Function, Jacks	1		7960KS
Jacks	7,500 lbs, 15" Stroke Jacks	4		7636
Control Panel	Located in dash left of driver	1		3197SBT
Harness	Connects Control Panel & Pump	1		6147
Hose Kit	Complete Set of Hoses	1		70111
Hose, 8'	LR Jack Bottom to RR Jack Bottom	1	Orange/Yellow Stripe	2463
Hose, 10'	Pump to Jack, Right Rear Top	1	Yellow Solid	2465
Hose, 10'	Pump to Jack, Right Rear Bottom	1	Yellow Stripe	2465
Hose, 12'	LF Jack Bottom to RF Jack Bottom	1	Brown/White Stripe	2467
Hose, 12'	Pump to Jack, Right Front Top	1	White Solid	2467
Hose, 14'	Pump to Jack, Right Front Bottom	1	White Stripe	2469
Hose, 14'	Pump to Jack, Left Rear Top	1	Orange Solid	2469
Hose, 16'	Pump to Jack, Left Front Top	1	Brown Solid	2471
	Options			
	Revisions			
	Revisions			
	L			

Page 4 of 13 10/26/2021


ENTEGRA MY2021 VISION - 29F, 31V



		2:		
Item, Length	Description / Location	Qty	Color	Equalizer Part No.
Kit	(Items listed below)	1		
Pump	4-Function, Jacks	1		7960KS
Jacks	7,500 lbs, 15" Stroke Jacks	4		7636
Control Panel	Located in dash left of driver	1		3197SBT
Harness	Connects Control Panel & Pump	1		6147
Hose Kit	Complete Set of Hoses	1		70110
Hose, 4'	Pump to Jack, Right Rear Top	1	Yellow Solid	2459
Hose, 4'	Pump to Jack, Right Rear Bottom	1	Yellow Stripe	2459
Hose, 8'	LR Jack Bottom to RR Jack Bottom	1	Orange/Yellow Stripe	2463
Hose, 8'	Pump to Jack, Left Rear Top	1	Orange Solid	2463
Hose, 12'	LF Jack Bottom to RF Jack Bottom	1	Brown/White Stripe	2467
Hose, 22'	Pump to Jack, Right Front Top	1	White Solid	2476
Hose, 22'	Pump to Jack, Right Front Bottom	1	White Stripe	2476
Hose, 24'	Pump to Jack, Left Front Top	1	Brown Solid	2478
,				
	Options			
	·			
	Revisions			
-				
-				
		·		

Page 5 of 13 10/26/2021

ENTEGRA MY2021 VISION XL - 34G, 36B




Notes:

Item, Length	Description / Location	Qty	Color	Equalizer Part No.
Kit	(Items listed below)	1	00101	Equalizer Fart No.
Pump	4-Function, Jacks	<u>·</u>		7948KS
Jacks	7,500 lbs, 15" Stroke Jacks	4		7636
Control Panel	Located in dash left of driver	1		3197SBT
Harness	Connects Control Panel & Pump	1		6147
Hose Kit	Complete Set of Hoses	1		70112
Hose, 8'	LR Jack Bottom to RR Jack Bottom	1	Orange/Yellow Stripe	2463
Hose, 14'	Pump to Jack, Left Rear Top	1	Orange Solid	2469
Hose, 14'	Pump to Jack, Left Rear Bottom	1	Orange Stripe	2469
Hose, 16'	Pump to Jack, Right Rear Top	1	Yellow Solid	2471
Hose, 12'	LF Jack Bottom to RF Jack Bottom	1	Brown/White Stripe	2467
Hose, 34'	Pump to Jack, Left Front Top	1	Brown Solid	2484
Hose, 34'	Pump to Jack, Left Front Bottom	1	Brown Stripe	2484
Hose, 38'	Pump to Jack, Right Front Top	1	White Solid	2488
	Options			
	Revisions		<u> </u>	
	Ticvisions			

Page 6 of 13 10/26/2021

ENTEGRA MY2021 VISION XL - 36A




Notes:

Kit Pump Jacks Control Panel Harness Hose Kit	(Items listed below) 4-Function, Jacks 7,500 lbs, 15" Stroke Jacks Located in dash left of driver	1 1 4 1		7948KS
Jacks Control Panel Harness Hose Kit	7,500 lbs, 15" Stroke Jacks Located in dash left of driver	4		7948KS
Control Panel Harness Hose Kit	Located in dash left of driver			, 0 10110
Harness Hose Kit		4		7636
Hose Kit		ı		3197SBT
	Connects Control Panel & Pump	1		6147
llass Ol	Complete Set of Hoses	1		70091
Hose, 8'	LR Jack Bottom to RR Jack Bottom	1	Orange/Yellow Stripe	2463
Hose, 14'	Pump to Jack, Left Rear Top	1	Orange Solid	2469
Hose, 14'	Pump to Jack, Left Rear Bottom	1	Orange Stripe	2469
Hose, 14'	Pump to Jack, Right Rear Top	1	Yellow Solid	2469
Hose, 12'	LF Jack Bottom to RF Jack Bottom	1	Brown/White Stripe	2467
Hose, 36'	Pump to Jack, Left Front Top	1	Brown Solid	2486
Hose, 36'	Pump to Jack, Left Front Bottom	1	Brown Stripe	2486
Hose, 40'	Pump to Jack, Right Front Top	1	White Solid	2490
	Options			

Revisions

Page 7 of 13 10/26/2021

ENTEGRA MY2021 EMBLEM - 36H, 36U, 36B

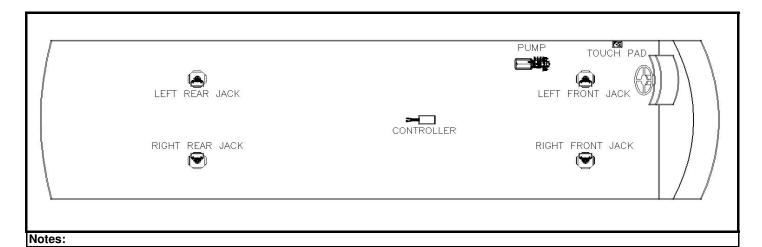


Notes:

Item, Length	Description / Location	Qty	Color	Equalizer Part N
Kit	(Items listed below)	1 dely	Coloi	Lyuanzer Fart N
Pump	4-Function, Jacks	:		7948KS
Jacks	7,500 lbs, 15" Stroke Jacks	4		7636
Control Panel	Located in dash left of driver	1		3197SBT
Harness	Connects Control Panel & Pump	1		6147
Hose Kit	Complete Set of Hoses	1		70091
Hose, 8'	LR Jack Bottom to RR Jack Bottom	1	Orange/Yellow Stripe	2463
Hose, 14'	Pump to Jack, Left Rear Top	1	Orange Solid	2469
Hose, 14'	Pump to Jack, Left Rear Bottom	1	Orange Stripe	2469
Hose, 14'	Pump to Jack, Right Rear Top	1	Yellow Solid	2469
Hose, 12'	LF Jack Bottom to RF Jack Bottom	1	Brown/White Stripe	2467
Hose, 36'	Pump to Jack, Left Front Top	1	Brown Solid	2486
Hose, 36'	Pump to Jack, Left Front Bottom	1	Brown Stripe	2486
Hose, 40'	Pump to Jack, Right Front Top	1	White Solid	2490
	Options			
	Revisions			
	Hevisions			

Page 8 of 13 10/26/2021

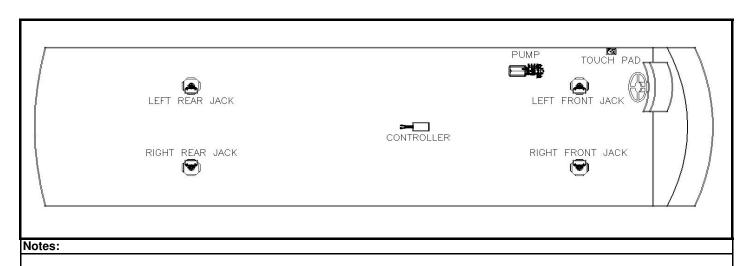
ENTEGRA MY2021 REATTA - 39H, 39T2, 37K



Item, Length	Description / Location	Qty	Color	Equalizer Part No
Kit	(Items listed below)	1		8769 & 8770A
Pump	4-Function, Jacks	1		7953KS
Jack	12,000 lbs, 16" Stroke	4		7214
Touch Pad	Located to the left of the drivers seat	1		3103
AL Controller	Attached to bottom of structure	1		2745U
Harness	Connects Pump to Controller	1		6799U
Harness	Connects Controller to Touch Pad	1		6800U
Hose Kit	Complete Set of Hoses	1		7547
Hose, 3'	Pump to Jack, Left Front Top	1	Brown Solid	2458
Hose, 4'	Pump to Jack, Left Front Bottom	1	Brown Stripe	2459
Hose, 8'	Pump to Jack, Right Front Top	1	White Solid	2463
Hose, 10'	Pump to Jack, Right Front Bottom	1	White Stripe	2465
Hose, 10'	LR Jack Bottom to RR Jack Bottom	1	Org. Stripe/Yel Stripe	2465
Hose, 34'	Pump to Jack, Right Rear Top	1	Yellow Solid	2484
Hose, 36'	Pump to Jack, Right Rear Bottom	1	Yellow Stripe	2486
Hose, 36'	Pump to Jack, Left Rear Top	1	Orange Solid	2486
	Options			
	+			
	Revisions			
	Revisions			

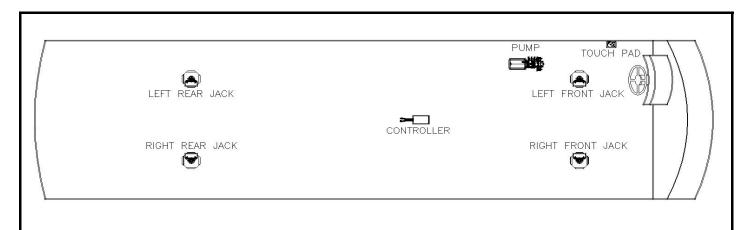
Page 9 of 13 10/26/2021

ENTEGRA MY2021 REATTA XL - 42Q2, 39BH, 39T2, 37K



Item, Length	Description / Location	Qty	Color	Equalizer Part No
Kit	(Items listed below)	1	33.0.	8769 & 8770A
Pump	4-Function, Jacks	1		7953KS
Jack	12,000 lbs, 16" Stroke	4		7214
Touch Pad	Located to the left of the drivers seat	1		3103
AL Controller	Attached to bottom of structure	1		2745U
Harness	Connects Pump to Controller	1		6799U
Harness	Connects Controller to Touch Pad	1		6800U
Hose Kit	Complete Set of Hoses	1		7547
Hose, 3'	Pump to Jack, Left Front Top	1	Brown Solid	2458
Hose, 4'	Pump to Jack, Left Front Bottom	1	Brown Stripe	2459
Hose, 8'	Pump to Jack, Right Front Top	1	White Solid	2463
Hose, 10'	Pump to Jack, Right Front Bottom	1	White Stripe	2465
Hose, 10'	LR Jack Bottom to RR Jack Bottom	1	Org. Stripe/Yel Stripe	2465
Hose, 34'	Pump to Jack, Right Rear Top	1	Yellow Solid	2484
Hose, 36'	Pump to Jack, Right Rear Bottom	1	Yellow Stripe	2486
Hose, 36'	Pump to Jack, Left Rear Top	1	Orange Solid	2486
	Options			
	+			
	+			
	Revisions			

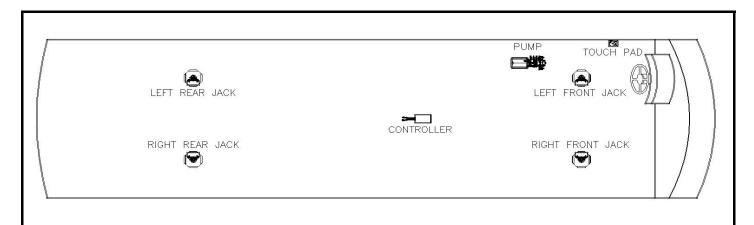
ENTEGRA MY2021 ASPIRE - 38M, 40P, 44B, 44F, 42DEQ, 44R, 44W, 44Z



Notes:	
In September 2019 the pump changed from 7545 to 75	545KS

Item, Length	Description / Location	Qty	Color	Equalizer Part No.
Kit	(Items listed below)	1		8769 & 8770B
Pump	4-Function, Jacks	1		7545KS
Jack	12,000 lbs, 16" Stroke/Front	2		7214
Jack	17,500 lbs, 18" Stroke/Rear	2		7134
Touch Pad	Located to the left of the drivers seat	1		3103
AL Controller	Attached to bottom of structure	1		2745U
Harness	Connects Pump to Controller	1		6799U
Harness	Connects Controller to Touch Pad	1		6800U
Hose Kit	Complete Set of Hoses	1		7547
Hose, 3'	Pump to Jack, Left Front Top	1	Brown Solid	2458
Hose, 4'	Pump to Jack, Left Front Bottom	1	Brown Stripe	2459
Hose, 8'	Pump to Jack, Right Front Top	1	White Solid	2463
Hose, 10'	Pump to Jack, Right Front Bottom	1	White Stripe	2465
Hose, 10'	LR Jack Bottom to RR Jack Bottom	1	Org. Stripe/Yel Stripe	2465
Hose, 34'	Pump to Jack, Right Rear Top	1	Yellow Solid	2484
Hose, 36'	Pump to Jack, Right Rear Bottom	1	Yellow Stripe	2486
Hose, 36'	Pump to Jack, Left Rear Top	1	Orange Solid	2486
	Options			
	Revisions			

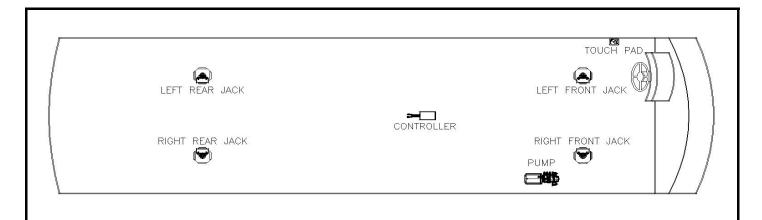
ENTEGRA MY2021 ANTHEM - 44B, 44F, 42DEQ, 44W, 44R, 44Z



Notes:		
In September 2019 t	ne pump changed from	7545 to 7545KS

Item, Length	Description / Location	Qty	Color	Equalizer Part No
Kit	(Items listed below)	1	00.01	8769 & 8770C
Pump	4-Function, Jacks	1		7545KS
Jack	17,500 lbs, 18" Stroke	4		7134
Touch Pad	Located to the left of the drivers seat	1		3103
AL Controller	Attached to bottom of structure	1		2745U
Harness	Connects Pump to Controller	1		6799U
Harness	Connects Controller to Touch Pad	1		6800U
Hose Kit	Complete Set of Hoses	1		7547
Hose, 3'	Pump to Jack, Left Front Top	1	Brown Solid	2458
Hose, 4'	Pump to Jack, Left Front Bottom	1	Brown Stripe	2459
Hose, 8'	Pump to Jack, Right Front Top	1	White Solid	2463
Hose, 10'	Pump to Jack, Right Front Bottom	1	White Stripe	2465
Hose, 10'	LR Jack Bottom to RR Jack Bottom	1	Org. Stripe/Yel Stripe	2465
Hose, 34'	Pump to Jack, Right Rear Top	1	Yellow Solid	2484
Hose, 36'	Pump to Jack, Right Rear Bottom	1	Yellow Stripe	2486
Hose, 36'	Pump to Jack, Left Rear Top	1	Orange Solid	2486
	Options			
	Revisions			
		<u></u>		
	1			

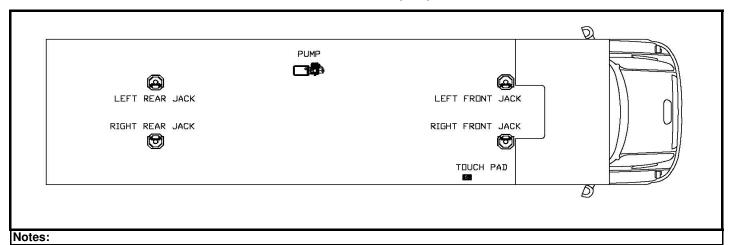
ENTEGRA MY2021 CORNERSTONE - 45B, 45F, 45W, 45X, 45Y, 45R, 45Z



Notes:	
In September 2019 the pump changed from 7545 to 75	545KS

Kit			Color	Equalizer Part No.
	(Items listed below)	1		8769 & 8770C
Pump	4-Function, Jacks	1		7545KS
Jack	17,500 lbs, 18" Stroke	4		7134
Touch Pad	Located to the left of the drivers seat	1		3103
AL Controller	Attached to bottom of structure	1		2745U
Harness	Connects Pump to Controller	1		6799U
Harness	Connects Controller to Touch Pad	1		6800U
Hose Kit	Complete Set of Hoses	1		7547
Hose, 3'	Pump to Jack, Right Front Top	1	White Solid	2458
Hose, 4'	Pump to Jack, Right Front Bottom	1	White Stripe	2459
Hose, 8'	Pump to Jack, Left Front Top	1	Brown Solid	2463
Hose, 10'	Pump to Jack, Left Front Bottom	1	Brown Stripe	2465
Hose, 10'	LR Jack Bottom to RR Jack Bottom	1	Org. Stripe/Yel Stripe	2465
Hose, 34'	Pump to Jack, Right Rear Top	1	Yellow Solid	2484
Hose, 36'	Pump to Jack, Right Rear Bottom	1	Yellow Stripe	2486
Hose, 36'	Pump to Jack, Left Rear Top	1	Orange Solid	2486
	Options			
	+			
	I Revisions			
	11041310113			


ENTEGRA MY2022 ACCOLADE - 37K, 37RB, 37TS, 37L, 37M ACCOLADE XL - 37K, 37L, 37M



Item, Length	Description / Location	Qty	Color	Equalizer Part
Kit	(Items listed below)			
Pump	4-Function, Jacks	1		7948KS
Jacks	12,000 lbs, 16" Stroke Jacks	4		7214
Control Panel	Located near entry door	1		3197SBT
Harness	Connects Control Panel & Pump	1		6133-30
Hose Kit	Complete Set of Hoses	1		7952
Hose, 8'	LF Jack Bottom to RF Jack Bottom	1	Brown/White Stripe	2463
Hose, 8'	LR Jack Bottom to RR Jack Bottom	1	Orange/Yellow Stripe	2463
Hose, 10'	Pump to Jack, Left Rear Top	1	Orange Solid	2465
Hose, 10'	Pump to Jack, Left Rear Bottom	1	Orange Stripe	2465
Hose, 12'	Pump to Jack, Right Rear Top	1	Yellow Solid	2467
Hose, 16'	Pump to Jack, Left Front Top	1	Brown Solid	2471
Hose, 18'	Pump to Jack, Left Front Bottom	1	Brown Stripe	2473
Hose, 18'	Pump to Jack, Right Front Top	1	White Solid	2473
	Options			
	+			
	+			
	Revisions			

Page 1 of 13 10/26/2021

ENTEGRA MY2022 VISION - 26X

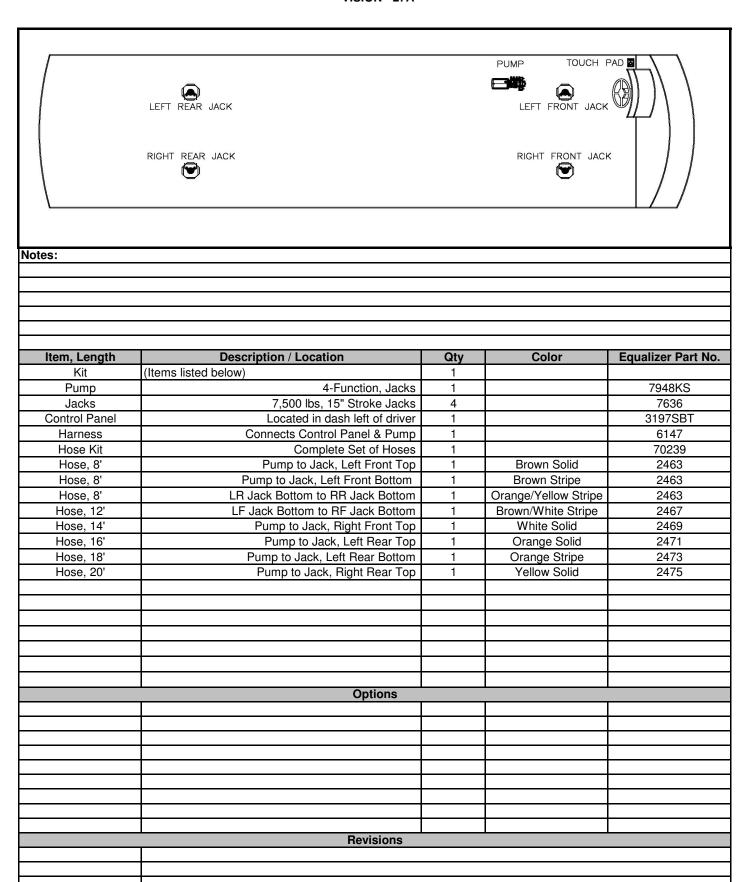


Notes:		

Item, Length	Description / Location	Qty	Color	Equalizer Part N
Kit	(Items listed below)	1		
Pump	4-Function, Jacks	1		7960KS
Jacks	7,500 lbs, 15" Stroke Jacks	4		7636
Control Panel	Located in dash left of driver	1		3197SBT
Harness	Connects Control Panel & Pump	1		6147
Hose Kit	Complete Set of Hoses	1		70109
Hose, 4'	Pump to Jack, Right Rear Top	1	Yellow Solid	2459
Hose, 4'	Pump to Jack, Right Rear Bottom	1	Yellow Stripe	2459
Hose, 8'	LR Jack Bottom to RR Jack Bottom	1	Orange/Yellow Stripe	2463
Hose, 8'	Pump to Jack, Left Rear Top	1	Orange Solid	2463
Hose, 12'	LF Jack Bottom to RF Jack Bottom	1	Brown/White Stripe	2467
Hose, 18'	Pump to Jack, Right Front Top	1	White Solid	2473
Hose, 18'	Pump to Jack, Right Front Bottom	1	White Stripe	2473
Hose, 22'	Pump to Jack, Left Front Top	1	Brown Solid	2476
	Options			
	+			
	+			
	Revisions			

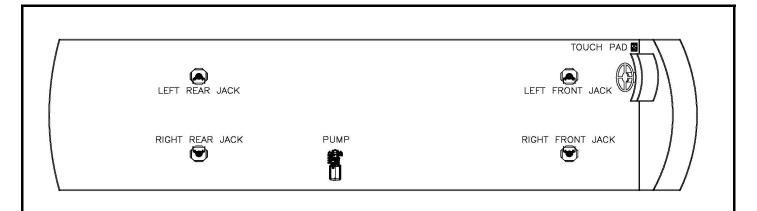
Page 2 of 13 10/26/2021

ENTEGRA MY2022 VISION - 27A



Page 3 of 13 10/26/2021

ENTEGRA MY2022 VISION - 29S




	N	otes	
--	---	------	--

After May 10th, 2018 the controls were changed to Smart Level

Kit (Items listed below) 1 7960KS Pump 4-Function, Jacks 1 7960KS Jacks 7,500 lbs, 15" Stroke Jacks 4 7636 Control Panel Located in dash left of driver 1 3197SB Harness Connects Control Panel & Pump 1 6147 Hose Kit Complete Set of Hoses 1 70111 Hose, 8' LR Jack Bottom to RR Jack Bottom 1 Orange/Yellow Stripe 2463 Hose, 10' Pump to Jack, Right Rear Top 1 Yellow Solid 2465 Hose, 10' Pump to Jack, Right Rear Bottom 1 Yellow Stripe 2465 Hose, 12' LF Jack Bottom to RF Jack Bottom 1 Brown/White Stripe 2467 Hose, 12' Pump to Jack, Right Front Top 1 White Solid 2467 Hose, 14' Pump to Jack, Right Front Bottom 1 White Stripe 2469 Hose, 16' Pump to Jack, Left Rear Top 1 Orange Solid 2471 Brown Solid 2471 2471 2471	
Jacks 7,500 lbs, 15" Stroke Jacks 4 7636 Control Panel Located in dash left of driver 1 3197SB Harness Connects Control Panel & Pump 1 6147 Hose Kit Complete Set of Hoses 1 70111 Hose, 8' LR Jack Bottom to RR Jack Bottom 1 Orange/Yellow Stripe 2463 Hose, 10' Pump to Jack, Right Rear Top 1 Yellow Solid 2465 Hose, 10' Pump to Jack, Right Rear Bottom 1 Yellow Stripe 2463 Hose, 12' LF Jack Bottom to RF Jack Bottom 1 Brown/White Stripe 2467 Hose, 12' Pump to Jack, Right Front Top 1 White Solid 2467 Hose, 14' Pump to Jack, Right Front Bottom 1 White Stripe 2469 Hose, 14' Pump to Jack, Left Rear Top 1 Orange Solid 2469 Hose, 16' Pump to Jack, Left Front Top 1 Brown Solid 2471	
Control Panel Located in dash left of driver Harness Connects Control Panel & Pump Hose Kit Complete Set of Hoses LR Jack Bottom to RR Jack Bottom Hose, 8' LR Jack Bottom to RR Jack Bottom Hose, 10' Pump to Jack, Right Rear Top Hose, 10' Pump to Jack, Right Rear Bottom Hose, 12' LF Jack Bottom to RF Jack Bottom Hose, 12' Pump to Jack, Right Front Top Hose, 14' Pump to Jack, Right Front Bottom Hose, 14' Pump to Jack, Left Rear Top Hose, 16' Pump to Jack, Left Front Top Hose, 16' Pump to Jack, Left Front Top Hose, 16' Rocated in dash left of driver 1 3197SB' 3197SB' 3197SB' 3197SB' Pump to Jack Bottom Dorange/Yellow Stripe Pump to Jack Policy Solid Pump to Jack Bottom Pump to Jack Bottom Hose, 16' Pump to Jack, Left Front Top Rocated in dash left of driver Pump to Jack Pump	
Harness Connects Control Panel & Pump 1 6147 Hose Kit Complete Set of Hoses 1 70111 Hose, 8' LR Jack Bottom to RR Jack Bottom 1 Orange/Yellow Stripe 2463 Hose, 10' Pump to Jack, Right Rear Top 1 Yellow Solid 2465 Hose, 10' Pump to Jack, Right Rear Bottom 1 Yellow Stripe 2465 Hose, 12' LF Jack Bottom to RF Jack Bottom 1 Brown/White Stripe 2467 Hose, 12' Pump to Jack, Right Front Top 1 White Solid 2467 Hose, 14' Pump to Jack, Right Front Bottom 1 White Stripe 2469 Hose, 14' Pump to Jack, Left Rear Top 1 Orange Solid 2469 Hose, 16' Pump to Jack, Left Front Top 1 Brown Solid 2471	
Hose Kit Complete Set of Hoses 1 70111 Hose, 8' LR Jack Bottom to RR Jack Bottom 1 Orange/Yellow Stripe 2463 Hose, 10' Pump to Jack, Right Rear Top 1 Yellow Solid 2465 Hose, 10' Pump to Jack, Right Rear Bottom 1 Yellow Stripe 2465 Hose, 12' LF Jack Bottom to RF Jack Bottom 1 Brown/White Stripe 2467 Hose, 12' Pump to Jack, Right Front Top 1 White Solid 2467 Hose, 14' Pump to Jack, Right Front Bottom 1 White Stripe 2469 Hose, 14' Pump to Jack, Left Rear Top 1 Orange Solid 2469 Hose, 16' Pump to Jack, Left Front Top 1 Brown Solid 2471	-
Hose, 8' LR Jack Bottom to RR Jack Bottom 1 Orange/Yellow Stripe 2463 Hose, 10' Pump to Jack, Right Rear Top 1 Yellow Solid 2465 Hose, 10' Pump to Jack, Right Rear Bottom 1 Yellow Stripe 2465 Hose, 12' LF Jack Bottom to RF Jack Bottom 1 Brown/White Stripe 2467 Hose, 12' Pump to Jack, Right Front Top 1 White Solid 2467 Hose, 14' Pump to Jack, Right Front Bottom 1 White Stripe 2469 Hose, 14' Pump to Jack, Left Rear Top 1 Orange Solid 2469 Hose, 16' Pump to Jack, Left Front Top 1 Brown Solid 2471	
Hose, 10' Pump to Jack, Right Rear Top 1 Yellow Solid 2465 Hose, 10' Pump to Jack, Right Rear Bottom 1 Yellow Stripe 2465 Hose, 12' LF Jack Bottom to RF Jack Bottom 1 Brown/White Stripe 2467 Hose, 12' Pump to Jack, Right Front Top 1 White Solid 2467 Hose, 14' Pump to Jack, Right Front Bottom 1 White Stripe 2469 Hose, 14' Pump to Jack, Left Rear Top 1 Orange Solid 2469 Hose, 16' Pump to Jack, Left Front Top 1 Brown Solid 2471	
Hose, 10' Pump to Jack, Right Rear Bottom 1 Yellow Stripe 2465 Hose, 12' LF Jack Bottom to RF Jack Bottom 1 Brown/White Stripe 2467 Hose, 12' Pump to Jack, Right Front Top 1 White Solid 2467 Hose, 14' Pump to Jack, Right Front Bottom 1 White Stripe 2469 Hose, 14' Pump to Jack, Left Rear Top 1 Orange Solid 2469 Hose, 16' Pump to Jack, Left Front Top 1 Brown Solid 2471	
Hose, 12' Hose, 12' Hose, 12' Pump to Jack, Right Front Top Hose, 14' Pump to Jack, Right Front Bottom Hose, 14' Pump to Jack, Right Front Bottom Hose, 14' Pump to Jack, Left Rear Top Hose, 16' Pump to Jack, Left Front Top Brown/White Stripe 2467 White Solid 2469 Hose, 14' Pump to Jack, Left Rear Top Brown Solid 2471	
Hose, 12' Pump to Jack, Right Front Top 1 White Solid 2467 Hose, 14' Pump to Jack, Right Front Bottom 1 White Stripe 2469 Hose, 14' Pump to Jack, Left Rear Top 1 Orange Solid 2469 Hose, 16' Pump to Jack, Left Front Top 1 Brown Solid 2471	
Hose, 14' Pump to Jack, Right Front Bottom 1 White Stripe 2469 Hose, 14' Pump to Jack, Left Rear Top 1 Orange Solid 2469 Hose, 16' Pump to Jack, Left Front Top 1 Brown Solid 2471	
Hose, 14' Pump to Jack, Left Rear Top 1 Orange Solid 2469 Hose, 16' Pump to Jack, Left Front Top 1 Brown Solid 2471	
Hose, 16' Pump to Jack, Left Front Top 1 Brown Solid 2471	
Options	
Options	
Options	
Options	
Options Options	
Options Options	
Options	
Options	
Revisions	
10101010	

Page 4 of 13 10/26/2021


ENTEGRA MY2022 VISION - 29F, 31V



1, 1, 1	5 : " /1 "	0 1		5 " D .N
Item, Length Kit	Description / Location	Qty 1	Color	Equalizer Part No.
	(Items listed below) 4-Function, Jacks	1		7960KS
Pump Jacks	7,500 lbs, 15" Stroke Jacks	4		7960KS 7636
Control Panel	Located in dash left of driver	<u>4</u> 1	+	3197SBT
Harness	Connects Control Panel & Pump	1		6147
Hose Kit	Complete Set of Hoses	1		70110
Hose, 4'	Pump to Jack, Right Rear Top	1	Yellow Solid	2459
Hose, 4'	Pump to Jack, Right Rear Bottom	1	Yellow Stripe	2459
Hose, 8'	LR Jack Bottom to RR Jack Bottom	1	Orange/Yellow Stripe	2463
Hose, 8'	Pump to Jack, Left Rear Top	1	Orange Solid	2463
Hose, 12'	LF Jack Bottom to RF Jack Bottom	1	Brown/White Stripe	2467
Hose, 22'	Pump to Jack, Right Front Top	1	White Solid	2476
Hose, 22'	Pump to Jack, Right Front Bottom	<u> </u>	White Stripe	2476
Hose, 24'	Pump to Jack, Left Front Top	<u> </u>	Brown Solid	2478
11000, 21	Tump to dank, Eart Fant Top	•	Brown cond	2170
	Options			
	·			
	Revisions			
	Tievisions			

Page 5 of 13 10/26/2021

ENTEGRA MY2022 VISION XL - 34G, 36B




Notes:

Item, Length	Description / Location	Qty	Color	Equalizer Part No.
Kit	(Items listed below)	1	00101	Equalizer Fart No.
Pump	4-Function, Jacks	<u>·</u>		7948KS
Jacks	7,500 lbs, 15" Stroke Jacks	4		7636
Control Panel	Located in dash left of driver	1		3197SBT
Harness	Connects Control Panel & Pump	1		6147
Hose Kit	Complete Set of Hoses	1		70112
Hose, 8'	LR Jack Bottom to RR Jack Bottom	1	Orange/Yellow Stripe	2463
Hose, 14'	Pump to Jack, Left Rear Top	1	Orange Solid	2469
Hose, 14'	Pump to Jack, Left Rear Bottom	1	Orange Stripe	2469
Hose, 16'	Pump to Jack, Right Rear Top	1	Yellow Solid	2471
Hose, 12'	LF Jack Bottom to RF Jack Bottom	1	Brown/White Stripe	2467
Hose, 34'	Pump to Jack, Left Front Top	1	Brown Solid	2484
Hose, 34'	Pump to Jack, Left Front Bottom	1	Brown Stripe	2484
Hose, 38'	Pump to Jack, Right Front Top	1	White Solid	2488
	Options			
	Revisions		<u> </u>	
	Ticvisions			

Page 6 of 13 10/26/2021

ENTEGRA MY2022 VISION XL - 36A, 36C




Notes:		

Item, Length	Description / Location	Qty	Color	Equalizer Part No
Kit	(Items listed below)	1		•
Pump	4-Function, Jacks	1		7948KS
Jacks	7,500 lbs, 15" Stroke Jacks	4		7636
Control Panel	Located in dash left of driver	1		3197SBT
Harness	Connects Control Panel & Pump	1		6147
Hose Kit	Complete Set of Hoses	1		70091
Hose, 8'	LR Jack Bottom to RR Jack Bottom	1	Orange/Yellow Stripe	2463
Hose, 14'	Pump to Jack, Left Rear Top	1	Orange Solid	2469
Hose, 14'	Pump to Jack, Left Rear Bottom	1	Orange Stripe	2469
Hose, 14'	Pump to Jack, Right Rear Top	1	Yellow Solid	2469
Hose, 12'	LF Jack Bottom to RF Jack Bottom	1	Brown/White Stripe	2467
Hose, 36'	Pump to Jack, Left Front Top	1	Brown Solid	2486
Hose, 36'	Pump to Jack, Left Front Bottom	1	Brown Stripe	2486
Hose, 40'	Pump to Jack, Right Front Top	1	White Solid	2490
	Options			
	+			
	Revisions			
	TIEVISIONS			

Page 7 of 13 10/26/2021

ENTEGRA MY2022 EMBLEM - 36H, 36U, 36B

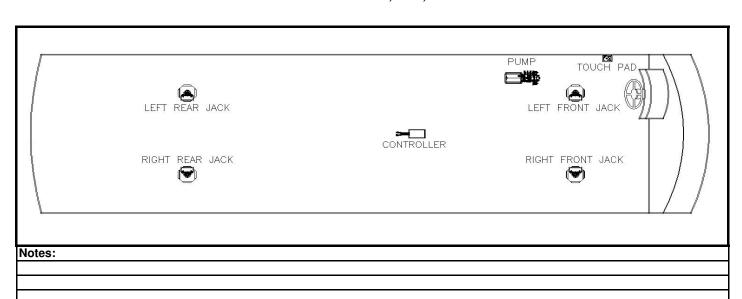


Notes:

tem, Length	Description / Location	Qty	Color	Equalizer Part N
Kit	(Items listed below)	1		
Pump	4-Function, Jacks	1		7948KS
Jacks	7,500 lbs, 15" Stroke Jacks	4		7636
Control Panel	Located in dash left of driver	1		3197SBT
Harness	Connects Control Panel & Pump	1		6147
Hose Kit	Complete Set of Hoses	11		70091
Hose, 8'	LR Jack Bottom to RR Jack Bottom	1	Orange/Yellow Stripe	2463
Hose, 14'	Pump to Jack, Left Rear Top	1	Orange Solid	2469
Hose, 14'	Pump to Jack, Left Rear Bottom	1	Orange Stripe	2469
Hose, 14'	Pump to Jack, Right Rear Top	1	Yellow Solid	2469
Hose, 12'	LF Jack Bottom to RF Jack Bottom	1	Brown/White Stripe	2467
Hose, 36'	Pump to Jack, Left Front Top	1	Brown Solid	2486
Hose, 36'	Pump to Jack, Left Front Bottom	1	Brown Stripe	2486
Hose, 40'	Pump to Jack, Right Front Top	1	White Solid	2490
	Options			
	Revisions			

Page 8 of 13 10/26/2021

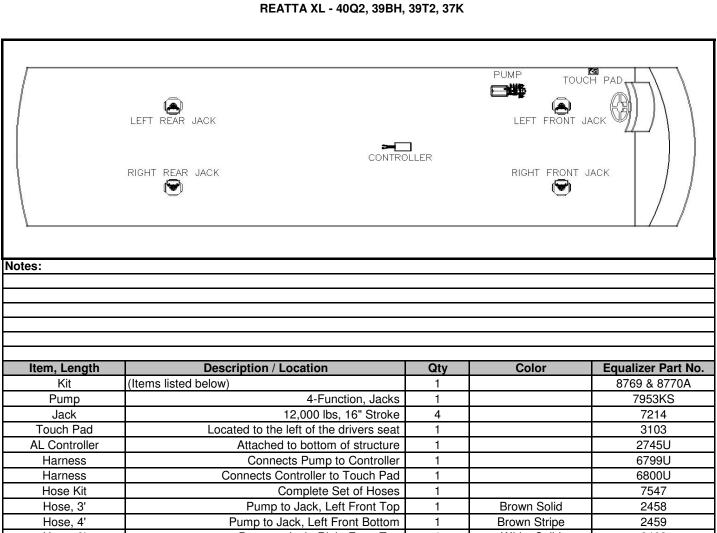
ENTEGRA MY2022 REATTA - 39BH, 39T2, 37K



tem, Length	Description / Location	Qty	Color	Equalizer Part N
Kit	(Items listed below)	1		8769 & 8770A
Pump	4-Function, Jacks	1		7953KS
Jack	12,000 lbs, 16" Stroke	4		7214
Touch Pad	Located to the left of the drivers seat	1		3103
AL Controller	Attached to bottom of structure	1		2745U
Harness	Connects Pump to Controller	1		6799U
Harness	Connects Controller to Touch Pad	1		6800U
Hose Kit	Complete Set of Hoses	1		7547
Hose, 3'	Pump to Jack, Left Front Top	1	Brown Solid	2458
Hose, 4'	Pump to Jack, Left Front Bottom	1	Brown Stripe	2459
Hose, 8'	Pump to Jack, Right Front Top	1	White Solid	2463
Hose, 10'	Pump to Jack, Right Front Bottom	1	White Stripe	2465
Hose, 10'	LR Jack Bottom to RR Jack Bottom	1	Org. Stripe/Yel Stripe	2465
Hose, 34'	Pump to Jack, Right Rear Top	1	Yellow Solid	2484
Hose, 36'	Pump to Jack, Right Rear Bottom	1	Yellow Stripe	2486
Hose, 36'	Pump to Jack, Left Rear Top	1	Orange Solid	2486
	Options			
	+			
	+			
	Revisions			

Page 9 of 13 10/26/2021

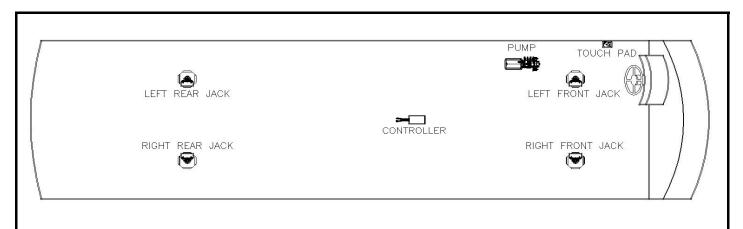
ENTEGRA MY2022 REATTA XL - 40Q2, 39BH, 39T2, 37K



Pump	4-Function, Jacks	1		7953KS
Jack	12,000 lbs, 16" Stroke	4		7214
Touch Pad	Located to the left of the drivers seat	1		3103
AL Controller	Attached to bottom of structure	1		2745U
Harness	Connects Pump to Controller	1		6799U
Harness	Connects Controller to Touch Pad	1		6800U
Hose Kit	Complete Set of Hoses	1		7547
Hose, 3'	Pump to Jack, Left Front Top	1	Brown Solid	2458
Hose, 4'	Pump to Jack, Left Front Bottom	1	Brown Stripe	2459
Hose, 8'	Pump to Jack, Right Front Top	1	White Solid	2463
Hose, 10'	Pump to Jack, Right Front Bottom	1	White Stripe	2465
Hose, 10'	LR Jack Bottom to RR Jack Bottom	1	Org. Stripe/Yel Stripe	2465
Hose, 34'	Pump to Jack, Right Rear Top	1	Yellow Solid	2484
Hose, 36'	Pump to Jack, Right Rear Bottom	1	Yellow Stripe	2486
Hose, 36'	Pump to Jack, Left Rear Top	1	Orange Solid	2486
	Options			
	Revisions			
	itevisions			

10/26/2021

ENTEGRA MY2022 ASPIRE - 40P, 44B, 44F, 44R, 44W, 44Z

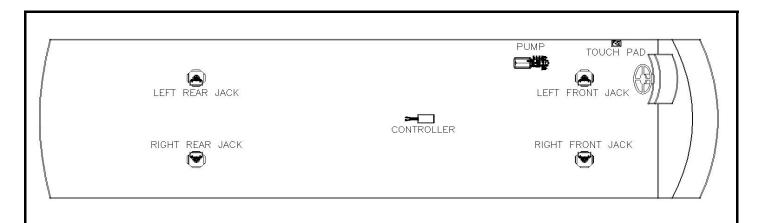


Notes:	
--------	--

In September 2019 the pump changed from 7545 to 7545KS

Item, Length	Description / Location	Qty	Color	Equalizer Part No.
Kit	(Items listed below)	1		8769 & 8770B
Pump	4-Function, Jacks	1		7545KS
Jack	12,000 lbs, 16" Stroke/Front	2		7214
Jack	17,500 lbs, 18" Stroke/Rear	2		7134
Touch Pad	Located to the left of the drivers seat	1		3103
AL Controller	Attached to bottom of structure	1		2745U
Harness	Connects Pump to Controller	1		6799U
Harness	Connects Controller to Touch Pad	1		6800U
Hose Kit	Complete Set of Hoses	1		7547
Hose, 3'	Pump to Jack, Left Front Top	1	Brown Solid	2458
Hose, 4'	Pump to Jack, Left Front Bottom	1	Brown Stripe	2459
Hose, 8'	Pump to Jack, Right Front Top	1	White Solid	2463
Hose, 10'	Pump to Jack, Right Front Bottom	1	White Stripe	2465
Hose, 10'	LR Jack Bottom to RR Jack Bottom	1	Org. Stripe/Yel Stripe	2465
Hose, 34'	Pump to Jack, Right Rear Top	1	Yellow Solid	2484
Hose, 36'	Pump to Jack, Right Rear Bottom	1	Yellow Stripe	2486
Hose, 36'	Pump to Jack, Left Rear Top	1	Orange Solid	2486
	Options			
	Revisions			

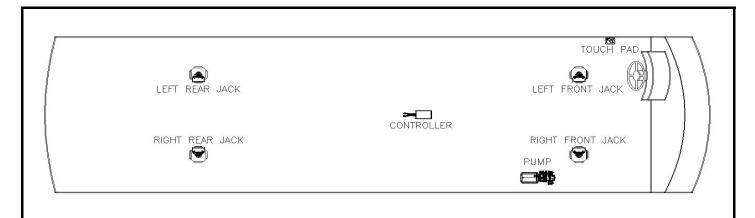
ENTEGRA MY2022 ANTHEM - 44B, 44F, 44W, 44R, 44Z



Notes:		
In September 2019	the pump changed	from 7545 to 7545KS

Item, Length	Description / Location	Qty	Color	Equalizer Part No.
Kit	(Items listed below)	1		8769 & 8770C
Pump	4-Function, Jacks	1		7545KS
Jack	17,500 lbs, 18" Stroke	4		7134
Touch Pad	Located to the left of the drivers seat	1		3103
AL Controller	Attached to bottom of structure	1		2745U
Harness	Connects Pump to Controller	1		6799U
Harness	Connects Controller to Touch Pad	1		6800U
Hose Kit	Complete Set of Hoses	1		7547
Hose, 3'	Pump to Jack, Left Front Top	1	Brown Solid	2458
Hose, 4'	Pump to Jack, Left Front Bottom	1	Brown Stripe	2459
Hose, 8'	Pump to Jack, Right Front Top	1	White Solid	2463
Hose, 10'	Pump to Jack, Right Front Bottom	1	White Stripe	2465
Hose, 10'	LR Jack Bottom to RR Jack Bottom	1	Org. Stripe/Yel Stripe	2465
Hose, 34'	Pump to Jack, Right Rear Top	1	Yellow Solid	2484
Hose, 36'	Pump to Jack, Right Rear Bottom	1	Yellow Stripe	2486
Hose, 36'	Pump to Jack, Left Rear Top	1	Orange Solid	2486
	Options			
	·			
	Revisions			
	nevisions			

ENTEGRA MY2022 CORNERSTONE - 45B, 45F, 45W, 45R, 45Z

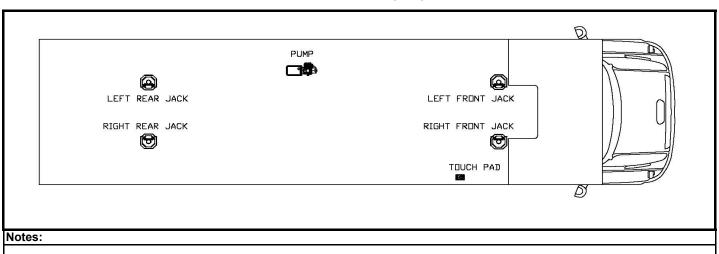


Notes:

In September 2019 the pump changed from 7545 to 7545KS

Item, Length	Description / Location	Qty	Color	Equalizer Part No.
Kit	(Items listed below)	1		8769 & 8770C
Pump	4-Function, Jacks	1		7545KS
Jack	17,500 lbs, 18" Stroke	4		7134
Touch Pad	Located to the left of the drivers seat	1		3103
AL Controller	Attached to bottom of structure	1		2745U
Harness	Connects Pump to Controller	1		6799U
Harness	Connects Controller to Touch Pad	1		6800U
Hose Kit	Complete Set of Hoses	1		7547
Hose, 3'	Pump to Jack, Right Front Top	1	White Solid	2458
Hose, 4'	Pump to Jack, Right Front Bottom	1	White Stripe	2459
Hose, 8'	Pump to Jack, Left Front Top	1	Brown Solid	2463
Hose, 10'	Pump to Jack, Left Front Bottom	1	Brown Stripe	2465
Hose, 10'	LR Jack Bottom to RR Jack Bottom	1	Org. Stripe/Yel Stripe	2465
Hose, 34'	Pump to Jack, Right Rear Top	1	Yellow Solid	2484
Hose, 36'	Pump to Jack, Right Rear Bottom	1	Yellow Stripe	2486
Hose, 36'	Pump to Jack, Left Rear Top	1	Orange Solid	2486
	Options			
	Options			
	Revisions			

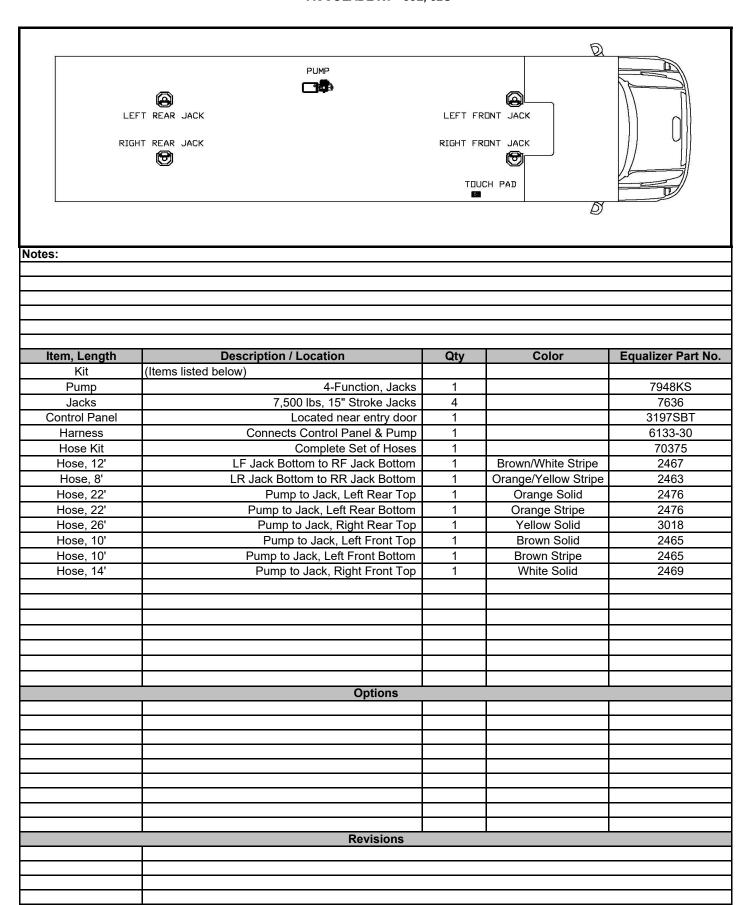
ENTEGRA MY2023 ACCOLADE - 37K, 37RB, 37TS, 37L, 37M ACCOLADE XL - 37K, 37L, 37M



Item, Length	Description / Location	Qty	Color	Equalizer Part No
Kit	(Items listed below)			8736C
Pump	4-Function, Jacks	1		7948KS
Jacks	12,000 lbs, 16" Stroke Jacks	4		7214
Control Panel	Located near entry door	1		3197SBT
Harness	Connects Control Panel & Pump	1		6133-30
Hose Kit	Complete Set of Hoses	1		7952
Hose, 8'	LF Jack Bottom to RF Jack Bottom	1	Brown/White Stripe	2463
Hose, 8'	LR Jack Bottom to RR Jack Bottom	1	Orange/Yellow Stripe	2463
Hose, 10'	Pump to Jack, Left Rear Top	1	Orange Solid	2465
Hose, 10'	Pump to Jack, Left Rear Bottom	1	Orange Stripe	2465
Hose, 12'	Pump to Jack, Right Rear Top	1	Yellow Solid	2467
Hose, 16'	Pump to Jack, Left Front Top	1	Brown Solid	2471
Hose, 18'	Pump to Jack, Left Front Bottom	1	Brown Stripe	2473
Hose, 18'	Pump to Jack, Right Front Top	1	White Solid	2473
	Options			
	<u> </u>			
	+			
	+			
	Revisions			

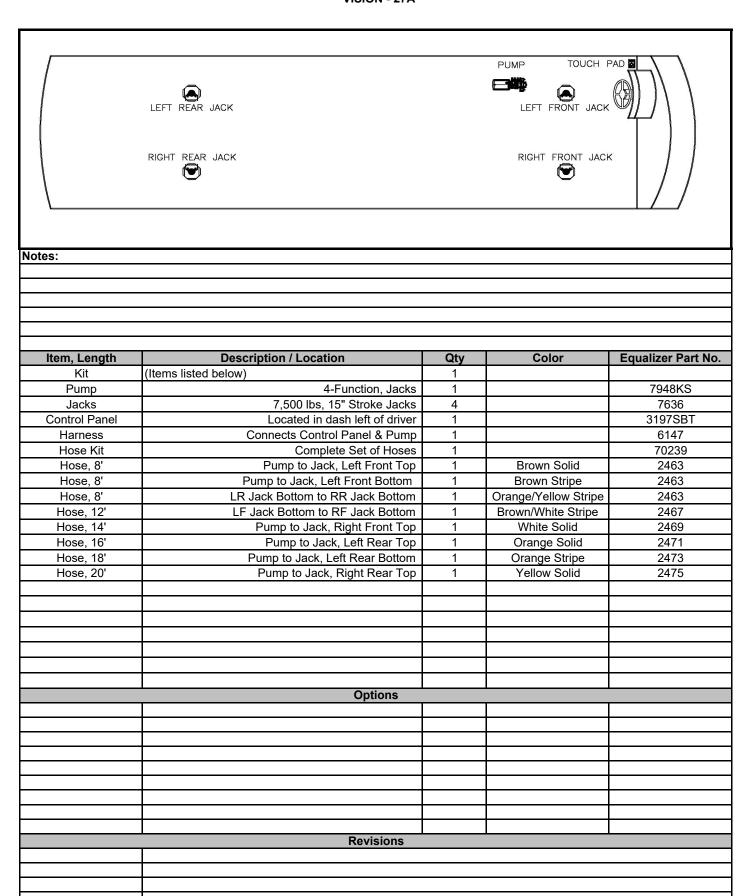
Page 1 of 13 1/30/2024

ENTEGRA MY2023 ACCOLADE XT - 35L, 32U



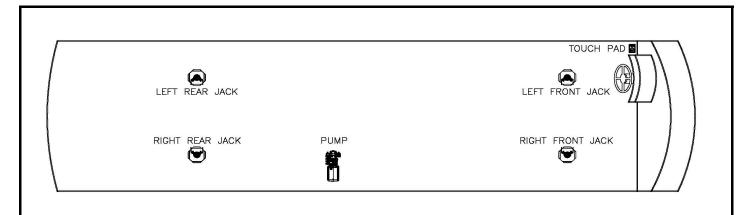
Page 2 of 13 1/30/2024

ENTEGRA MY2023 VISION - 27A



Page 3 of 13 1/30/2024

ENTEGRA MY2023 VISION - 29S



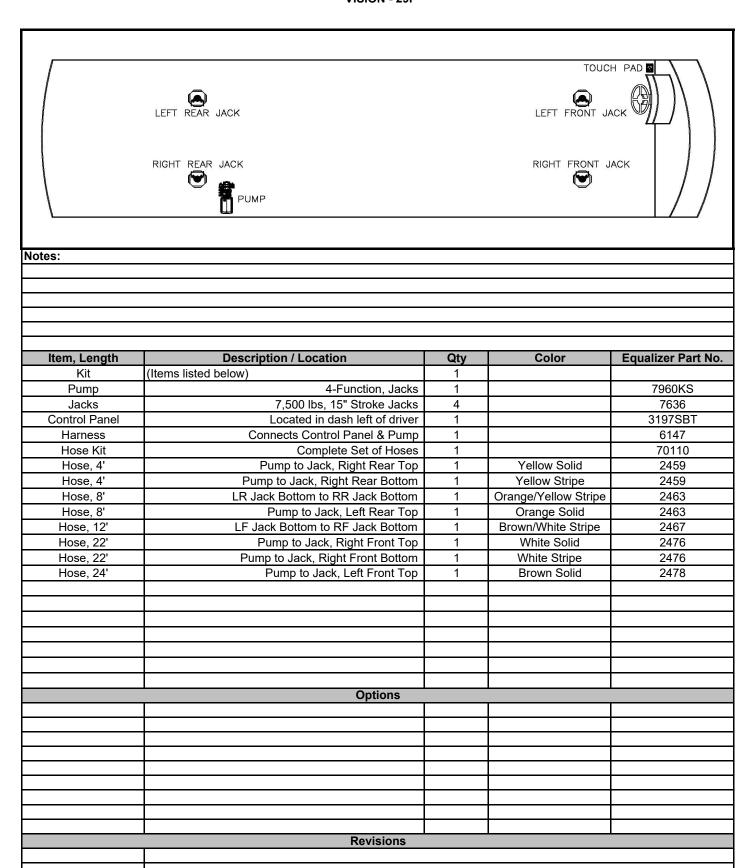
N	atac	i
N	ores	ľ

After May 10th, 2018 the controls were changed to Smart Level

Item, Length	Description / Location	Qty	Color	Equalizer Part No.
Kit	(Items listed below)	1		
Pump	4-Function, Jacks	1		7960KS
Jacks	7,500 lbs, 15" Stroke Jacks	4		7636
Control Panel	Located in dash left of driver	1		3197SBT
Harness	Connects Control Panel & Pump	1		6147
Hose Kit	Complete Set of Hoses	1		70111
Hose, 8'	LR Jack Bottom to RR Jack Bottom	1	Orange/Yellow Stripe	2463
Hose, 10'	Pump to Jack, Right Rear Top	1	Yellow Solid	2465
Hose, 10'	Pump to Jack, Right Rear Bottom	1	Yellow Stripe	2465
Hose, 12'	LF Jack Bottom to RF Jack Bottom	1	Brown/White Stripe	2467
Hose, 12'	Pump to Jack, Right Front Top	1	White Solid	2467
Hose, 14'	Pump to Jack, Right Front Bottom	1	White Stripe	2469
Hose, 14'	Pump to Jack, Left Rear Top	1	Orange Solid	2469
Hose, 16'	Pump to Jack, Left Front Top	1	Brown Solid	2471
	Options			
	Revisions			
	Revisions			
	<u> </u>			
	L.			


Page 4 of 13 1/30/2024

ENTEGRA MY2023 VISION - 29F



Page 5 of 13 1/30/2024

ENTEGRA MY2023 VISION XL - 34G, 36B




Notes:

tem, Length	Description / Location	Qty	Color	Equalizer Part N
Kit	(Items listed below)	1		•
Pump	4-Function, Jacks	1		7948KS
Jacks	7,500 lbs, 15" Stroke Jacks	4		7636
Control Panel	Located in dash left of driver	1		3197SBT
Harness	Connects Control Panel & Pump	1		6147
Hose Kit	Complete Set of Hoses	1		70112
Hose, 8'	LR Jack Bottom to RR Jack Bottom	1	Orange/Yellow Stripe	2463
Hose, 14'	Pump to Jack, Left Rear Top	1	Orange Solid	2469
Hose, 14'	Pump to Jack, Left Rear Bottom	1	Orange Stripe	2469
Hose, 16'	Pump to Jack, Right Rear Top	1	Yellow Solid	2471
Hose, 12'	LF Jack Bottom to RF Jack Bottom	1	Brown/White Stripe	2467
Hose, 34'	Pump to Jack, Left Front Top	1	Brown Solid	2484
Hose, 34'	Pump to Jack, Left Front Bottom	1	Brown Stripe	2484
Hose, 38'	Pump to Jack, Right Front Top	1	White Solid	2488
	Options			
	1			
	+			

Page 6 of 13 1/30/2024

ENTEGRA MY2023 VISION XL - 36A, 36C




Notes:

Item, Length	Description / Location	Qty	Color	Equalizer Part No.
Kit	(Items listed below)	1		
Pump	4-Function, Jacks	1		7948KS
Jacks	7,500 lbs, 15" Stroke Jacks	4		7636
Control Panel	Located in dash left of driver	1		3197SBT
Harness	Connects Control Panel & Pump	1		6147
Hose Kit	Complete Set of Hoses	1		70091
Hose, 8'	LR Jack Bottom to RR Jack Bottom	1	Orange/Yellow Stripe	2463
Hose, 14'	Pump to Jack, Left Rear Top	1	Orange Solid	2469
Hose, 14'	Pump to Jack, Left Rear Bottom	1	Orange Stripe	2469
Hose, 14'	Pump to Jack, Right Rear Top	1	Yellow Solid	2469
Hose, 12'	LF Jack Bottom to RF Jack Bottom	1	Brown/White Stripe	2467
Hose, 36'	Pump to Jack, Left Front Top	1	Brown Solid	2486
Hose, 36'	Pump to Jack, Left Front Bottom	1	Brown Stripe	2486
Hose, 40'	Pump to Jack, Right Front Top	1	White Solid	2490
,				
	Options			
				<u> </u>
	Revisions			

Page 7 of 13 1/30/2024

ENTEGRA MY2023 EMBLEM - 36H, 36U, 36B

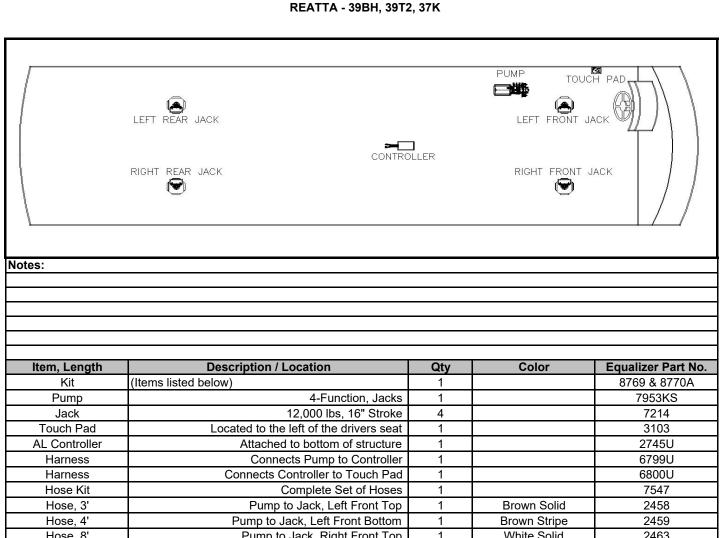


Notes:

Item, Length	Description / Location	Qty	Color	Equalizer Part No
Kit	(Items listed below)	1	00.01	_quanzor r are rec
Pump	4-Function, Jacks	1		7948KS
Jacks	7,500 lbs, 15" Stroke Jacks	4		7636
Control Panel	Located in dash left of driver	1		3197SBT
Harness	Connects Control Panel & Pump	1		6147
Hose Kit	Complete Set of Hoses	1		70091
Hose, 8'	LR Jack Bottom to RR Jack Bottom	1	Orange/Yellow Stripe	2463
Hose, 14'	Pump to Jack, Left Rear Top	1	Orange Solid	2469
Hose, 14'	Pump to Jack, Left Rear Bottom	1	Orange Stripe	2469
Hose, 14'	Pump to Jack, Right Rear Top	1	Yellow Solid	2469
Hose, 12'	LF Jack Bottom to RF Jack Bottom	1	Brown/White Stripe	2467
Hose, 36'	Pump to Jack, Left Front Top	1	Brown Solid	2486
Hose, 36'	Pump to Jack, Left Front Bottom	1	Brown Stripe	2486
Hose, 40'	Pump to Jack, Right Front Top	1	White Solid	2490
	+			_
	Options		1	
				_
	Revisions			

Page 8 of 13 1/30/2024

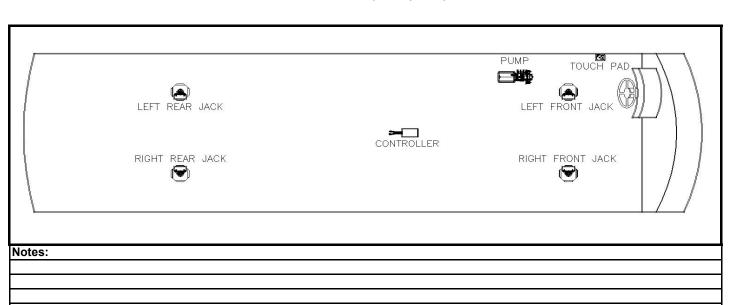
ENTEGRA MY2023 REATTA - 39BH. 39T2. 37K



Pump	4-Function, Jacks	1		7953KS
Jack	12,000 lbs, 16" Stroke	4		7214
Touch Pad	Located to the left of the drivers seat	1		3103
AL Controller	Attached to bottom of structure	1		2745U
Harness	Connects Pump to Controller	1		6799U
Harness	Connects Controller to Touch Pad	1		6800U
Hose Kit	Complete Set of Hoses	1		7547
Hose, 3'	Pump to Jack, Left Front Top	1	Brown Solid	2458
Hose, 4'	Pump to Jack, Left Front Bottom	1	Brown Stripe	2459
Hose, 8'	Pump to Jack, Right Front Top	1	White Solid	2463
Hose, 10'	Pump to Jack, Right Front Bottom	1	White Stripe	2465
Hose, 10'	LR Jack Bottom to RR Jack Bottom	1	Org. Stripe/Yel Stripe	2465
Hose, 34'	Pump to Jack, Right Rear Top	1	Yellow Solid	2484
Hose, 36'	Pump to Jack, Right Rear Bottom	1	Yellow Stripe	2486
Hose, 36'	Pump to Jack, Left Rear Top	1	Orange Solid	2486
	Options			
	Revisions			
Ī	IVEAISIOLIS			

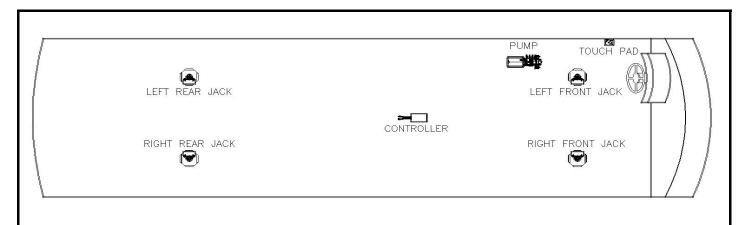
Page 9 of 13 1/30/2024

ENTEGRA MY2023 REATTA XL - 40Q2, 39BH, 39T2, 37K



tem, Length	Description / Location	Qty	Color	Equalizer Part No
Kit	(Items listed below)	1		8769 & 8770A
Pump	4-Function, Jacks	1		7953KS
Jack	12,000 lbs, 16" Stroke	4		7214
Touch Pad	Located to the left of the drivers seat	1		3103
AL Controller	Attached to bottom of structure	1		2745U
Harness	Connects Pump to Controller	1		6799U
Harness	Connects Controller to Touch Pad	1		6800U
Hose Kit	Complete Set of Hoses	1		7547
Hose, 3'	Pump to Jack, Left Front Top	1	Brown Solid	2458
Hose, 4'	Pump to Jack, Left Front Bottom	1	Brown Stripe	2459
Hose, 8'	Pump to Jack, Right Front Top	1	White Solid	2463
Hose, 10'	Pump to Jack, Right Front Bottom	1	White Stripe	2465
Hose, 10'	LR Jack Bottom to RR Jack Bottom	1	Org. Stripe/Yel Stripe	2465
Hose, 34'	Pump to Jack, Right Rear Top	1	Yellow Solid	2484
Hose, 36'	Pump to Jack, Right Rear Bottom	1	Yellow Stripe	2486
Hose, 36'	Pump to Jack, Left Rear Top	1	Orange Solid	2486
	Options			
	Poviniona			
	Revisions			

ENTEGRA MY2023 ASPIRE - 40P, 44B, 44D, 44R, 44W, 44Z

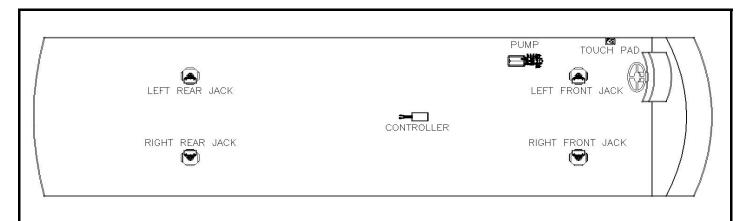


Notes:

In September 2019 the pump changed from 7545 to 7545KS

Item, Length	Description / Location	Qty	Color	Equalizer Part No.
Kit	(Items listed below)	1		8769 & 8770B
Pump	4-Function, Jacks	1		7545KS
Jack	12,000 lbs, 16" Stroke/Front	12,000 lbs, 16" Stroke/Front 2		7214
Jack	17,500 lbs, 18" Stroke/Rear	2		7134
Control Panel	Located to the left of the drivers seat	1		2745SC
Harness	Connects Pump to Control Panel	1		6416-22
Hose Kit	Complete Set of Hoses	1		7547
Hose, 3'	Pump to Jack, Left Front Top	1	Brown Solid	2458
Hose, 4'	Pump to Jack, Left Front Bottom	1	Brown Stripe	2459
Hose, 8'	Pump to Jack, Right Front Top	1	White Solid	2463
Hose, 10'	Pump to Jack, Right Front Bottom	1	White Stripe	2465
Hose, 10'	LR Jack Bottom to RR Jack Bottom	1	Org. Stripe/Yel Stripe	2465
Hose, 34'	Pump to Jack, Right Rear Top	1	Yellow Solid	2484
Hose, 36'	Pump to Jack, Right Rear Bottom	1	Yellow Stripe	2486
Hose, 36'	Pump to Jack, Left Rear Top	1	Orange Solid	2486
	Options			
	- Options			
	+			
	+			
	Revisions			
	+			
	1			

ENTEGRA MY2023 ANTHEM - 44B, 44D, 44W, 44R, 44Z

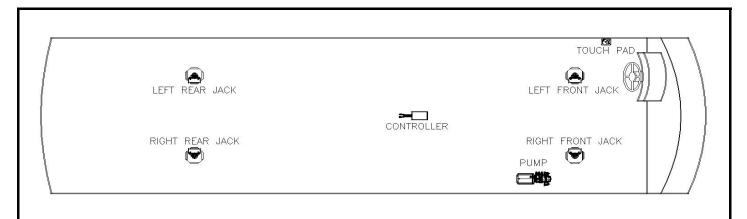


Notes:

In September 2019 the pump changed from 7545 to 7545KS

Item, Length	Description / Location	Qty	Color	Equalizer Part No.
Kit	(Items listed below)	1		8769 & 8770C
Pump	4-Function, Jacks	1		7545KS
Jack	17,500 lbs, 18" Stroke 4			7134
Control Panel	Located to the left of the drivers seat	1		2745SC
Harness	Connects Pump to Control Panel	1		6416-22
Hose Kit	Complete Set of Hoses	1		7547
Hose, 3'	Pump to Jack, Left Front Top	1	Brown Solid	2458
Hose, 4'	Pump to Jack, Left Front Bottom	1	Brown Stripe	2459
Hose, 8'	Pump to Jack, Right Front Top	1	White Solid	2463
Hose, 10'	Pump to Jack, Right Front Bottom	1	White Stripe	2465
Hose, 10'	LR Jack Bottom to RR Jack Bottom	1	Org. Stripe/Yel Stripe	2465
Hose, 34'	Pump to Jack, Right Rear Top	1	Yellow Solid	2484
Hose, 36'	Pump to Jack, Right Rear Bottom	1	Yellow Stripe	2486
Hose, 36'	Pump to Jack, Left Rear Top	1	Orange Solid	2486
	Options			
	Revisions			

ENTEGRA MY2023 CORNERSTONE - 45B, 45D, 45W, 45R, 45Z

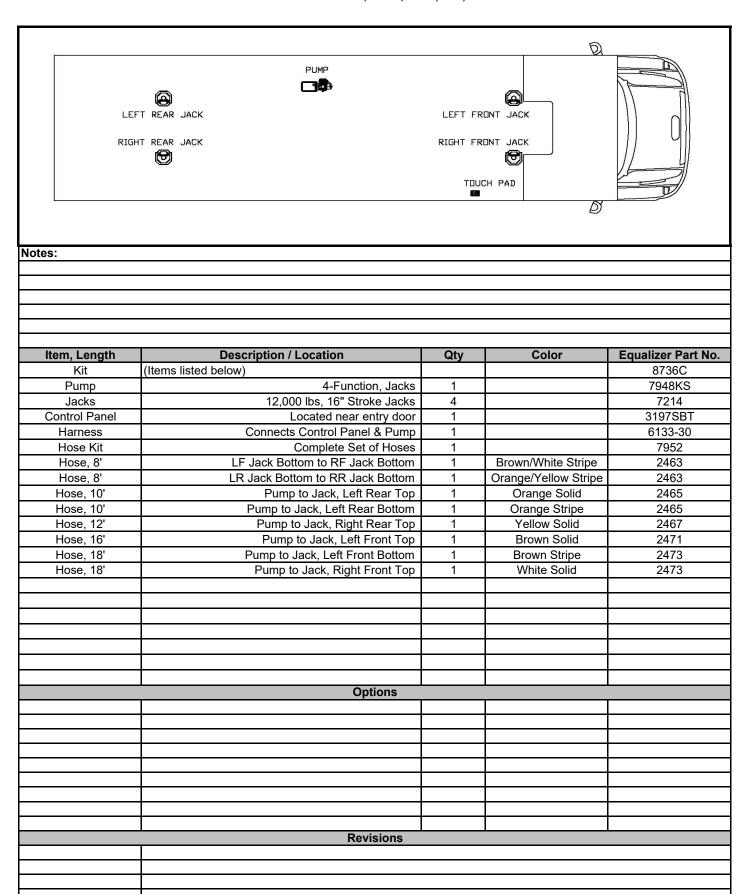


Notes:

In September 2019 the pump changed from 7545 to 7545KS

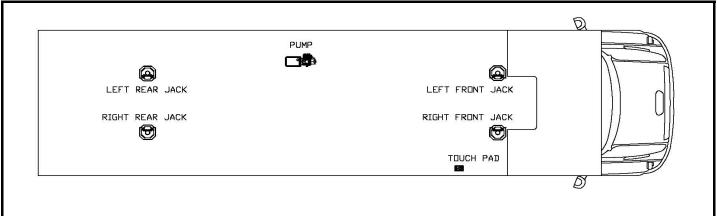
Item, Length	Description / Location	Qty	Color	Equalizer Part No.
Kit	(Items listed below)	1		8769 & 8770C
Pump	4-Function, Jacks	1	1 75	
Jack	17,500 lbs, 18" Stroke	4		7134
Control Panel	Located to the left of the drivers seat	1		2745SC
Harness	Connects Pump to Control Panel	1		6416-22
Hose Kit	Complete Set of Hoses	1		7547
Hose, 3'	Pump to Jack, Right Front Top	1	White Solid	2458
Hose, 4'	Pump to Jack, Right Front Bottom	1	White Stripe	2459
Hose, 8'	Pump to Jack, Left Front Top	1	Brown Solid	2463
Hose, 10'	Pump to Jack, Left Front Bottom	1	Brown Stripe	2465
Hose, 10'	LR Jack Bottom to RR Jack Bottom	1	Org. Stripe/Yel Stripe	2465
Hose, 34'	Pump to Jack, Right Rear Top	1	Yellow Solid	2484
Hose, 36'	Pump to Jack, Right Rear Bottom	1	Yellow Stripe	2486
Hose, 36'	Pump to Jack, Left Rear Top	1	Orange Solid	2486
	Options			
	Revisions			

ENTEGRA MY2024 ACCOLADE - 37K, 37RB, 37TS, 37L, 37M



Page 1 of 17 2/13/2024

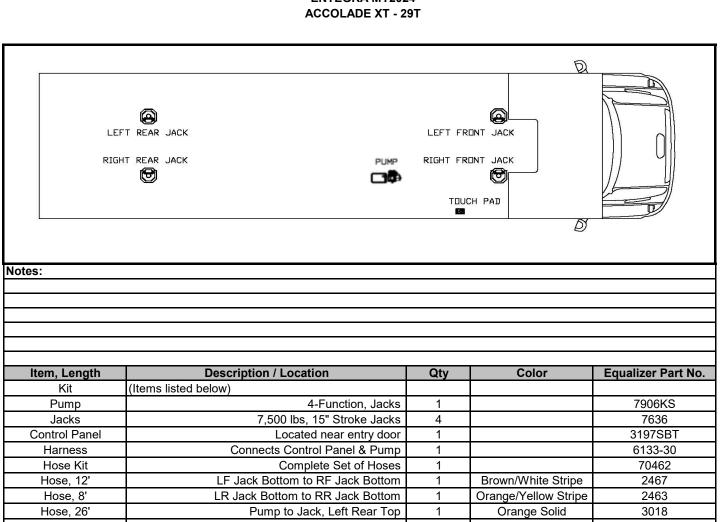
ENTEGRA MY2024 ACCOLADE XL - 37K, 37L, 37M



Notes: Accolade XL added the air dump feature changing the control panel and harness. Item, Length **Description / Location** Qty Color **Equalizer Part No.** Kit (Items listed below) 8029 Pump 4-Function, Jacks 1 7948KS 12,000 lbs, 16" Stroke Jacks Jacks 4 7214 Control Panel Located near entry door 1 2745SBT 1 6484-30 Harness Connects Control Panel & Pump Hose Kit Complete Set of Hoses 1 7952 LF Jack Bottom to RF Jack Bottom Brown/White Stripe 2463 Hose, 8' Hose, 8' LR Jack Bottom to RR Jack Bottom 1 Orange/Yellow Stripe 2463 Hose, 10' Pump to Jack, Left Rear Top 1 Orange Solid 2465 Hose, 10' Pump to Jack, Left Rear Bottom 1 Orange Stripe 2465 Hose, 12' 1 Yellow Solid 2467 Pump to Jack, Right Rear Top Hose, 16' Pump to Jack, Left Front Top 1 Brown Solid 2471 Hose, 18' Pump to Jack, Left Front Bottom 1 Brown Stripe 2473 Hose, 18' Pump to Jack, Right Front Top 1 White Solid 2473 **Options** Revisions

Page 2 of 17 2/13/2024

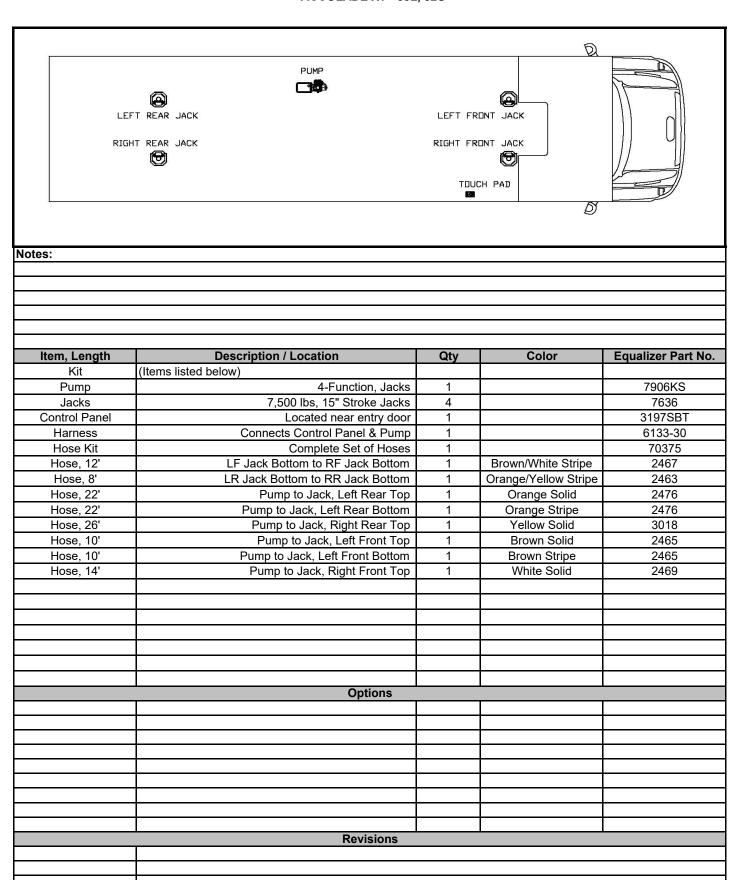
ENTEGRA MY2024



Pump	4-Function, Jacks	1		7906KS
Jacks	7,500 lbs, 15" Stroke Jacks	4		7636
Control Panel	Located near entry door	Located near entry door 1 31		3197SBT
Harness	Connects Control Panel & Pump	1		6133-30
Hose Kit	Complete Set of Hoses	1		70462
Hose, 12'	LF Jack Bottom to RF Jack Bottom	1	Brown/White Stripe	2467
Hose, 8'	LR Jack Bottom to RR Jack Bottom	1	Orange/Yellow Stripe	2463
Hose, 26'	Pump to Jack, Left Rear Top	1	Orange Solid	3018
Hose, 22'	Pump to Jack, Left Rear Bottom	1	Yellow Solid	2476
Hose, 22'	Pump to Jack, Right Rear Top	1	Yellow Stripe	2476
Hose, 14'	Pump to Jack, Left Front Top	1	Brown Solid	2469
Hose, 10'	Pump to Jack, Left Front Bottom	1	White Solid	2465
Hose, 10'	Pump to Jack, Right Front Top	1	White Stripe	2465
	Options			
	Revisions		<u> </u>	
	- I CEVISIONS			

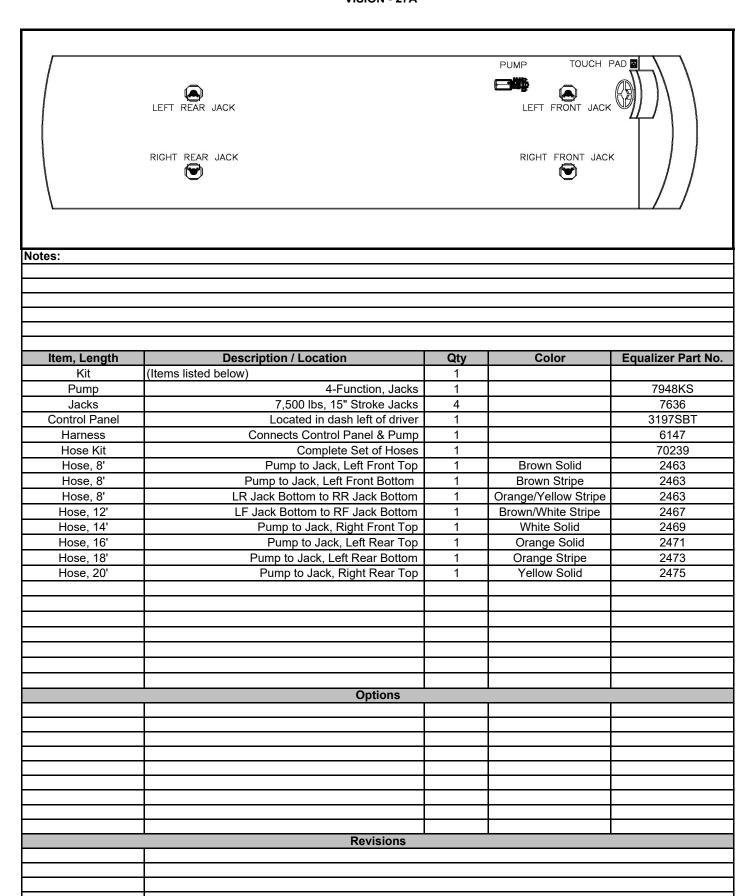
Page 3 of 17 2/13/2024

ENTEGRA MY2024 ACCOLADE XT - 35L, 32U



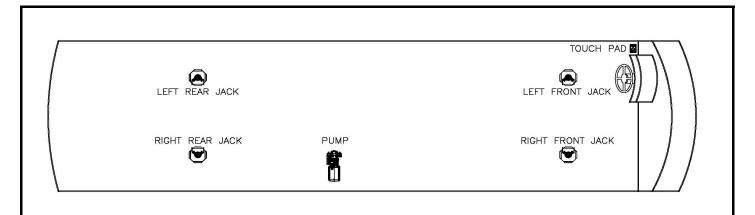
Page 4 of 17 2/13/2024

ENTEGRA MY2024 VISION - 27A



Page 5 of 17 2/13/2024

ENTEGRA MY2024 VISION - 29S



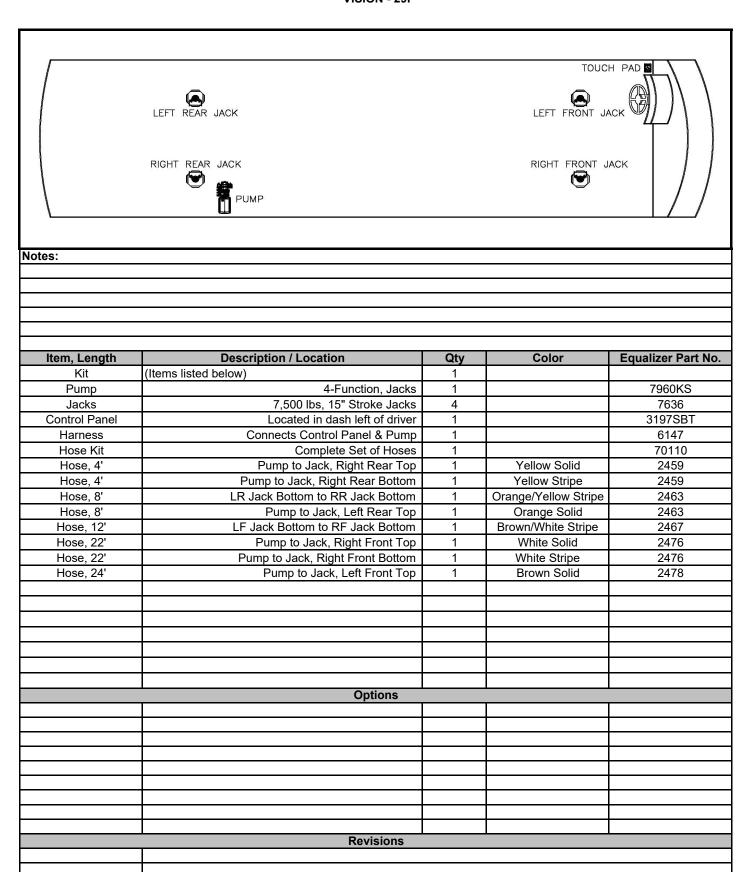
Ν	\sim	ŧ.	^	0	
1.4	v	u	ᆫ	J	

After May 10th, 2018 the controls were changed to Smart Level

Item, Length	Description / Location	Qty	Color	Equalizer Part No.
Kit	(Items listed below)	1		
Pump	4-Function, Jacks	1		7960KS
Jacks	7,500 lbs, 15" Stroke Jacks	4		7636
Control Panel	Located in dash left of driver	1		3197SBT
Harness	Connects Control Panel & Pump	1		6147
Hose Kit	Complete Set of Hoses	1		70111
Hose, 8'	LR Jack Bottom to RR Jack Bottom	1	Orange/Yellow Stripe	2463
Hose, 10'	Pump to Jack, Right Rear Top	1	Yellow Solid	2465
Hose, 10'	Pump to Jack, Right Rear Bottom	1	Yellow Stripe	2465
Hose, 12'	LF Jack Bottom to RF Jack Bottom	1	Brown/White Stripe	2467
Hose, 12'	Pump to Jack, Right Front Top	1	White Solid	2467
Hose, 14'	Pump to Jack, Right Front Bottom	1	White Stripe	2469
Hose, 14'	Pump to Jack, Left Rear Top	1	Orange Solid	2469
Hose, 16'	Pump to Jack, Left Front Top	1	Brown Solid	2471
	Options			
	Revisions			
	Revisions			
	<u> </u>			
	L.			


Page 6 of 17 2/13/2024

ENTEGRA MY2024 VISION - 29F



Page 7 of 17 2/13/2024

ENTEGRA MY2024 VISION XL - 34G, 36B




Notes:

		01		5 " 5 (N
tem, Length Kit	Description / Location (Items listed below)	Qty 1	Color	Equalizer Part N
Pump	4-Function, Jacks	<u></u>		7948KS
Jacks	7,500 lbs, 15" Stroke Jacks	4		7636
Control Panel	Located in dash left of driver	1		3197SBT
Harness	Connects Control Panel & Pump	. 1		6147
Hose Kit	Complete Set of Hoses	1		70112
Hose, 8'	LR Jack Bottom to RR Jack Bottom	1	Orange/Yellow Stripe	2463
Hose, 14'	Pump to Jack, Left Rear Top	1	Orange Solid	2469
Hose, 14'	Pump to Jack, Left Rear Bottom	1	Orange Stripe	2469
Hose, 16'	Pump to Jack, Right Rear Top	1	Yellow Solid	2471
Hose, 12'	LF Jack Bottom to RF Jack Bottom	1	Brown/White Stripe	2467
Hose, 34'	Pump to Jack, Left Front Top	1	Brown Solid	2484
Hose, 34'	Pump to Jack, Left Front Bottom	1	Brown Stripe	2484
Hose, 38'	Pump to Jack, Right Front Top	1	White Solid	2488
	Options			
	+			
	 			

Page 8 of 17 2/13/2024

ENTEGRA MY2024 VISION XL - 36A, 36C




Notes:

tem, Length	Description / Location	Qty	Color	Equalizer Part N
Kit	(Items listed below)	1		
Pump	4-Function, Jacks	1		7948KS
Jacks	7,500 lbs, 15" Stroke Jacks	4		7636
Control Panel	Located in dash left of driver	1		3197SBT
Harness	Connects Control Panel & Pump	1		6147
Hose Kit	Complete Set of Hoses	1		70091
Hose, 8'	LR Jack Bottom to RR Jack Bottom	1	Orange/Yellow Stripe	2463
Hose, 14'	Pump to Jack, Left Rear Top	1	Orange Solid	2469
Hose, 14'	Pump to Jack, Left Rear Bottom	1	Orange Stripe	2469
Hose, 14'	Pump to Jack, Right Rear Top	1	Yellow Solid	2469
Hose, 12'	LF Jack Bottom to RF Jack Bottom	1	Brown/White Stripe	2467
Hose, 36'	Pump to Jack, Left Front Top	1	Brown Solid	2486
Hose, 36'	Pump to Jack, Left Front Bottom	1	Brown Stripe	2486
Hose, 40'	Pump to Jack, Right Front Top	1	White Solid	2490
	Options		T	

Revisions

Page 9 of 17 2/13/2024

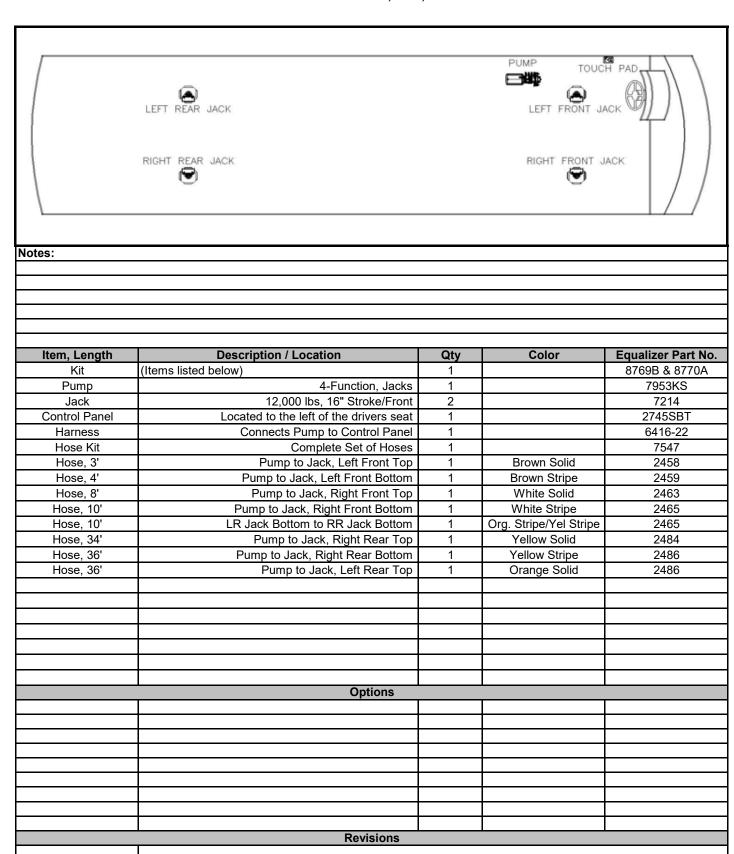
ENTEGRA MY2024 EMBLEM - 36H, 36U, 36B



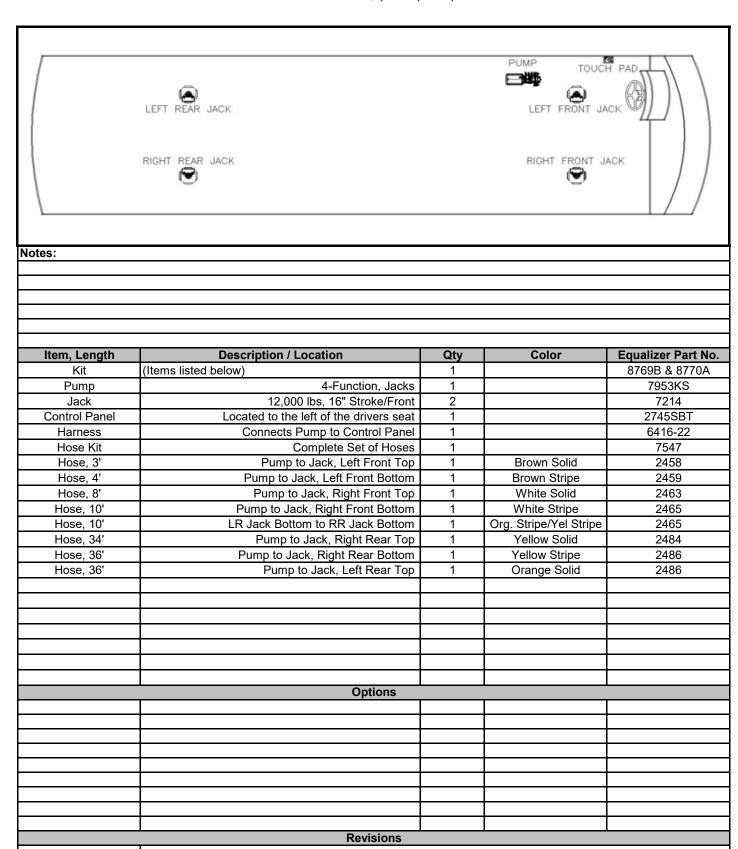
Notes:

Item, Length	Description / Location	Qty	Color	Equalizer Part No
Kit	(Items listed below)	1		•
Pump	4-Function, Jacks	1		7948KS
Jacks	7,500 lbs, 15" Stroke Jacks	4		7636
Control Panel	Located in dash left of driver	1		3197SBT
Harness	Connects Control Panel & Pump	1		6147
Hose Kit	Complete Set of Hoses	1		70091
Hose, 8'	LR Jack Bottom to RR Jack Bottom	1	Orange/Yellow Stripe	2463
Hose, 14'	Pump to Jack, Left Rear Top	1	Orange Solid	2469
Hose, 14'	Pump to Jack, Left Rear Bottom	1	Orange Stripe	2469
Hose, 14'	Pump to Jack, Right Rear Top	1	Yellow Solid	2469
Hose, 12'	LF Jack Bottom to RF Jack Bottom	1	Brown/White Stripe	2467
Hose, 36'	Pump to Jack, Left Front Top	1	Brown Solid	2486
Hose, 36'	Pump to Jack, Left Front Bottom	1	Brown Stripe	2486
Hose, 40'	Pump to Jack, Right Front Top	1	White Solid	2490
	Options			
	+			
	Revisions			
	1.041310113			


ENTEGRA MY2024 REATTA - 39BH, 39T2, 37K



ENTEGRA MY2024 REATTA XL - 40Q2, 39BH, 39T2, 37K



ENTEGRA MY2024 ASPIRE - 40P, 44B, 44D, 44R, 44W, 44Z




Notes:

In September 2019 the pump changed from 7545 to 7545KS

Item, Length	Description / Location	Qty	Color	Equalizer Part No.
Kit	(Items listed below)	1		8769C & 8770C
Pump	4-Function, Jacks	1		7545KS
Jack	12,000 lbs, 16" Stroke/Front	2		7214
Jack	17,500 lbs, 18" Stroke/Rear	2		7134
Control Panel	Located to the left of the drivers seat	1		2745SC
Harness	Connects Pump to Control Panel	1		6416-22
Hose Kit	Complete Set of Hoses	1		7547
Hose, 3'	Pump to Jack, Left Front Top	1	Brown Solid	2458
Hose, 4'	Pump to Jack, Left Front Bottom	1	Brown Stripe	2459
Hose, 8'	Pump to Jack, Right Front Top	1	White Solid	2463
Hose, 10'	Pump to Jack, Right Front Bottom	1	White Stripe	2465
Hose, 10'	LR Jack Bottom to RR Jack Bottom	1	Org. Stripe/Yel Stripe	2465
Hose, 34'	Pump to Jack, Right Rear Top	1	Yellow Solid	2484
Hose, 36'	Pump to Jack, Right Rear Bottom	1	Yellow Stripe	2486
Hose, 36'	Pump to Jack, Left Rear Top	1	Orange Solid	2486
	Options			
	Pavis'ana			
	Revisions			

ENTEGRA MY2024 ANTHEM - 44B, 44D, 44W, 44R, 44Z




Notes:

In September 2019 the pump changed from 7545 to 7545KS

Item, Length	Description / Location	Qty	Color	Equalizer Part No.
Kit	(Items listed below)	1	COIOI	8769C & 8770C
Pump	4-Function, Jacks	1		7545KS
Jack	17,500 lbs, 18" Stroke	4		7134
Control Panel	Located to the left of the drivers seat	4 1		2745SC
Harness	Connects Pump to Control Panel	1		6416-22
Hose Kit	Complete Set of Hoses	1		7547
Hose, 3'	Pump to Jack, Left Front Top	1	Brown Solid	2458
Hose, 4'	Pump to Jack, Left Front Bottom	1	Brown Stripe	2459
Hose, 8'	Pump to Jack, Right Front Top	<u></u>	White Solid	2463
Hose, 10'	Pump to Jack, Right Front Bottom	1	White Stripe	2465
Hose, 10'	LR Jack Bottom to RR Jack Bottom	1	Org. Stripe/Yel Stripe	2465
Hose, 34'	Pump to Jack, Right Rear Top	1	Yellow Solid	2484
Hose, 36'	Pump to Jack, Right Rear Bottom	1	Yellow Stripe	2486
Hose, 36'	Pump to Jack, Night Near Bottom	1	Orange Solid	2486
11000, 00	r ump to duck, Estimating	· ·	Ordrigo cond	2100
	Options			
	Revisions			
	<u> </u>			

ENTEGRA MY2024 ANTHEM - 44K




Notes:

In September 2019 the pump changed from 7545 to 7545KS

Item, Length	Description / Location	Qty	Color	Equalizer Part No.
Kit	(Items listed below)	1		8769D & 8770C
Pump	4-Function, Jacks	1		70439
Jack	17,500 lbs, 18" Stroke	4		7134
Control Panel	Located to the left of the drivers seat	1		2745SC
Harness	Connects Pump to Control Panel	1		6416-42
Hose Kit	Complete Set of Hoses	1		70438
Hose, 34'	Pump to Jack, Left Front Top	1	Brown Solid	2484
Hose, 8'	LF Jack Bottom to RF Jack Bottom	1	Brn Stripe/Wht Stripe	2463
Hose, 32'	Pump to Jack, Right Front Top	1	White Solid	2482
Hose, 32'	Pump to Jack, Right Front Bottom	1	White Stripe	2482
Hose, 12'	Pump to Jack, Left Rear Top	1	Orange Solid	2467
Hose, 12'	Pump to Jack, Left Rear Bottom	1	Orange Stripe	2467
Hose, 8'	Pump to Jack, Right Rear Top	1	Yellow Solid	2463
Hose, 8'	Pump to Jack, Right Rear Bottom	1	Yellow Stripe	2463
	Options			
	+			
	+			
	+			
	Revisions			

ENTEGRA MY2024 CORNERSTONE - 45B, 45D, 45W, 45R, 45Z

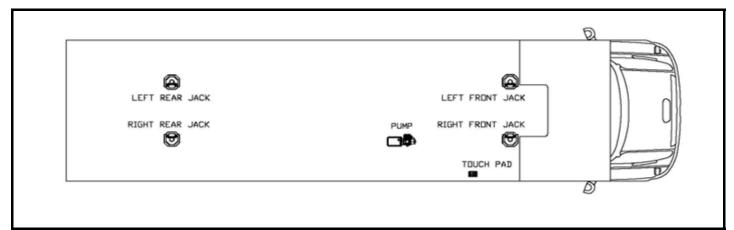


Notes:

In September 2019 the pump changed from 7545 to 7545KS

Item, Length	Description / Location	Qty	Color	Equalizer Part No.
Kit	(Items listed below)	1		8769C & 8770C
Pump	4-Function, Jacks	1		7545KS
Jack	17,500 lbs, 18" Stroke	4		7134
Control Panel	Located to the left of the drivers seat	1		2745SC
Harness	Connects Pump to Control Panel	1		6416-22
Hose Kit	Complete Set of Hoses	1		7547
Hose, 3'	Pump to Jack, Right Front Top	1	White Solid	2458
Hose, 4'	Pump to Jack, Right Front Bottom	1	White Stripe	2459
Hose, 8'	Pump to Jack, Left Front Top	1	Brown Solid	2463
Hose, 10'	Pump to Jack, Left Front Bottom	1	Brown Stripe	2465
Hose, 10'	LR Jack Bottom to RR Jack Bottom	1	Org. Stripe/Yel Stripe	2465
Hose, 34'	Pump to Jack, Right Rear Top	1	Yellow Solid	2484
Hose, 36'	Pump to Jack, Right Rear Bottom	1	Yellow Stripe	2486
Hose, 36'	Pump to Jack, Left Rear Top	1	Orange Solid	2486
	Options			
	Revisions			
	+			

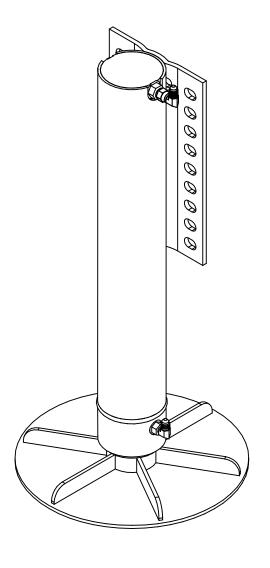
ENTEGRA MY2024 ESTEEM XL



Notes:	

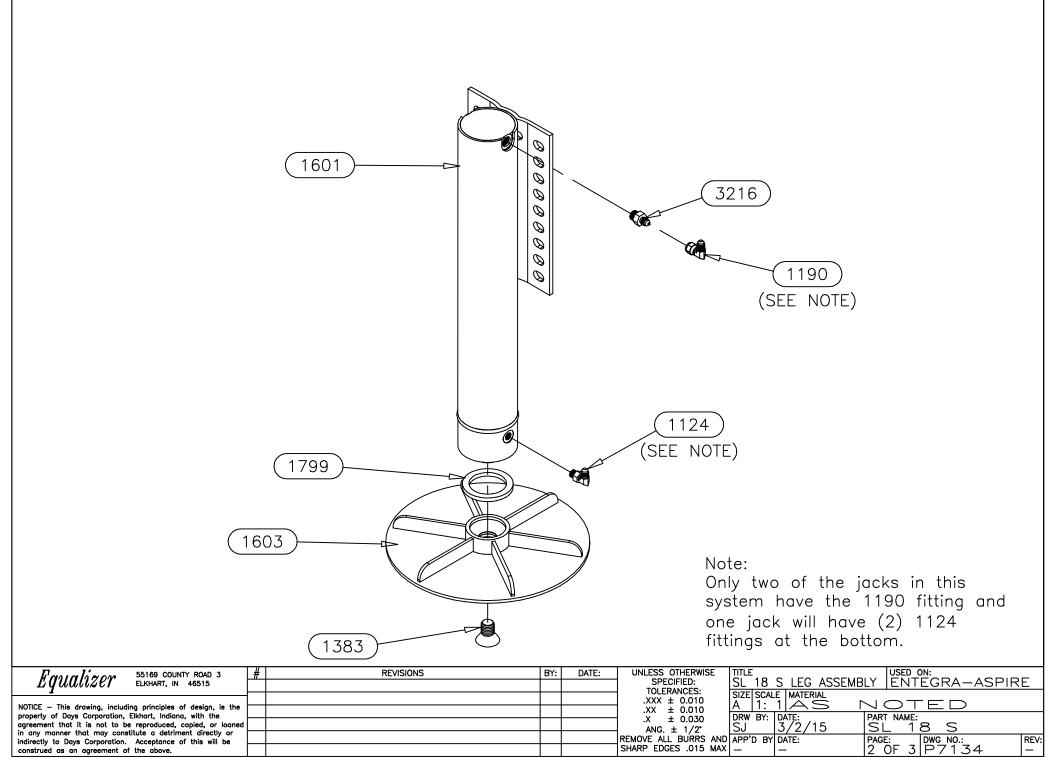
Item, Length	Description / Location	Qty	Color	Equalizer Part No.
Kit	(Items listed below)	1		8630C
Pump	4-Function, Jacks	1		7960KS
Jacks	7,500 lbs, 15" Stroke Jacks	4		7636
Control Panel	Located near entry door	1		3197SBT
Harness	Connects Control Panel & Pump	1		6147
Hose Kit	Complete Set of Hoses	1		70462
Hose, 12'	LF Jack Bottom to RF Jack Bottom	1	Brown/White Stripe	2467
Hose, 8'	LR Jack Bottom to RR Jack Bottom	1	Orange/Yellow Stripe	2463
Hose, 26'	Pump to Jack, Left Rear Top	1	Orange Solid	3018
Hose, 22'	Pump to Jack, Left Rear Bottom	1	Yellow Solid	2476
Hose, 22'	Pump to Jack, Right Rear Top	1	Yellow Stripe	2476
Hose, 14'	Pump to Jack, Left Front Top	1	Brown Solid	2469
Hose, 10'	Pump to Jack, Left Front Bottom	1	White Solid	2465
Hose, 10'	Pump to Jack, Right Front Top	1	White Stripe	2465
	Options			
	·			
	Revisions			
	1			

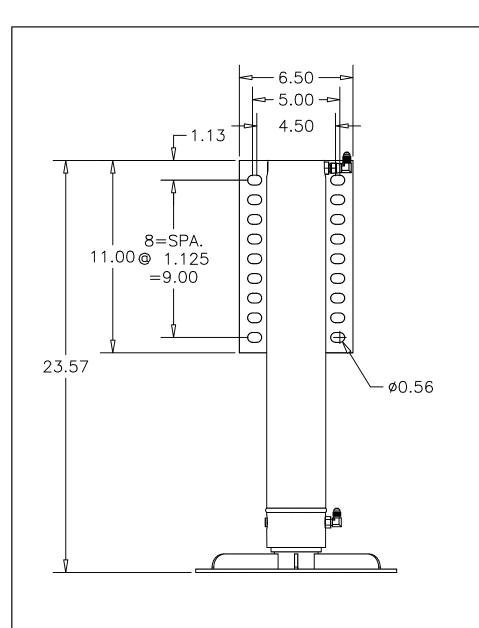
PART#	7134 PARTS LIS	RIPTION	QUAN
1383	SCREW-3/4-10 X 1 1/4		QUAN
1601	CYLINDER-3 X 18 MH DP		1
	FOOT-DP 12 X 12	TINED	1
1799			1
1733	COSTROIT DAME ENTRO TRITO	WILDIOW	
	FITTINGS LIST (FOUR		
	FITTING-#4 JIC X #4 OR		5
1190	" "		2
3216	FITTING-RESTRICTOR #6 X	#4-055 ORIFICE	4
For	ualizer 55169 COUNTY ROAD 3 ELKHART, IN 46515	#	REVISIONS

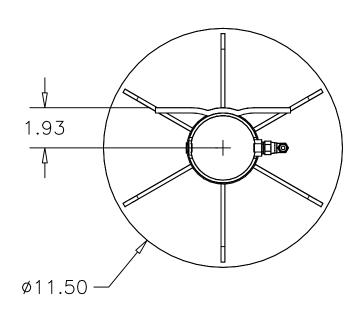


Warranty authorization must come directly from Equalizer Systems. (800) 346-9659.

Fanalia	OM 55169 COUNTY ROAD 3	#	REVISIONS	BY:	DATE:	UNLESS OTHERWISE	TITLE USED ON:
Equalize	ELKHART, IN 46515	Ш				SPECIFIED: TOLERANCES:	SL 18 S LEG ASSEMBLY ENTEGRA—ASPIRE
NOTICE - This drawing	, including principles of design, is the	Ш				.xxx ± 0.010	SIZE SCALE MATERIAL A 1: 1 A S NOTED
property of Days Corpo	oration, Elkhart, Indiana, with the	\vdash				.XX ± 0.010 .X ± 0.030	
	ot to be reproduced, copied, or loaned ay constitute a detriment directly or	\square				ANG. ± 1/2°	DRW BY: DATE: PART NAME: SL 18 S
indirectly to Days Corp	oration. Acceptance of this will be	\vdash				REMOVE ALL BURRS ANI SHARP EDGES .015 MAX	
construed as an agree	ment of the above.					SHARP EDGES .015 MAX	× - - 1 0F 3 P7134 -

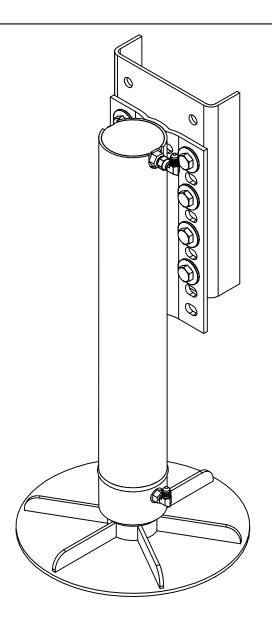




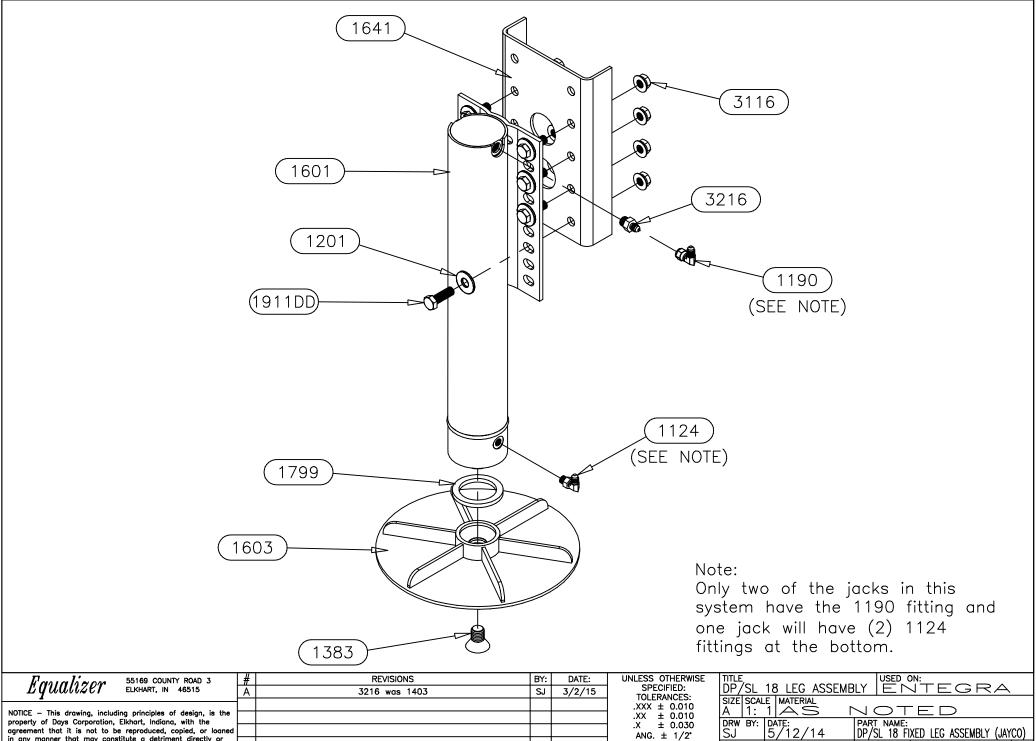


Formalizary 55169 COUNTY ROAD 3	# REVISIONS		TILE USED ON:
Equalizer 55169 COUNTY ROAD 3 ELKHART, IN 46515		TOLEDANIOEO -	SL 18 S LEG ASSEMBLY ENTEGRA—ASPIRE
NOTICE — This drawing, including principles of design, is the	1	.XXX ± 0.010	A 1: 1 AS NOTED
property of Days Corporation, Elkhart, Indiana, with the agreement that it is not to be reproduced, copied, or loaned	d	Y + 0.030 D	DRW BY: DATE: PART NAME: SJ 3/2/15 SL 18 S
in any manner that may constitute a detriment directly or indirectly to Days Corporation. Acceptance of this will be		REMOVE ALL BURRS AND A	APP'D BY DATE: PAGE: DWG NO.: REV:
construed as an agreement of the above.		SHARP EDGES .015 MAX -	- - 3 OF 3 P7134 -

	7134TS PARTS LIST (ONE JACK)	
PART#	DESCRIPTION	QUAN
1201	WASHER-1/2 SAE FLAT ZINC	8
1383	SCREW-3/4-10 X 1 1/4 FHSCS Z	1
1601	CYLINDER-3 X 18 MH DP FIXED	1
	FOOT-DP 12 X 12	1
1641	PLATE-MH BOLT 2" 10 HOLE	1
1799	CUSHION-DAMPENING RING-MEDIUM	1
1911DD	BOLT-1/2-13 X 1 1/2 HCS ZINC GR 5	8
	NUT-1/2-13 FLANGE-SERR	8
	7548 PARTS LIST (FOUR JACKS)	1 _
	FITTING-#4 JIC X #4 OR MALE 90	5
	FITTING-#4 X #4 JIC SWIVEL 90	2
3216	FITTING-RESTRICTOR #6 X #4-055" ORIFICE	4
Equ	# REVISIO A 3216 was	

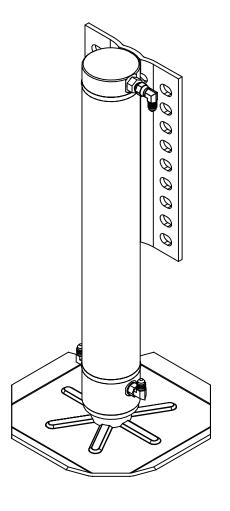


L'an l'ann 55169 COUNTY ROAD 3	#	REVISIONS	BY:	DATE:	UNLESS OTHERWISE	TITLE	USED ON:
Equalizer 55169 COUNTY ROAD 3 ELKHART, IN 46515	Α	3216 was 1403	SJ	3/2/15	SPECIFIED: TOLERANCES:		ssembly Entegra
NOTION This denotes including extentions of decise in the					.XXX ± 0.010	SIZE SCALE MATERIAL A 1: 1 \(\sigma \)	NOTED
NOTICE — This drawing, including principles of design, is the property of Days Corporation, Elkhart, Indiana, with the					.XX ± 0.010 .X ± 0.030	DRW BY: DATE:	PART NAME:
agreement that it is not to be reproduced, copied, or loaned in any manner that may constitute a detriment directly or					ANG. ± 1/2°	SJ 5/12/14	4 DP/SL 18 FIXED LEG ASSEMBLY (JAYCO)
indirectly to Days Corporation. Acceptance of this will be	\perp				REMOVE ALL BURRS AND		PAGE: DWG NO.: REV:
construed as an agreement of the above.					SHARP EDGES .015 MAX	- -	1 OF 2 P7134TS/7548 A

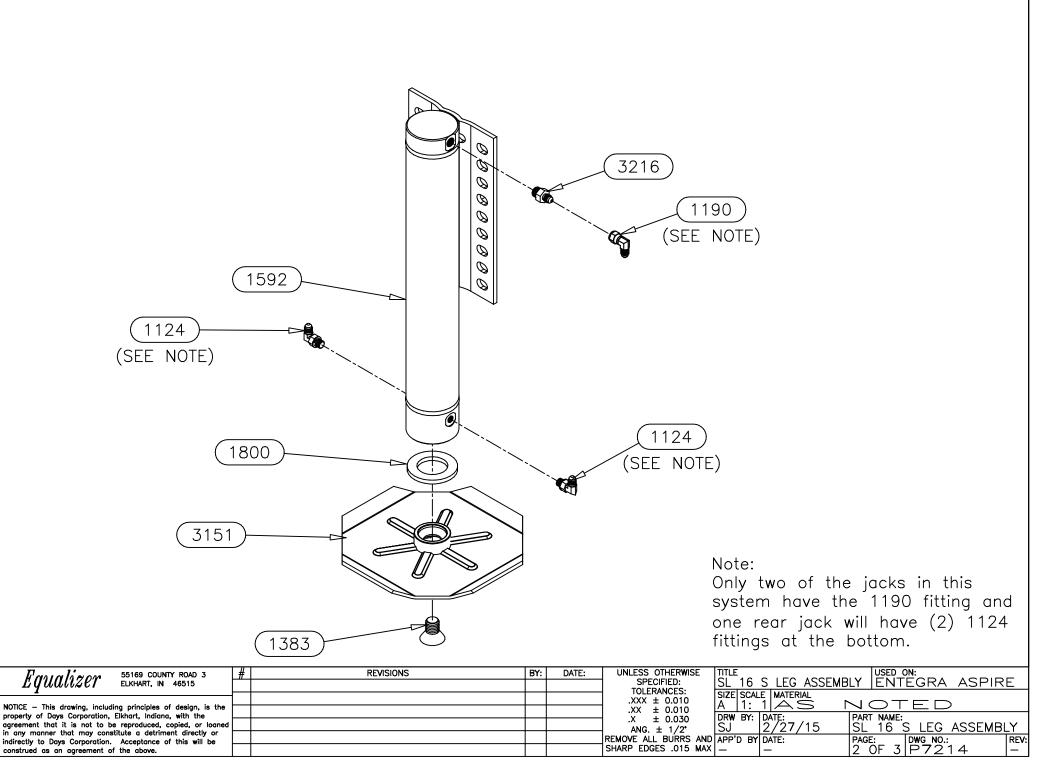


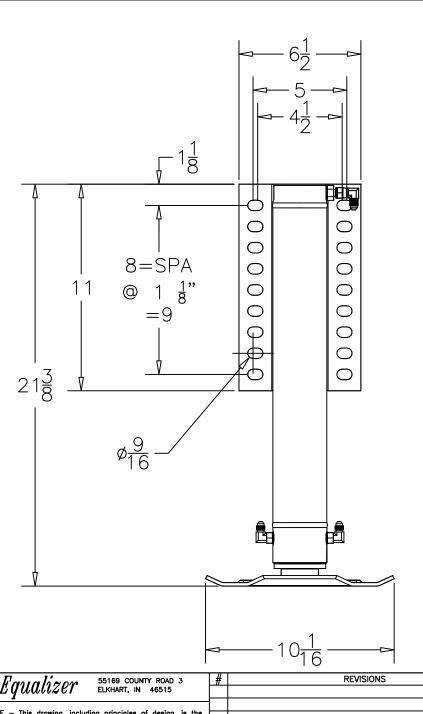
DRW BY: DATE: SJ 5/12/14 ANG. ± 1/2° SJ 5/1
REMOVE ALL BURRS AND APP'D BY DATE:
SHARP EDGES .015 MAX in any manner that may constitute a detriment directly or PAGE: DWG NO.: 2 OF 2 P7134TS/7548 indirectly to Days Corporation. Acceptance of this will be construed as an agreement of the above.

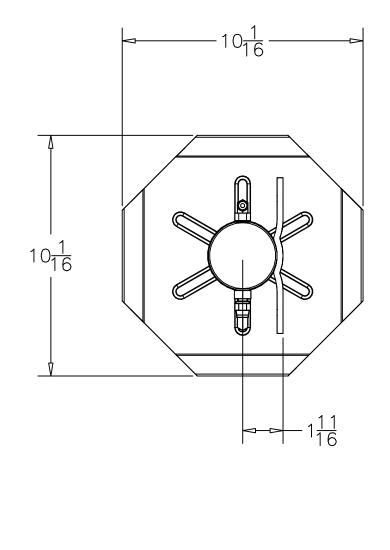
PART#	DESCRIPTION	QUAN
1383	SCREW-3/4-10 X 1 1/4 FHSCS Z	1
1592	CYLINDER-2 1/2 X 16 SL	1
1800	CUSHION-DAMPENING RING-SMALL/THICK	1
3151	FOOT-SL 10" OCT. W/COLLAR	1
1124	1 11	5
1190 3216	FITTING-#4 X #4 JIC SWIVEL 90 FITTING-RESTRICTOR #6 X #4-055 ORIFICE	2 4



F 004 0 10 000 55169 COUNTY ROAD 3	#	REVISIONS	BY:	DATE:		TITLE	USED ON:
Equalizer 55169 COUNTY ROAD 3 ELKHART, IN 46515	ПΤ						<u>Y ENTEGRA ASPIRE </u>
4	H				TOLERANCES: .XXX ± 0.010	SIZE SCALE MATERIAL	
NOTICE — This drawing, including principles of design, is the					.XX ± 0.010	A 1: 1 AS D	10 ED
property of Days Corporation, Elkhart, Indiana, with the agreement that it is not to be reproduced, copied, or loaned	\Box				.X ± 0.030 ANG. ± 1/2*		PART NAME: SL 16 S LEG ASSEMBLY
in any manner that may constitute a detriment directly or indirectly to Days Corporation. Acceptance of this will be					REMOVE ALL BURRS AND	APP'D BY DATE:	PAGE: DWG NO.: REV:
construed as an agreement of the above.					SHARP EDGES .015 MAX	<u> - </u>	1 OF 3 P 7 214 -

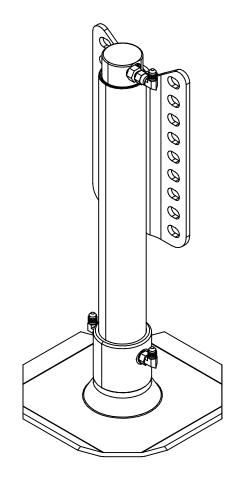




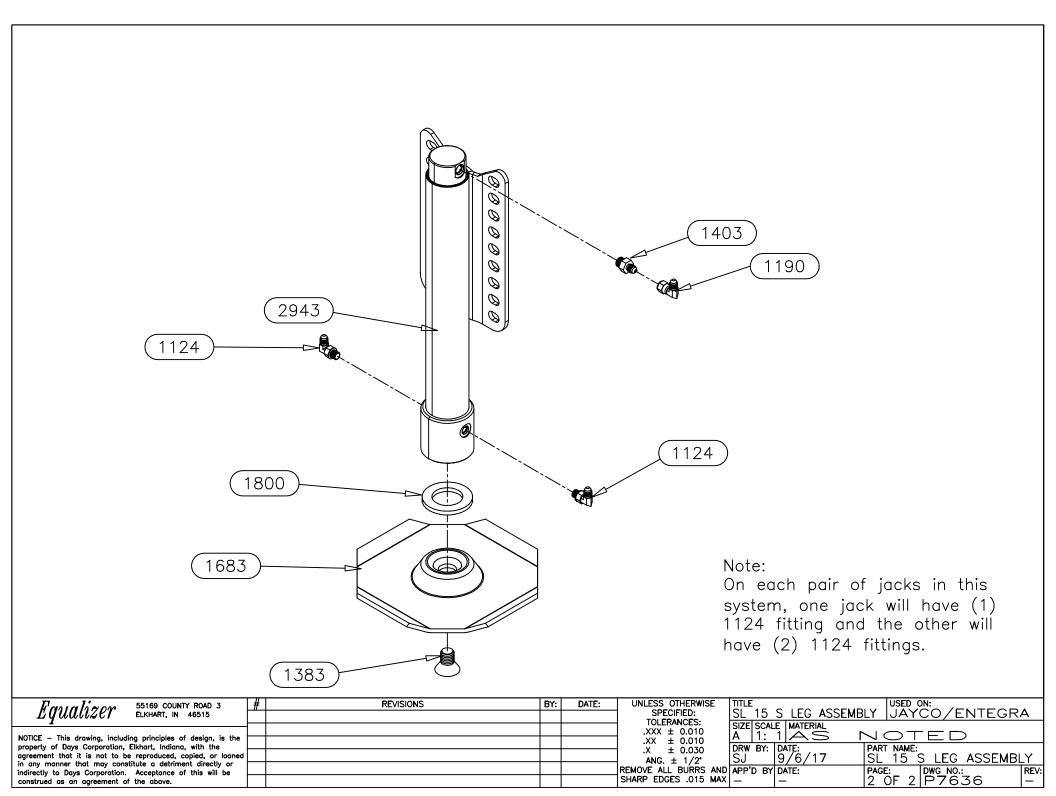


[COUNTY ROAD 3	#	REVISIONS	BY:	DATE:		IIIILE .		USED ON:	
Equalizer 55169 COUNTY ROAD 3 ELKHART, IN 46515					TO FRANCES			BLY ENTEGRA ASPIRE	┙
	\vdash		\Box		TOLERANCES: .XXX ± 0.010	SIZE SCAI	LE MATERIAL		1
NOTICE — This drawing, including principles of design, is the	\vdash				.XX ± 0.010	A [1:	<u> 1 AS </u>	<u>noied</u>	┙
property of Days Corporation, Elkhart, Indiana, with the	\vdash		\vdash		$.x \pm 0.030$	DRW BY:		PART NAME:	
agreement that it is not to be reproduced, copied, or loaned in any manner that may constitute a detriment directly or			\perp		ANG. $\pm 1/2^{\circ}$	SJ	2/27/15	SL 16 S LEG ASSEMBLY	-
indirectly to Days Corporation. Acceptance of this will be		1			REMOVE ALL BURRS AND	APP'D BY	DATE:	PAGE: DWG NO.: RE	7:
construed as an agreement of the above.					SHARP EDGES .015 MAX	_	_	3 OF 3 P7214 -	-

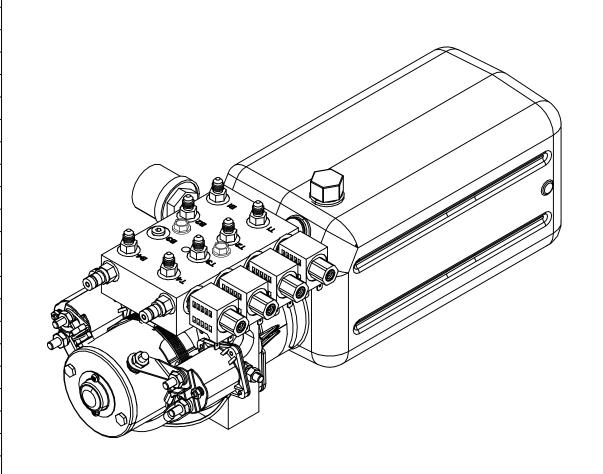
D∧DT∄	7636 PARTS LIST DESCRIPTION	QUAN								
PART#		QUAI 1								
1383	, , ,									
1683		1 1								
1800	1800 CUSHION-DAMPENING RING-SMALL/THICK 2943 CYLINDER-2 X 15 SL									
2943	CTLINDER-2 X 13 SL	1								
	REQUIRED JACK FITTINGS FOR FOUR LEGS									
1124	FITTING-#4 JIC X #4 OR MALE 90	6								
1190		4								
1403	FITTING-RESTRICTOR #6 X #4	4								
Ear	UNIZET 55169 COUNTY ROAD 3 # REVIS	IONS								



Formula 2000 55169 COUNTY ROAD 3	#	REVISIONS	BY:	DATE:	UNLESS OTHERWISE	TITLE	0 1 50 100511	USED ON:
Equalizer SS169 COUNTY ROAD 3					SPECIFIED: TOLERANCES:			BLY JAYCO/ENTEGRA
NOTICE THE RESIDENCE OF					.xxx ± 0.010	SIZE SC	ALE MATERIAL 1	NOTED
NOTICE — This drawing, including principles of design, is the property of Days Corporation, Elkhart, Indiana, with the					.XX ± 0.010 .X ± 0.030	DRW BY:		PART NAME:
agreement that it is not to be reproduced, copied, or loaned in any manner that may constitute a detriment directly or					ANG. ± 1/2°	SĴ	9/6/17	SL 15 S LEG ASSEMBLY
indirectly to Days Corporation. Acceptance of this will be			Ш		REMOVE ALL BURRS ANI			PAGE: DWG_NO.: REV:
construed as an agreement of the above.					SHARP EDGES .015 MAX		_	1 0F 2 P7636 -

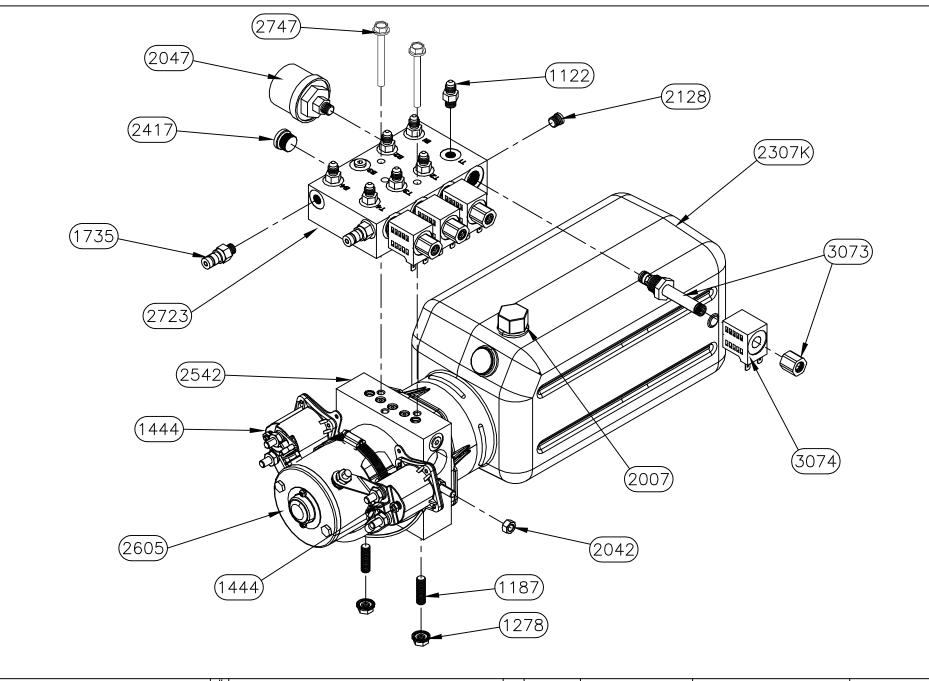


	7545 PARTS LIST	
PART#	DESCRIPTION	QUAN
1122	FITTING-#4 OR MALE X #4 JIC	7
1187	SCREW-3/8-16 X 1 1/4 CUP PT SSS	2
1278	NUT-3/8 FLANGE	2
1735	FITTING-DF04-1/4 DIAG. TIP	2
2042	NUT-5/16-18 HEX ZINC	1
2047	SWITCH-PRESSURE SWITCH 1200 PSI	1
2128	PLUG-#4 SOCKET HEAD O-RING	3
2417	PLUG-SOCKET HEAD #8 O-RING	1
2542	PUMP-BIROTATE MTE 8 QT.	1
2723	MANIFOLD-BIROT 4 FUNC. COMPACT	1
2747	SCREW-5/16-18 X 2 1/4 FLANGE	2
3073	VALVE-DELTROL	4
3074	COIL-DELTROL	4
6572	HARNESS, 10" POWER AND GROUND FEED	1
6648BR	HARNESS, 4 FUNC PUMP GROUND BIROT	1
6791BR	HARNESS, PUMP 4 FUNC BR 9 PIN	1
1444	SOLENOID-HD PLTD	2
2007	CAP-MTE BREATHER	1
2307K	RESERVOIR-KIT-MTE 8QT2015, 2542, 1551	1
2605	MOTOR-MTE BIROT	1
	7.4	DE//ICIONIC

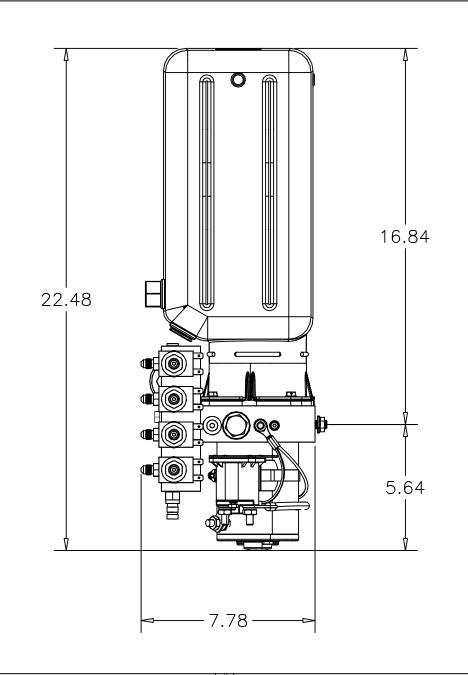


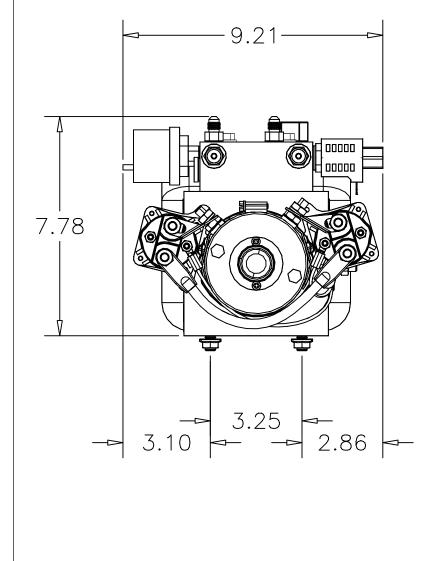
NOTE: PARTS 1444, 2007, 2307K, & 2605 ARE INCLUDED IN PART 2542 AS AN ASSEMBLY (2307K ALSO INCLUDES 2007) PARTS 6572, 6648BR, & 6791BR ARE NOT SHOWN

Formalia on 55169 COUNTY ROAD 3	# RE	EVISIONS	BY: DA	ATE: U		TITLE	NO.T DUND 1005	USED ON:	
Equalizer 55169 COUNTY ROAD 3 ELKHART, IN 46515								MBLY JAYCO/ENTEG	<u>ira</u>
					.XXX ± 0.010	SIZE SCALE	MATERIAL	O. T. C. D	
NOTICE - This drawing, including principles of design, is the					$.xx \pm 0.010$	<u>A I : </u>	<u> </u>	<u> NOTED</u>	
property of Days Corporation, Elkhart, Indiana, with the agreement that it is not to be reproduced, copied, or loaned					.X ± 0.030	DRW BY:		PART NAME:	
in any manner that may constitute a detriment directly or								PUMP & MANI 4 FUNC BIROT EI	
indirectly to Days Corporation. Acceptance of this will be					OVE ALL BURRS AND		DATE:	PAGE: DWG_NO.:	REV:
construed as an agreement of the above.				SHAF	RP EDGES .015 MAX	_	_	1 0F 3 P 7 5 4 5	-



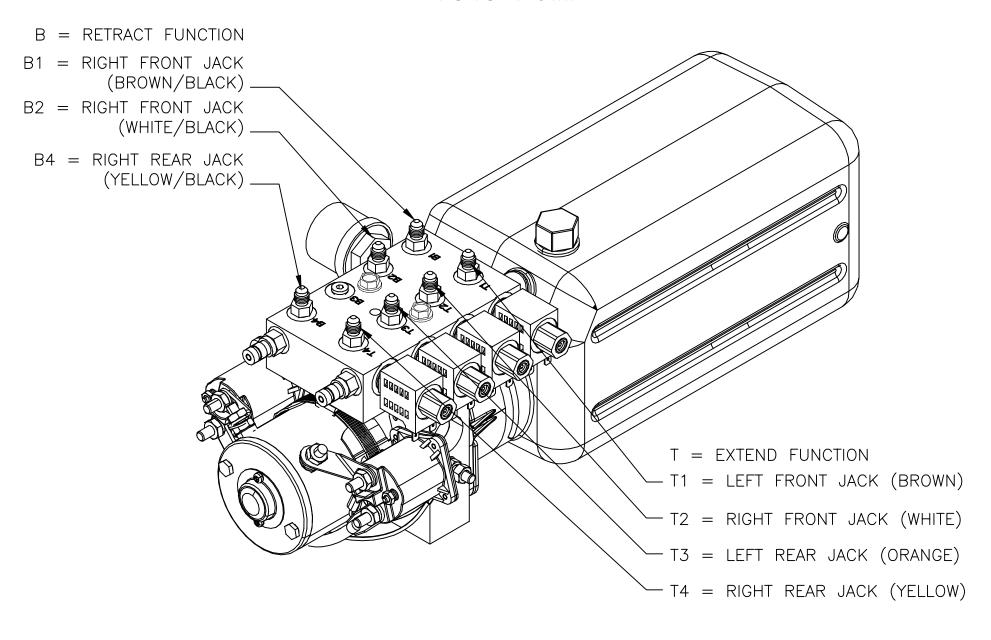
For In In State of St	L# J	REVISIONS	BY:	DATE:	UNLESS OTHERWISE	TITLE	DIDOT DIVID 1005	USED ON:
Equalizer 55169 COUNTY ROAD 3 ELKHART, IN 46515								MBLY JAYCO/ENTEGRA
1	Ħ				TOLERANCES: .XXX ± 0.010	SIZE SCA	LE MATERIAL	
NOTICE — This drawing, including principles of design, is the	\vdash				.XX ± 0.010	[A 1:	<u> 1</u> AS	NOTED
property of Days Corporation, Elkhart, Indiana, with the	\vdash		-		x + 0.030	DRW BY:	DATE:	PART NAME:
agreement that it is not to be reproduced, copied, or loaned in any manner that may constitute a detriment directly or	\Box				ANG. ± 1/2*	SJ	5/9/14	PUMP & MANI 4 FUNC BIROT ENTEGRA
indirectly to Days Corporation. Acceptance of this will be					REMOVE ALL BURRS AND	APP'D BY	DATE:	PAGE: DWG NO.: REV:
construed as an agreement of the above.				·	SHARP EDGES .015 MAX	-	_	2 OF 3 P7545 -



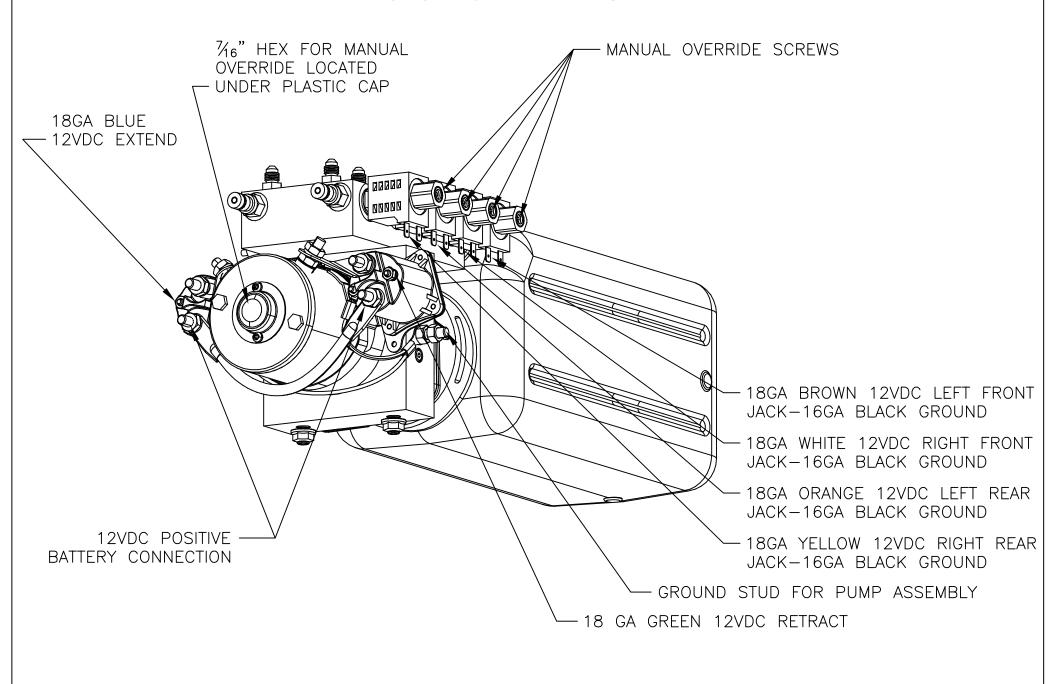


Francis 55169 COUNTY ROAD 3	L#L	REVISIONS	BY:	DATE:	UNLESS OTHERWISE	TITLE USED ON:	
Equalizer SS169 COUNTY ROAD 3					SPECIFIED: TOLERANCES:	4 FUNC. BIROT. PUMP ASSEMBLY JAYCO/EN	11EGRA
NOTICE - This drawing, including principles of design, is the					.XXX ± 0.010	SIZE SCALE MATERIAL A 1. 1 A S NOTED	
property of Days Corporation, Elkhart, Indiana, with the					.XX ± 0.010 .X ± 0.030	DRW BY: DATE: PART NAME:	
agreement that it is not to be reproduced, copied, or loaned in any manner that may constitute a detriment directly or					ANG. ± 1/2*	DRW BY: DATE: PART NAME: SJ 5/9/14 PUMP & MANI 4 FUNC	BIROT ENTEGRA
indirectly to Days Corporation. Acceptance of this will be					REMOVE ALL BURRS AND		REV:
construed as an agreement of the above.					SHARP EDGES .015 MAX	-	45 <u> -</u>

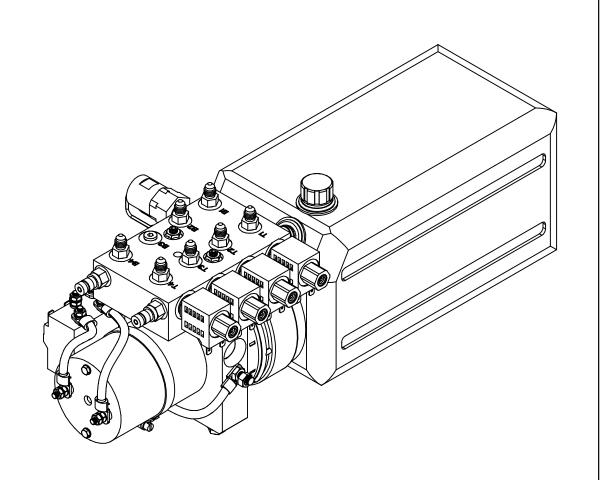
HYDRAULIC HOSE CONNECTIONS 7545 PUMP



7545 PUMP WIRING



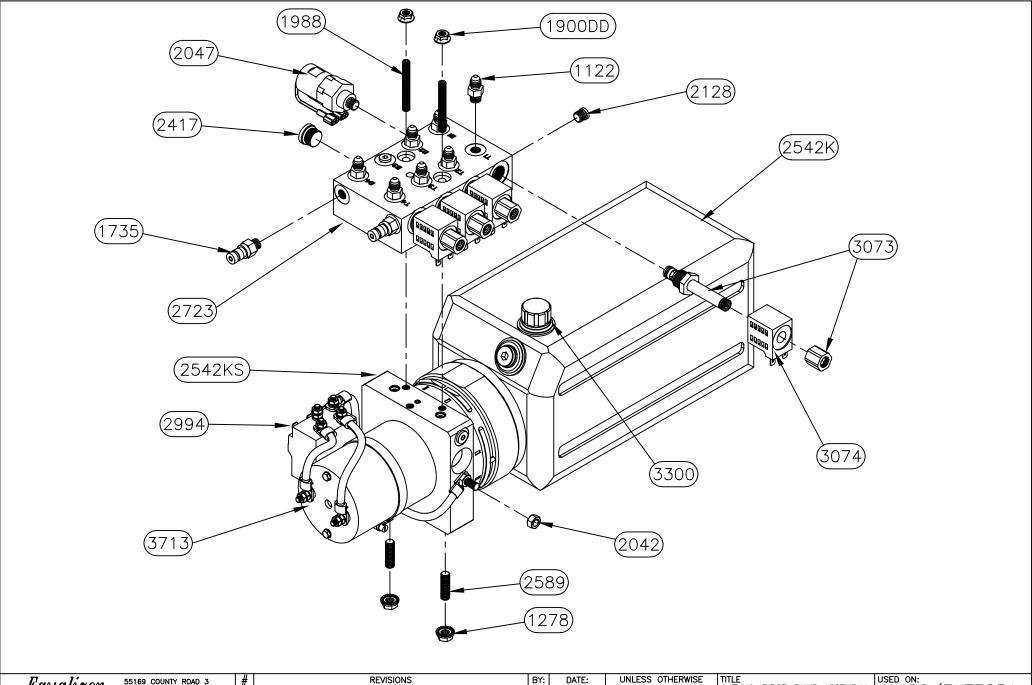
	75 ASIAC DADTO LICT	
DADT!	7545KS PARTS LIST	
PART#	DESCRIPTION	QUAN
	FITTING-#4 OR MALE X #4 JIC	7
1278	NUT-3/8 FLANGE	2
1735	FITTING-DF04-1/4 DIAG. TIP	2
1900DD	<u>'</u>	2
1988	SCREW-5/16-18 X 2 3/4 SOC SET C/P	2
2042	NUT-5/16-18 HEX ZINC	1
2047	SWITCH-PRESSURE SWITCH 1200 PSI	1
2128	PLUG-#4 SOCKET HEAD O-RING	3
2417	PLUG-SOCKET HEAD #8 O-RING	1
2542KS	PUMP-BIROTATE 8 QTKS	1
2589	SCREW-3/8-16 X 1 1/2 CUP PT SSS	2
2723	MANIFOLD-BIROT 4 FUNC. COMPACT	1
3073	VALVE-DELTROL	4
3074	COIL-DELTROL	4
6572C	HARNESS, 10" POWER AND GROUND FEED CONT.	1
6649BR	HARNESS, 5 FUNC PUMP GROUND BIROT	1
6910	HARNESS, 4 FUNC BR 3 IN CONTACTOR	1
2542K	RESERVOIR KIT-2542KS	1
2994	CONTACTOR-REVERSING	1
3330	CAP-FILL-3195KS-3200KS-3201KS	1
3713	MOTOR-2542KS	1
		I



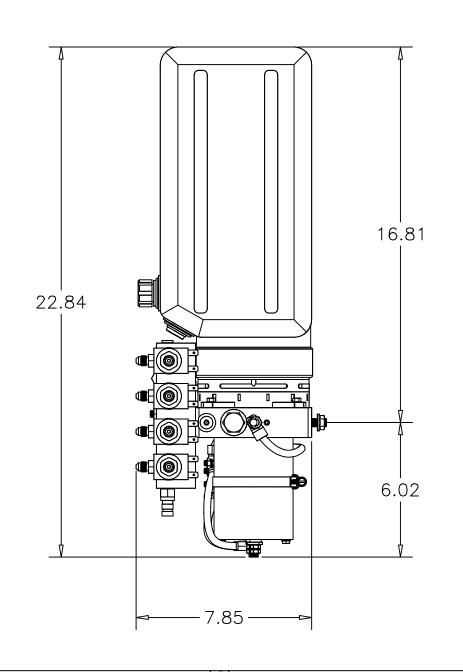
PARTS 2542K, 2994, 3330, & 3713 ARE INCLUDED IN PART 2542KS AS AN ASSEMBLY.

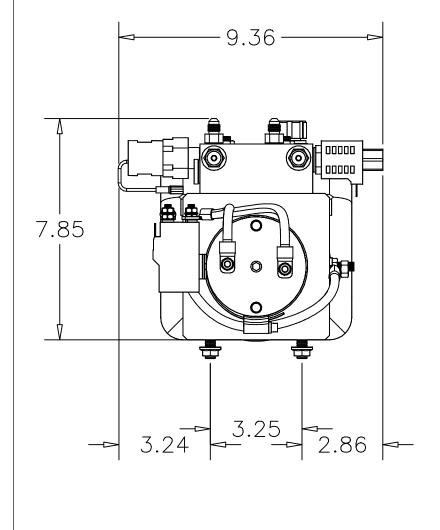
PARTS 6572C, 6649BR, & 6910 ARE NOT SHOWN

FOR INTERIOR 55169 COUNTY ROAD 3	#	REVISIONS	BY:	DATE:	UNLESS OTHERWISE	TITLE	USED ON:
Equalizer 55169 COUNTY ROAD 3 ELKHART, IN 46515					SPECIFIED: TOLERANCES:		MBLY JAYCO/ENTEGRA
•					.XXX ± 0.010	SIZE SCALE MATERIAL	NOTED
NOTICE — This drawing, including principles of design, is the property of Days Corporation, Elkhart, Indiana, with the					.XX ± 0.010	A II. IIA	· · · · · · · · · · · · · · · · · · ·
agreement that it is not to be reproduced, copied, or loaned					.X ± 0.030 ANG. ± 1/2*	DRW BY: DATE: 7/29/29	PART NAME: PUMP & MANI 4 FUNC BIROT ENTEGRA
in any manner that may constitute a detriment directly or indirectly to Days Corporation. Acceptance of this will be					REMOVE ALL BURRS AND		PAGE: DWG NO.: REV:
construed as an agreement of the above.					SHARP EDGES .015 MAX		1 OF 3 P7545KS -



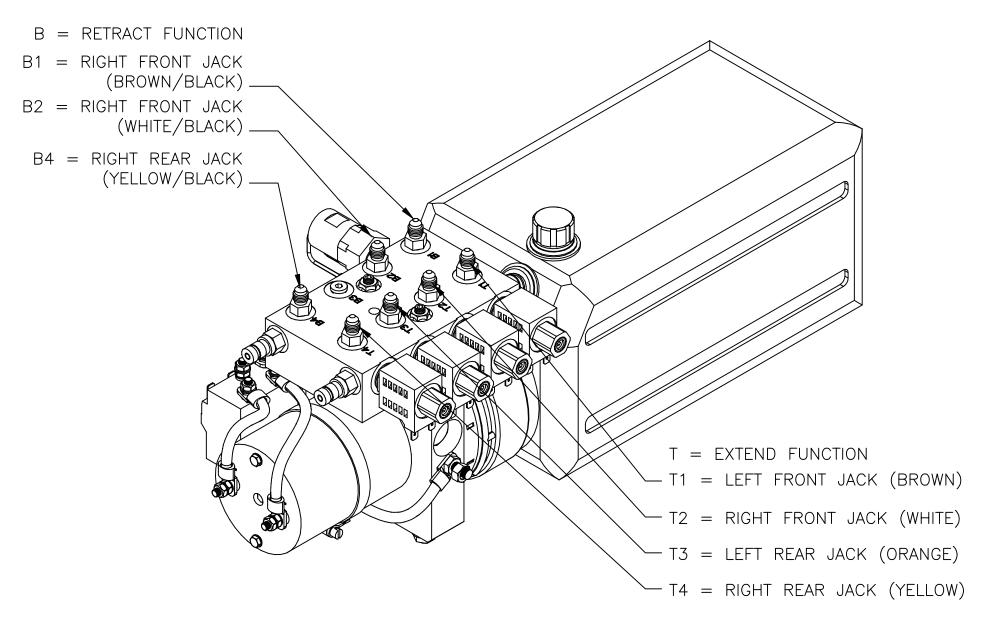
Francisco 55169 COUNTY ROAD 3	L#I	REVISIONS	BY:	DATE:	UNLESS OTHERWISE	TITLE	USED ON:
Equalizer 55169 COUNTY ROAD 3 ELKHART, IN 46515							MBLY JAYCO/ENTEGRA
1	H				TOLERANCES: .XXX ± 0.010	SIZE SCALE MATERIAL	
NOTICE — This drawing, including principles of design, is the	Н				.XX ± 0.010	A 11: 11AS	NOTED
property of Days Corporation, Elkhart, Indiana, with the	\vdash		-		.X ± 0.030	DRW BY: DATE:	PART NAME:
agreement that it is not to be reproduced, copied, or loaned	Ш				ANG. ± 1/2	SJ 7/29/19	PUMP & MANI 4 FUNC BIROT ENTEGRA
in any manner that may constitute a detriment directly or indirectly to Days Corporation. Acceptance of this will be					REMOVE ALL BURRS AND	APP'D BY DATE:	PAGE: DWG NO.: REV:
construed as an agreement of the above.					SHARP EDGES .015 MAX	(- -	2 OF 3 P7545KS -



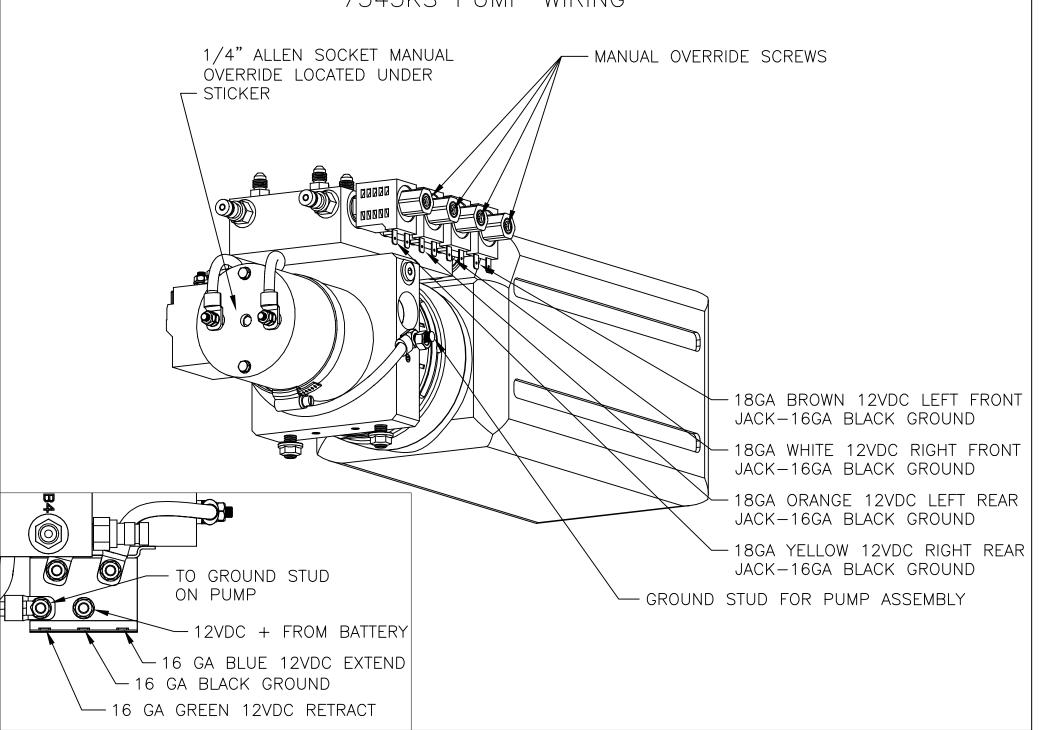


FOR IN 10 FOR 55169 COUNTY ROAD 3	L# J	REVISIONS	BY:	DATE:		TITLE USED ON:	
Equalizer 55169 COUNTY ROAD 3 ELKHART, IN 46515						4 FUNC. BIROT. PUMP ASSEMBLY JAYCO/EI	NIEGRA
1	M				TOLERANCES: .XXX ± 0.010	SIZE SCALE MATERIAL	
NOTICE — This drawing, including principles of design, is the	H				.XX ± 0.010	A 11: 1 AS NOTED	
property of Days Corporation, Elkhart, Indiana, with the agreement that it is not to be reproduced, copied, or loaned	\vdash		\vdash		.x ± 0.030	DRW BY: DATE: PART NAME:	DIDOT FLITFORM
in any manner that may constitute a detriment directly or	$\vdash \vdash$		\vdash		ANG. ± 1/2°	SJ 7/29/19 PUMP & MANI 4 FUNC	
indirectly to Days Corporation. Acceptance of this will be	Ш		Ш		REMOVE ALL BURRS AND		
construed as an agreement of the above.					SHARP EDGES .015 MAX	-	<u>5KS - </u>

HYDRAULIC HOSE CONNECTIONS 7545KS PUMP

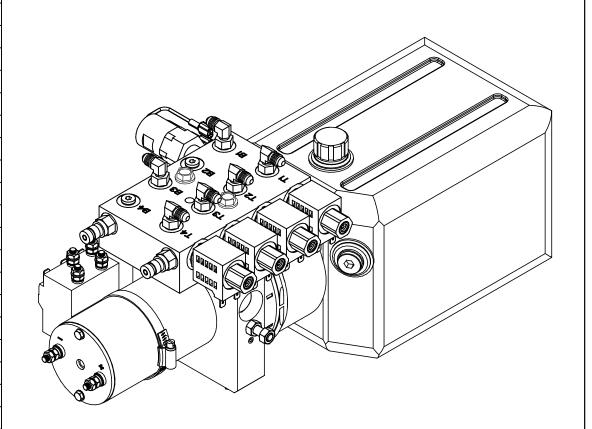


7545KS PUMP WIRING

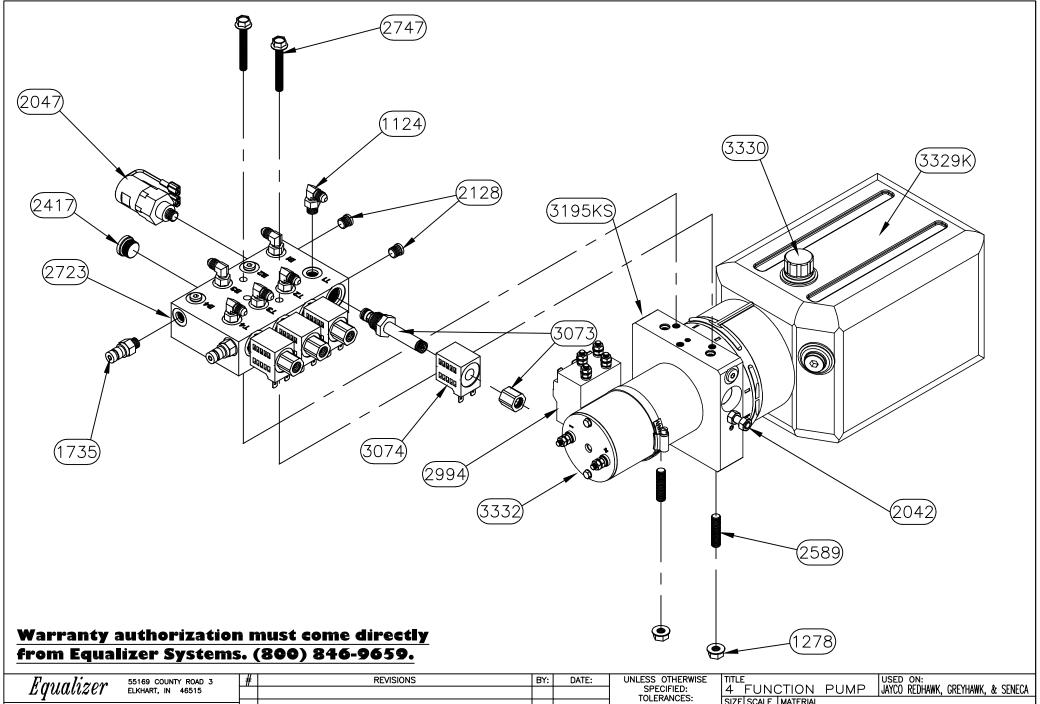


	7948KS PARTS LIST	
PART#	DESCRIPTION	QUAN
1124	FITTING-#4 JIC X #4 OR MALE 90	6
1278	NUT-3/8 FLANGE	2
1735	FITTING-DF04-1/4 DIAG. TIP	2
2042	NUT-5/16-18 HEX ZINC	1
2047	SWITCH-PRESSURE SWITCH 1200 PSI	1
2128	PLUG-#4 SOCKET HEAD O-RING	4
2417	PLUG-#8 SOCKET HEAD O-RING	1
2589	SCREW-3/8-16 X 1 1/2 CUP PT SSS	2
2723	MANIFOLD-BIROT 4 FUNC.	1
2747	BOLT-5/16-18 X 2 1/4 FLANGE	2
3073	VALVE-DELTROL	4
3074	COIL-DELTROL	4
3195KS	PUMP-BR-3" -MOTOR-5 QT-KS	1
	HARNESS, 10" POWER AND GROUND FEED CONTACTOR	1
6649BR	HARNESS, 5 FUNC PUMP GROUND LEAD BIROT	1
6910	HARNESS, 4 FUNC BIROT 3IN/CONTACTOR	1
2994	CONTACTOR-REVERSING	1
3329K	RESERVOIR-KIT-3195KS	1
3330	CAP-FILL-3195KS-3200KS-3201KS	1
3332	MOTOR-3195KS-3200KS-3201KS	1
77	REVISIONS	

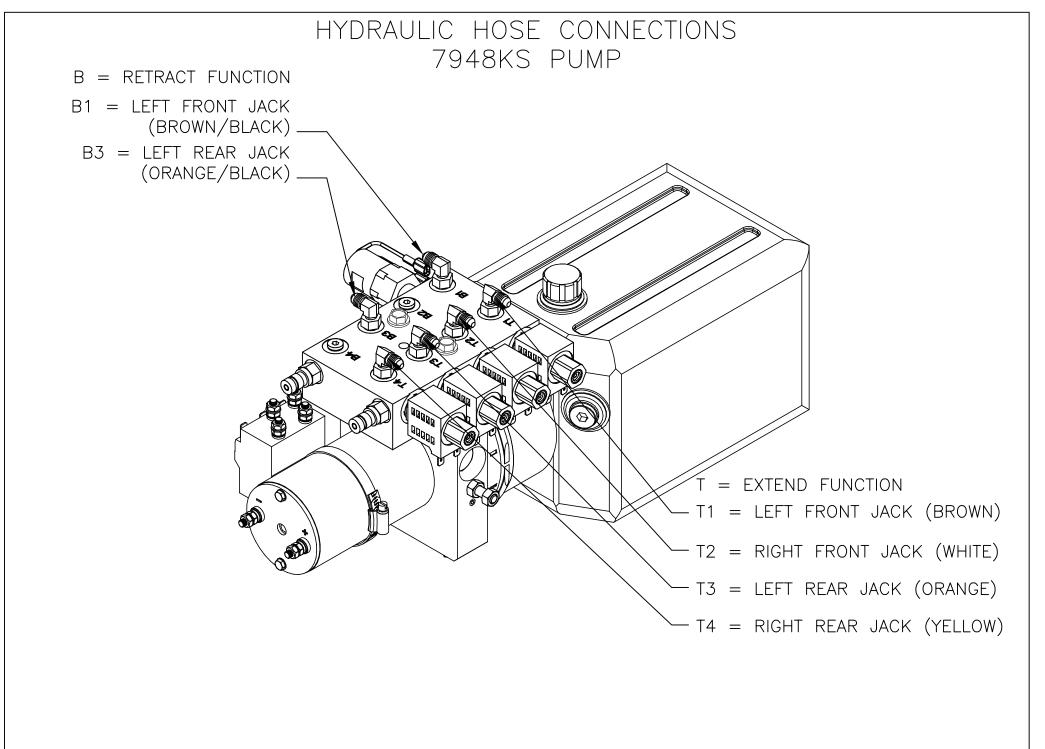
PARTS 2994, 3329K, 3330, & 3332 ARE INCLUDED IN PART 3195KS AS AN ASSEMBLY. THESE NUMBERS WOULD BE USED TO ORDER REPLACEMENT PARTS. HARNESSES 6572C, 6649BR, AND 6910 ARE NOT SHOWN.

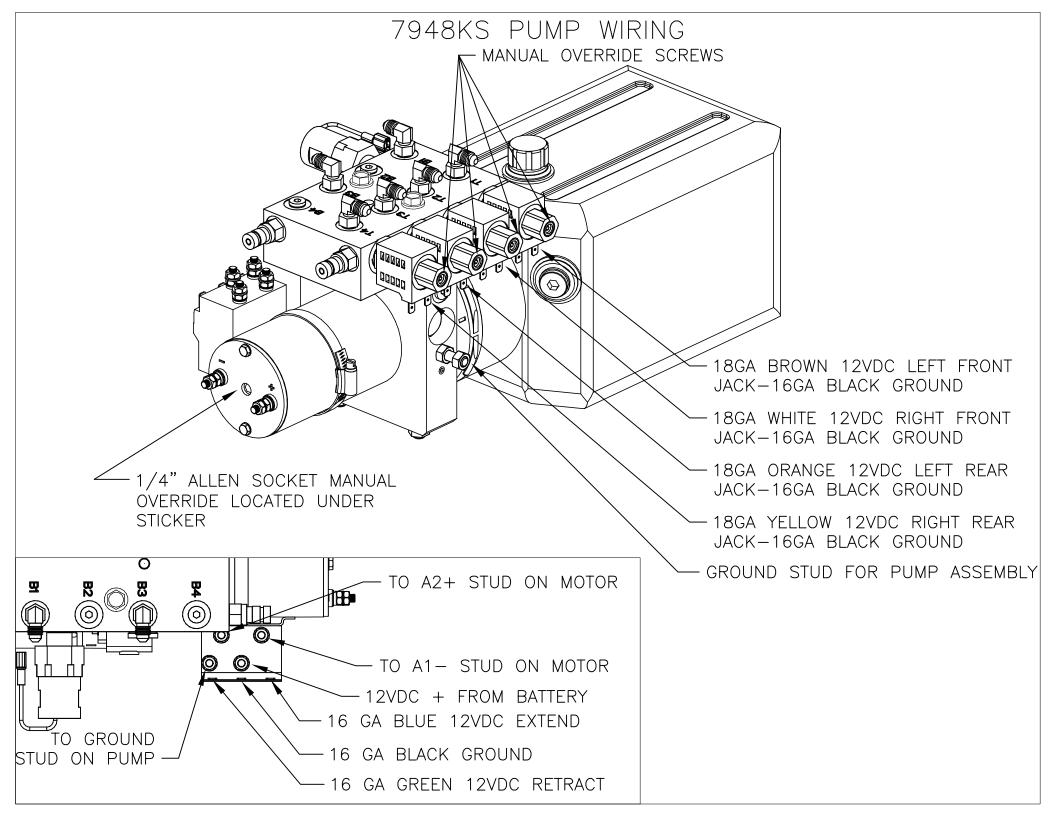


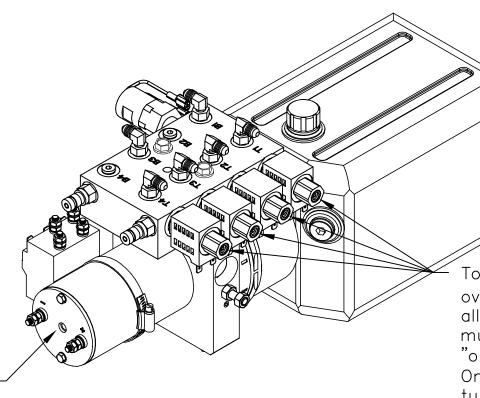
Faa	55169 COUNTY ROAD 3	<u> # </u>	REVISIONS	BY:	DATE:	UNLESS OTHERWISE	TITLE	USED ON:
Lyu	ELKHART, IN 46515					SPECIFIED: TOLERANCES:	4 FUNCTION PUMP	' JAYCO REDHAWK, GREYHAWK, & SENECA
—						XXX ± 0.010	SIZE SCALE MATERIAL	
	s drawing, including principles of design, is the					$1.xx \pm 0.010$	A 1: 1	
	ays Corporation, Elkhart, Indiana, with the	\vdash		-	-	.X ± 0.030	DRW BY: DATE: , P	ART_NAME:
	at it is not to be reproduced, copied, or loaned or that may constitute a detriment directly or					ANG. ± 1/2*	DRW BY: DATE: P/ SJ 5/30/17 P	UMP & MAN 4 FUNC BIROT-KS
	Days Corporation. Acceptance of this will be					REMOVE ALL BURRS AND	APP'D BY DATE:	AGE: DWG NO.: REV:
	an agreement of the above.					SHARP EDGES .015 MAX	- - 1	0F 2 P7948KS -



FOR LO LA COM 55169 COUNTY ROAD 3	L# J	REVISIONS	BY:	DATE:		TITLE		USED ON:
Equalizer SS169 COUNTY ROAD 3 ELKHART, IN 46515					SPECIFIED:		<u>NÇTION PUM</u>	1 □ JAYCO REDHAWK, GREYHAWK, & SENECA
4	M				TOLERANCES: .XXX ± 0.010		LE MATERIAL	
NOTICE — This drawing, including principles of design, is the	Н				$1.xx \pm 0.010$	A 1:	1	
property of Days Corporation, Elkhart, Indiana, with the	\vdash				$.x \pm 0.030$	DRW BY:	DATE:	PART NAME:
agreement that it is not to be reproduced, copied, or loaned in any manner that may constitute a detriment directly or	\vdash				ANG. ± 1/2*	SJ	1 - / /	PUMP & MAN 4 FUNC BIROT-KS
indirectly to Days Corporation. Acceptance of this will be	Ш				REMOVE ALL BURRS AND		DATE:	PAGE: DWG NO.: REV:
construed as an agreement of the above.					SHARP EDGES .015 MAX	-	_	<u> 2 OF 2 P7948KS -</u>





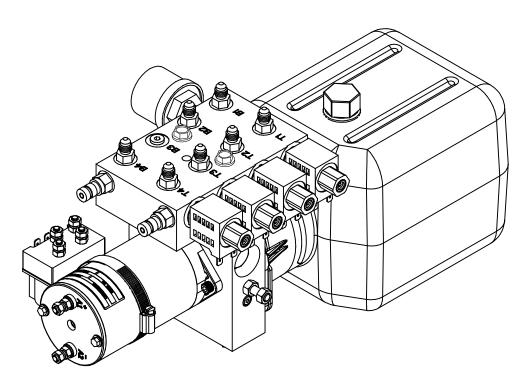


Manual override screw,_ 1/4" allen head, is under this sticker. Using a 2000 rpm minimum drill, retract jacks by turning counter clockwise. To extend, turn screw clockwise. To perform the manual override procedure, using a ½" allen wrench, all set screws must be turned clockwise "open" until they are snug. Once all levelers are retracted, turn all valve screws counter clockwise "closed" until snug.

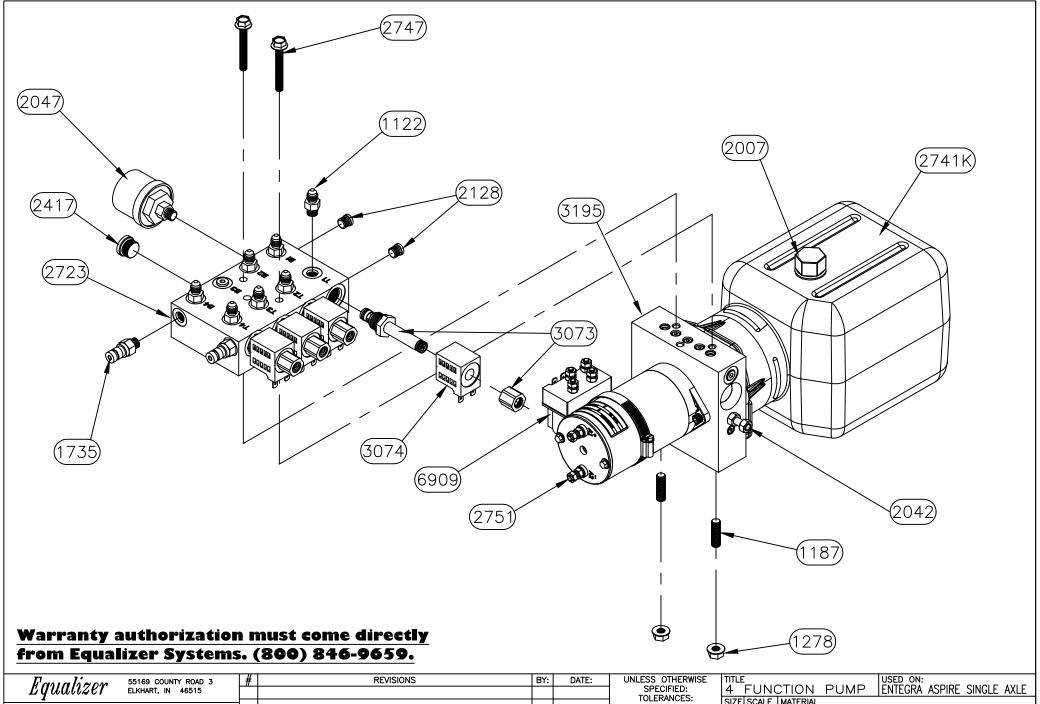
	7953 PARTS LIST	
PART#	DESCRIPTION	QUAN
1122	FITTING-#4 OR MALE X #4 JIC	7
1187	SCREW-3/8-16 X 1 1/4 CUP PT SSS	2
1278	NUT-3/8 FLANGE	2
1735	FITTING-DF04-1/4 DIAG. TIP	2
2042	NUT-5/16-18 HEX ZINC	1
2047	SWITCH-PRESSURE SWITCH 1200 PSI	1
2128	PLUG-#4 SOCKET HEAD O-RING	3
2417	PLUG-#8 SOCKET HEAD O-RING	1
2723	MANIFOLD-BIROT 4 FUNC.	1
2747	BOLT-5/16-18 X 2 1/4 FLANGE	2
3073	VALVE-DELTROL	4
3074	COIL-DELTROL	4
3195	PUMP-BR-3" MOTOR-5 QT	1
6572C	HARNESS, 10" POWER AND GROUND FEED CONTACTOR	1
6649BR	HARNESS, 5 FUNC PUMP GROUND LEAD BIROT	1
6910	HARNESS, 4 FUNC BIROT 3IN/CONTACTOR	1
6911A	HARNESS, PUMP CONTACTOR 3043	1
2007	CAP-MTE BREATHER	1
	RESERVOIR-KIT-5QT (2390, 2142 PUMP)	1
2751	MOTOR-MTE 3 IN BIROT	1
6909	CONTACTOR KIT	1
77	REVISIONS	

PARTS 2007, 2741K, & 2751 ARE INCLUDED IN PART 3195 AS AN ASSEMBLY-PART 6909 IS INCLUDED IN PART 6911A & THESE NUMBERS WOULD BE USED TO ORDER REPLACEMENT PARTS.

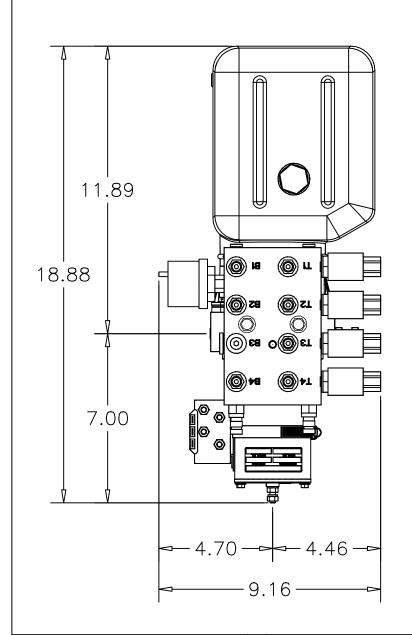
PARTS 6572C, 6649BR, 6910, AND 6911A ARE NOT SHOWN

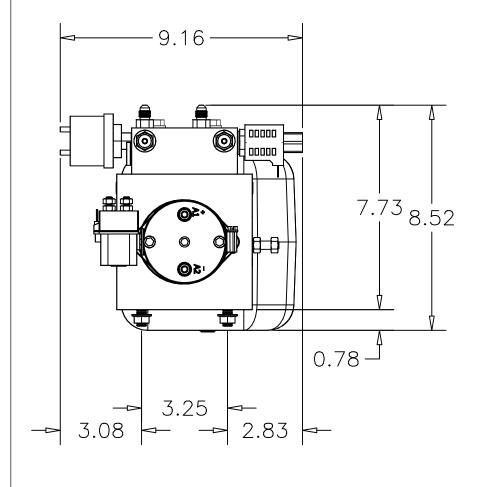


		#BIONIS	DV DATE	UNLESS OTHERWISE	TITLE	USED ON:
Equalizer 55169 COUNTY ROAD 3 ELKHART, IN 46515	# REVI	/ISIONS	BY: DATE:	SPECIFIED:	4 FUNCTION PUM	
Equullate ELKHART, IN 46515				TOLERANCES:		TP ENTEGRA ASPIRE SINGLE AXLE
-				.XXX ± 0.010	SIZE SCALE MATERIAL	
NOTICE — This drawing, including principles of design, is the				$.XX \pm 0.010$	A 1: 1 — — —	
property of Days Corporation, Elkhart, Indiana, with the				$.X \pm 0.030$	DRW BY: DATE: SJ 2/17/15	PART NAME:
agreement that it is not to be reproduced, copied, or loaned in any manner that may constitute a detriment directly or				ANG. ± 1/2*	SJ 2/17/15	PUMP & MAN 4 FUNC BIROT 3 IN-JAYCO
indirectly to Days Corporation. Acceptance of this will be				REMOVE ALL BURRS AND	APP'D BY DATE:	PAGE: DWG NO.: REV:
construed as an agreement of the above.				SHARP EDGES .015 MAX	- -	11 OF 2 P7953 -

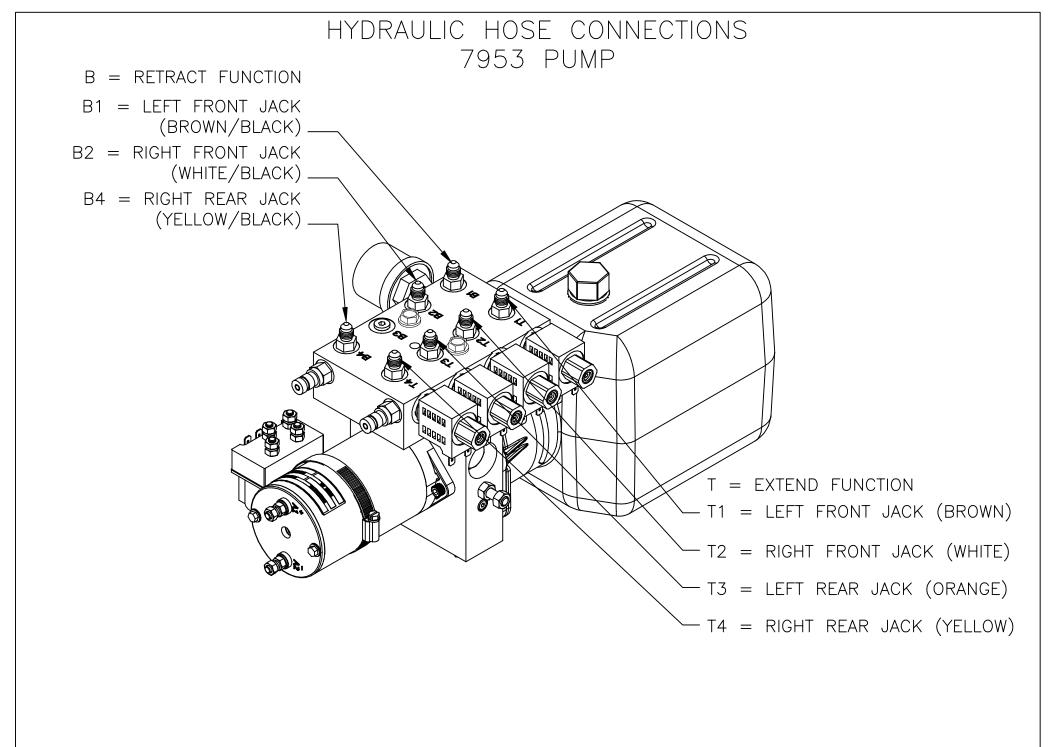


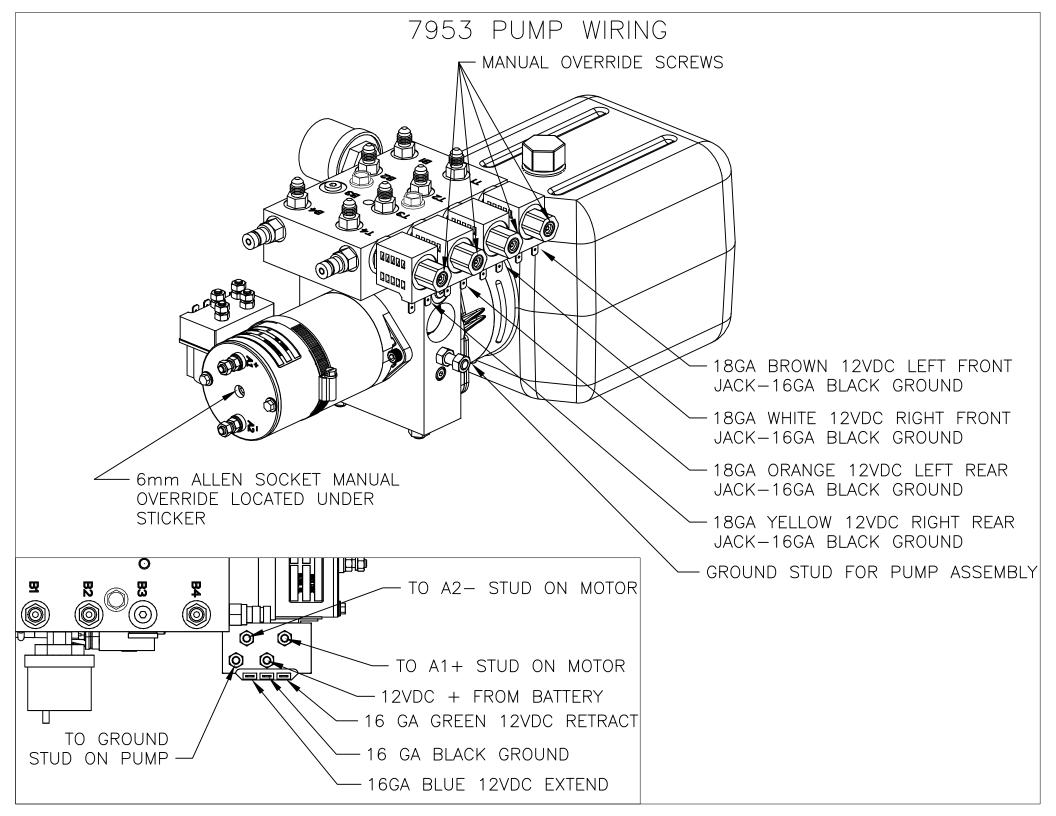
FOR LO LA COM 55169 COUNTY ROAD 3	L# J	REVISIONS	BY:	DATE:		TITLE		USED ON:
Equalizer SST69 COUNTY ROAD 3					SPECIFIED:		<u>INCTION PUN</u>	1P ENTEGRA ASPIRE SINGLE AXLE
*	П				TOLERANCES: .XXX ± 0.010		ALE MATERIAL	
NOTICE — This drawing, including principles of design, is the	Н				.xx ± 0.010	A 1:	1	
property of Days Corporation, Elkhart, Indiana, with the	\vdash				.X ± 0.030	DRW BY:		PART NAME:
agreement that it is not to be reproduced, copied, or loaned in any manner that may constitute a detriment directly or	\vdash				ANG. ± 1/2*	SJ		PUMP & MAN 4 FUNC BIROT 3 IN-JAYCO
indirectly to Days Corporation. Acceptance of this will be	Ш				REMOVE ALL BURRS AND		Y DATE:	PAGE: DWG_NO.: REV:
construed as an agreement of the above.					SHARP EDGES .015 MAX	_	_	2 OF 2 P7953 -

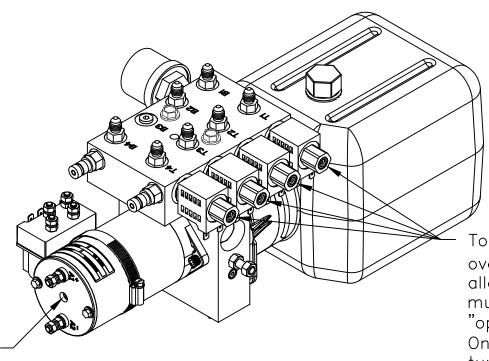




L'and L'AND 55169 COUNTY ROAD 3	#	REVISIONS	BY:	DATE:		TITLE	USED ON:
Equalizer 55169 COUNTY ROAD 3 ELKHART, IN 46515					TO FRANCES	4 FUNCTION PUMP	ENTEGRA ASPIRE SINGLE AXLE
	M				TOLERANCES: .XXX ± 0.010	SIZE SCALE MATERIAL	
NOTICE — This drawing, including principles of design, is the	Н				.XX ± 0.010	A 1: 1 — —	
property of Days Corporation, Elkhart, Indiana, with the agreement that it is not to be reproduced, copied, or loaned	Н		Н		± 0.000		RT NAME:
in any manner that may constitute a detriment directly or	\vdash		Н		1 7.110 1/2		MP & MAN 4 FUNC BIROT 3 IN-JAYCO
indirectly to Days Corporation. Acceptance of this will be	Ш		\sqcup		REMOVE ALL BURRS AND		GE: DWG_NO.: REV:
construed as an agreement of the above.					SHARP EDGES .015 MAX	<u> </u>	0F 3 P 7 9 5 3 -





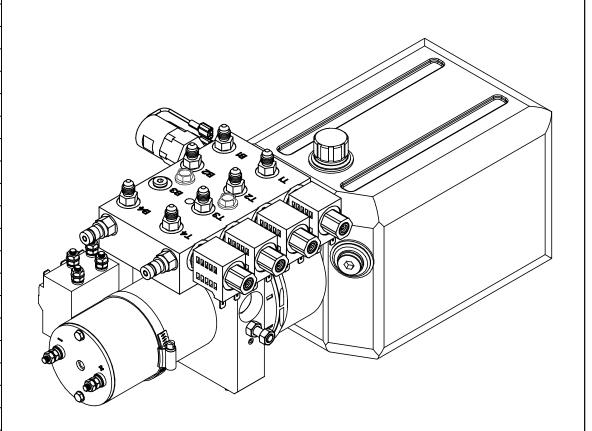


Manual override screw,__6mm allen head, is under this sticker. Using a 2000 rpm minimum drill, retract jacks by turning counter clockwise. To extend, turn screw clockwise.

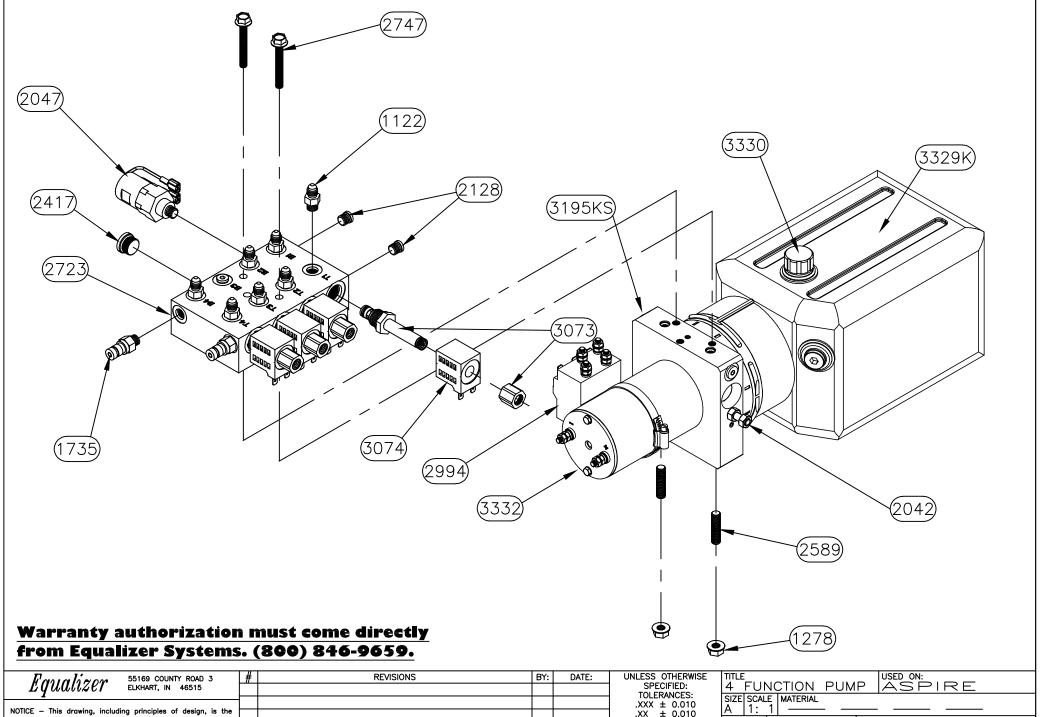
To perform the manual override procedure, using a 1 allen wrench, all set screws must be turned clockwise open until they are snug. Once all levelers are retracted, turn all valve screws counter clockwise closed until snug.

	7953KS PARTS LIST	
PART#	DESCRIPTION	QUAN
1122	FITTING-#4 OR MALE X #4 JIC	7
1278	NUT-3/8 FLANGE	2
1735	FITTING-DF04-1/4 DIAG. TIP	2
2042	NUT-5/16-18 HEX ZINC	1
2047	SWITCH-PRESSURE SWITCH 1200 PSI	1
2128	PLUG-#4 SOCKET HEAD O-RING	4
2417	PLUG-#8 SOCKET HEAD O-RING	1
2589	SCREW-3/8-16 X 1 1/2 CUP PT SSS	2
2723	MANIFOLD-BIROT 4 FUNC.	1
2747	BOLT-5/16-18 X 2 1/4 FLANGE	2
3073	VALVE-DELTROL	4
3074	COIL-DELTROL	4
3195KS	PUMP-BR-3" -MOTOR-5 QT-KS	1
6572C	HARNESS, 10" POWER AND GROUND FEED CONTACTOR	1
6649BR	HARNESS, 5 FUNC PUMP GROUND LEAD BIROT	1
6910	HARNESS, 4 FUNC BIROT 3IN/CONTACTOR	1
2994	CONTACTOR-REVERSING	1
3329K	RESERVOIR-KIT-3195KS	1
3330	CAP-FILL-3195KS-3200KS-3201KS	1
3332	MOTOR-3195KS-3200KS-3201KS	1
77	REVISIONS	

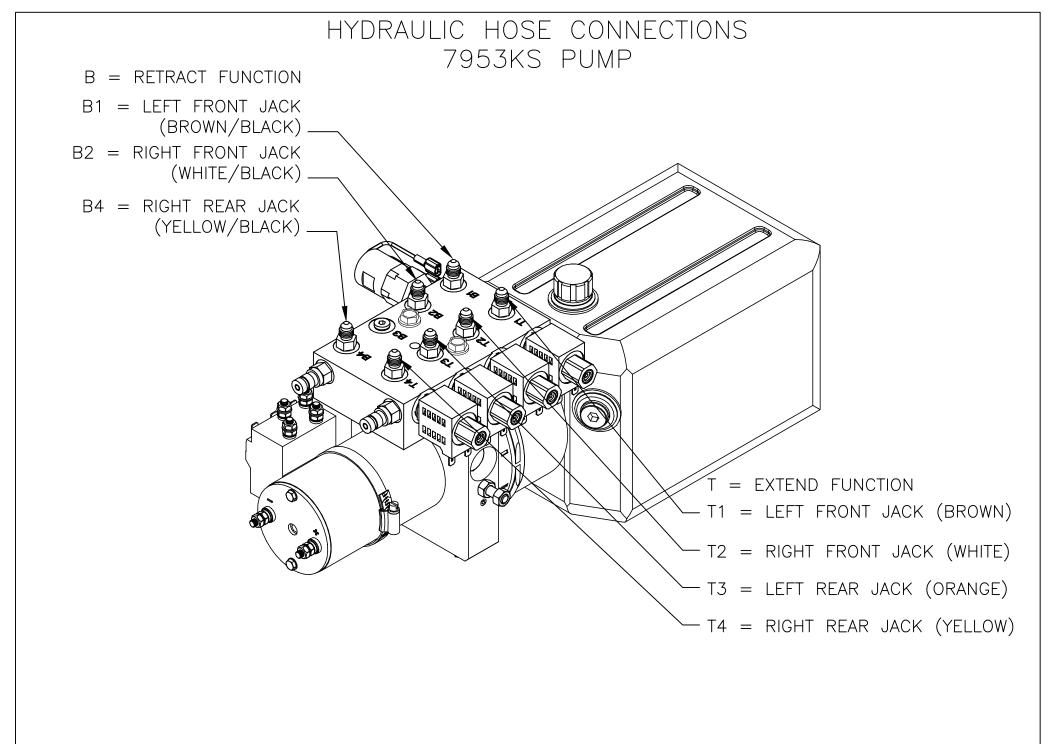
PARTS 2994, 3329K, 3330, & 3332 ARE INCLUDED IN PART 3195KS AS AN ASSEMBLY. THESE NUMBERS WOULD BE USED TO ORDER REPLACEMENT PARTS. HARNESSES 6572C, 6649BR, AND 6910 ARE NOT SHOWN.

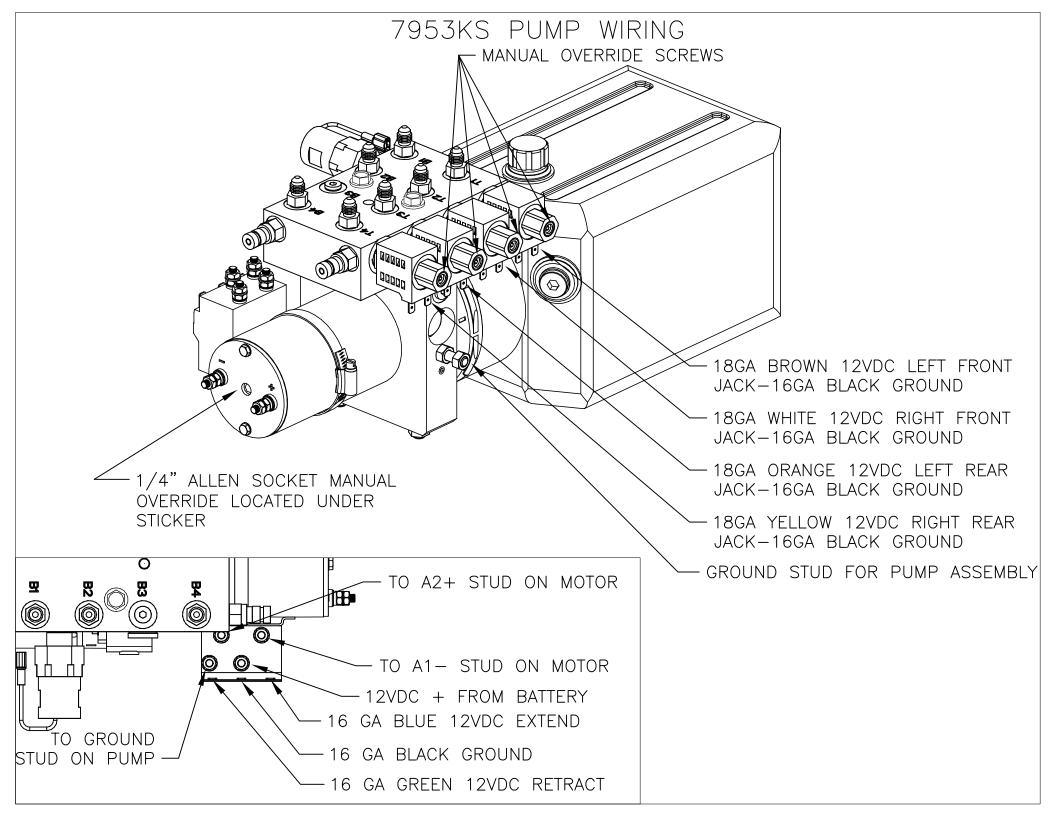


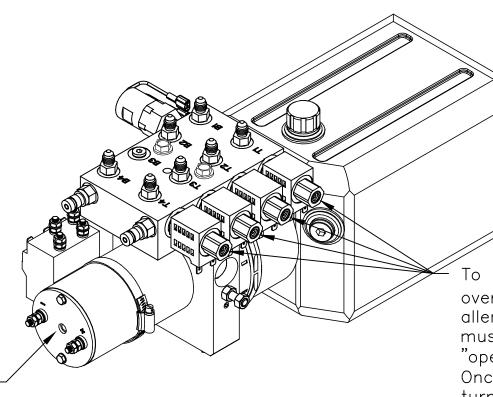
Property is a communication of the country road 3 # REVISIONS BY: DATE: UNLESS OTHERWISE TITI				
	FUNCTION PUMP ASPIRE			
TOLERANCES: SIZ XXX ± 0.010	ZE SCALE MATERIAL			
NOTICE – This drawing, including principles of design, is the $XX \pm 0.010$	A 1: 1 —— —— —— ——			
property of Days Corporation, Elkhart, Indiana, with the X ± 0.030 DR1	RW BY: DATE: PART NAME:			
agreement that it is not to be reproduced, copied, or loaned in any manner that may constitute a detriment directly or	J 6/12/17 PUMP & MAN 4 FUNC BIROT-JAYCO-KS			
Indirectly to Days Corporation. Acceptance of this will be REMOVE ALL BURRS AND APP	PP'D BY DATE: PAGE: DWG NO.: REV:			
construed as an agreement of the above.	- 1 0F 2 P7953KS -			



L'ON IN A COM 55169 COUNTY ROAD 3	L# L	KEVISIONS	D1.	DATE:	ONLESS OTTENWISE	l''''	NIOTION!	D. II. LD TONE
Equalizer S5169 COUNTY ROAD 3 ELKHART, IN 46515					SPECIFIED:	4 FU	NCTION	PUMP ASPIRE
1	-				TOLERANCES:	SIZE SCA	LE MATERIAL	•
NOTICE - This drawing, including principles of design, is the	\vdash				.XXX ± 0.010	A 11.	1	
property of Days Corporation, Elkhart, Indiana, with the					$.XX \pm 0.010$	DDW DV	DATE:	PART NAME:
agreement that it is not to be reproduced, copied, or loaned					= 0.000	DRW BY:	10AIE: 0 /4-	7 IDUMP & MAN A FUNO DIDOT IAVOO I/C
in any manner that may constitute a detriment directly or	\vdash		-		ANG. ± 1/2*	SJ	6/12/17	7 PUMP & MAN 4 FUNC BIROT-JAYCO-KS
indirectly to Days Corporation. Acceptance of this will be					REMOVE ALL BURRS AND		Y DATE:	PAGE: DWG NO.: REV:
construed as an agreement of the above.					SHARP EDGES .015 MAX	l —	I —	2 0F 2 P7953KS -
·								



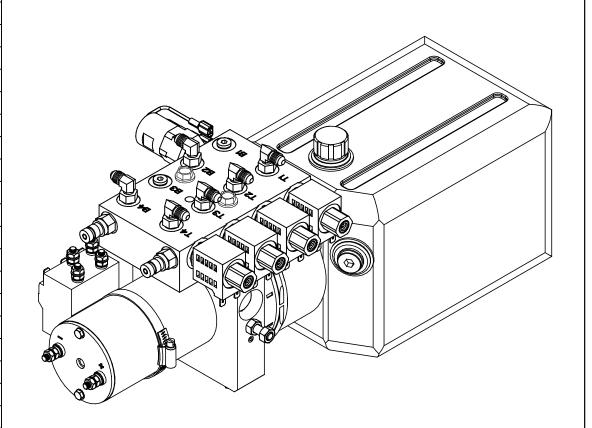




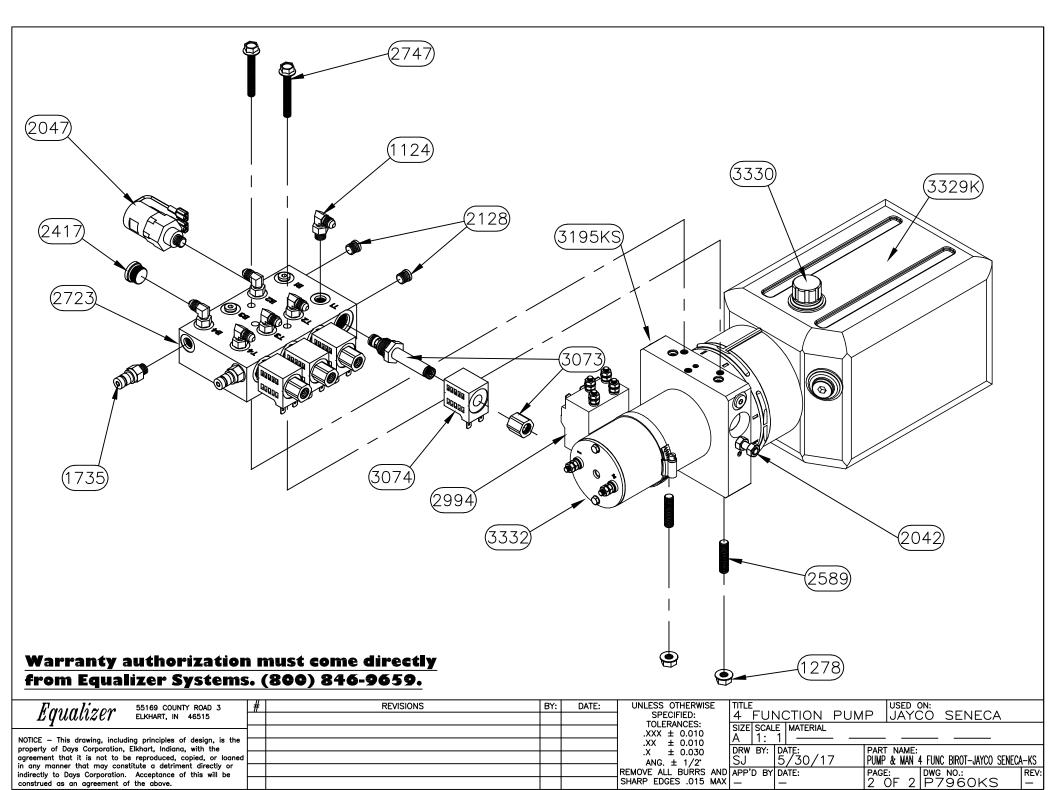
Manual override screw,_ 1/4" allen head, is under this sticker. Using a 2000 rpm minimum drill, retract jacks by turning counter clockwise. To extend, turn screw clockwise. To perform the manual override procedure, using a ½" allen wrench, all set screws must be turned clockwise "open" until they are snug. Once all levelers are retracted, turn all valve screws counter clockwise "closed" until snug.

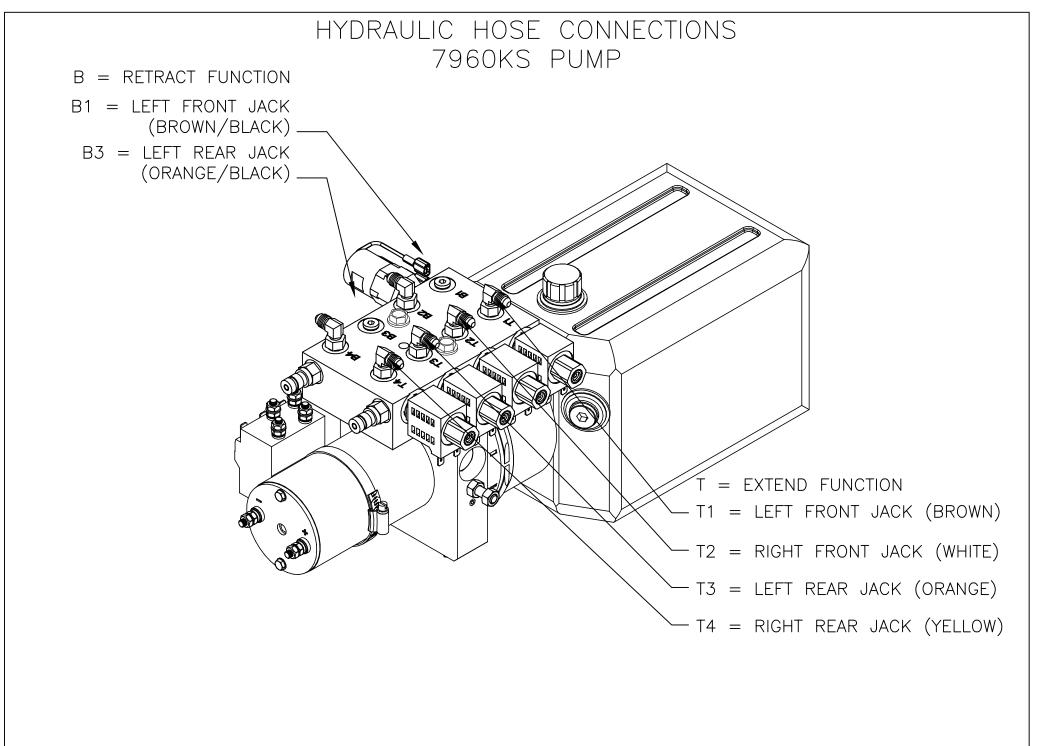
	7960KS PARTS LIST	
PART#	DESCRIPTION	QUAN
1124	FITTING-#4 JIC X #4 OR MALE 90	6
1278	NUT-3/8 FLANGE	2
1735	FITTING-DF04-1/4 DIAG. TIP	2
2042	NUT-5/16-18 HEX ZINC	1
2047	SWITCH-PRESSURE SWITCH 1200 PSI	1
2128	PLUG-#4 SOCKET HEAD O-RING	4
2417	PLUG-#8 SOCKET HEAD O-RING	1
2589	SCREW-3/8-16 X 1 1/2 CUP PT SSS	2
2723	MANIFOLD-BIROT 4 FUNC.	1
2747	BOLT-5/16-18 X 2 1/4 FLANGE	2
3073	VALVE-DELTROL	4
3074	COIL-DELTROL	4
3195KS	PUMP-BR-3" -MOTOR-5 QT-KS	1
	HARNESS, 10" POWER AND GROUND FEED CONTACTOR	1
6649BR	HARNESS, 5 FUNC PUMP GROUND LEAD BIROT	1
6910	HARNESS, 4 FUNC BIROT 3IN/CONTACTOR	1
2994	CONTACTOR-REVERSING	1
3329K	RESERVOIR-KIT-3195KS	1
3330	CAP-FILL-3195KS-3200KS-3201KS	1
3332	MOTOR-3195KS-3200KS-3201KS	1
77	REVISIONS	

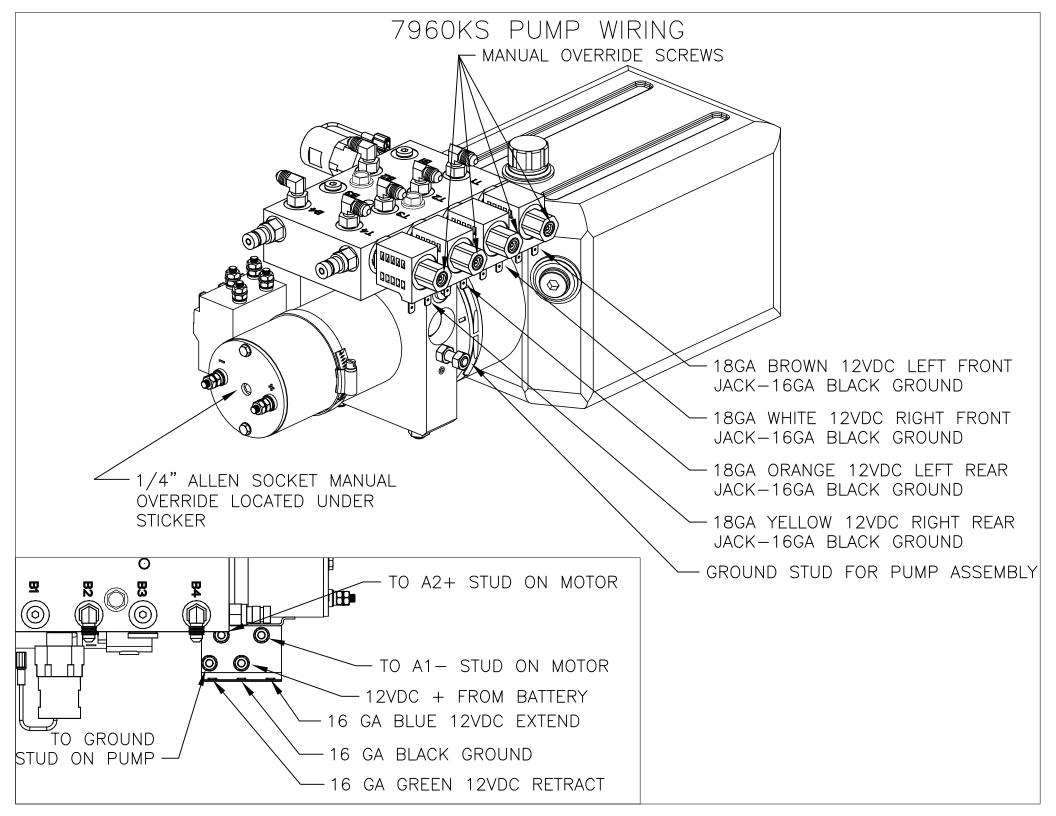
PARTS 2994, 3329K, 3330, & 3332 ARE INCLUDED IN PART 3195KS AS AN ASSEMBLY. THESE NUMBERS WOULD BE USED TO ORDER REPLACEMENT PARTS. HARNESSES 6572C, 6649BR, AND 6910 ARE NOT SHOWN.

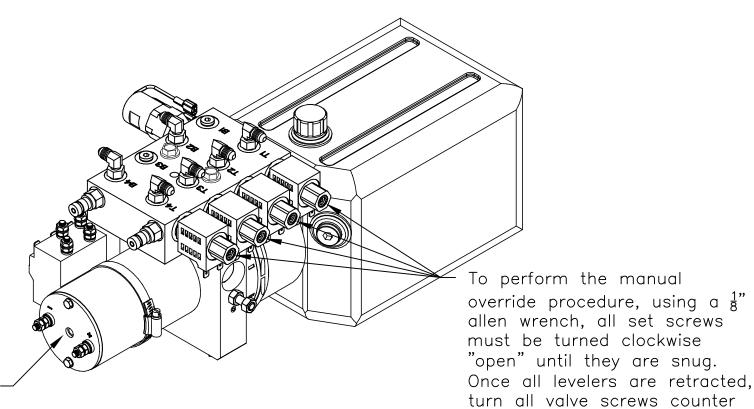


F _{oto I}	alizon	55169 COUNTY ROAD 3	#	REVISIONS		BY:	DATE:		TITLE		USED ON:
L LYU	alızer	ELKHART, IN 46515						TOLEDANIOEO		<u>ICTION PUM</u>	IP JAYCO SENECA
							.XXX ± 0.010	SIZE SCALI	MATERIAL		
		ng principles of design, is the						.XX ± 0.010	A 1:	<u> </u>	
		Elkhart, Indiana, with the reproduced, copied, or loaned	\neg			1 1		.X ± 0.030	DRW BY:	DATE:	PART NAME:
		titute a detriment directly or	-			+					PUMP & MAN 4 FUNC BIROT-JAYCO SENECA-KS
		Acceptance of this will be						REMOVE ALL BURRS AND		DATE:	PAGE: DWG NO.: REV:
construed as an agreement of the above.								SHARP EDGES .015 MAX	_	_	1 0F 2 P7960KS -









clockwise "closed" until snug.

Manual override screw,_
1/4" allen head, is under
this sticker. Using a 2000
rpm minimum drill, retract
jacks by turning counter
clockwise. To extend, turn
screw clockwise.

	7547 PARTS LIST							
ITEM	PART#	DESCRIPTION	QUAN	COLOR CODE	LOCATION			
1	2458	HOSE-3'	1	SEE LAYOUT PER MODEL	SEE LAYOUT PER MODEL			
2	2459	HOSE-4'	1	SEE LAYOUT PER MODEL	SEE LAYOUT PER MODEL			
3	2463	HOSE-8'	1	SEE LAYOUT PER MODEL	SEE LAYOUT PER MODEL			
4	2465	HOSE-10'	1	SEE LAYOUT PER MODEL	SEE LAYOUT PER MODEL			
5	2465	HOSE-10'	1	ORANGE STRIPE/YELLOW STRIPE	BOTTOM OF LR JACK TO BOTTOM OF RR JACK			
6	2484	HOSE-34'	1	YELLOW SOLID	PUMP PORT T4 TO TOP OF RR JACK			
7	2486	HOSE-36'	1	YELLOW STRIPE	PUMP PORT B4 TO BOTTOM OF RR JACK			
8	2486	HOSE-36'	1	ORANGE SOLID	PUMP PORT T3 TO TOP OF LR JACK			


NOTE:

For the Cornerstone models, the front hoses are reversed in colors and locations since the pump is mounted on the passenger side.

See "Sheet 2" for Aspire and Anthem

See "Sheet 3" for Cornerstone

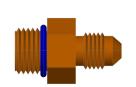
				REQI	QUIRED JACK FITTINGS
IT	ЕМ	PART#	DESCRIPTION	QUAN	
	9	1124	FITTING-#4 JIC X #4 OR MALE 90	5	
	10	1190	FITTING-#4 X #4 JIC SWIVEL 90	2	
	11	3216	FITTING-RESTRICTOR #6 X #4-055" ORIFICE	4	



1124 FITTING



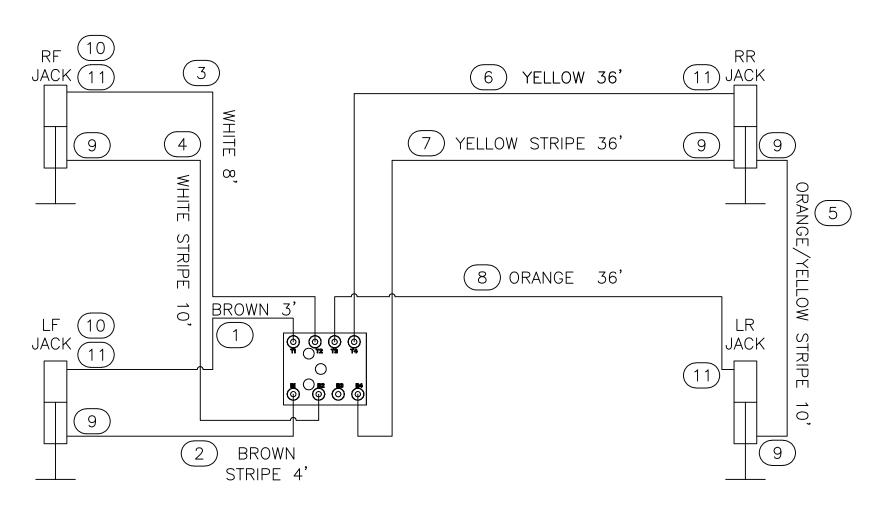
1190 FITTING



3216 FITTING

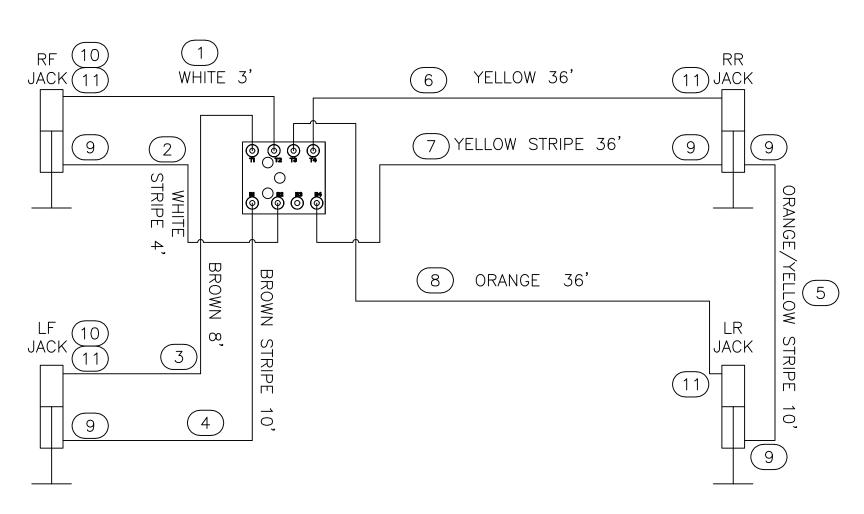
Warranty authorization must come directly from Equalizer Systems. (800) 846-9659.

TITLE
ENTEGRA HOSE CHART ASPIRE, ANTHEM, CORNERSTONE DATE: UNLESS OTHERWISE REVISIONS 55169 COUNTY ROAD 3 SPECIFIED: PSF08/25/16 ELKHART, IN 46515 TO PAGES 2&3 CHANGES TOLERANCES: SIZE SCALE MATERIAL A 1: 1 Added jack fittings. SJ 5/8/17 $.XXX \pm 0.010$ NOTED NOTICE - This drawing, including principles of design, is the $.XX \pm 0.010$ DRW BY: DATE: SJ 3/2/15 property of Days Corporation, Elkhart, Indiana, with the PART NAME: $.X \pm 0.030$ agreement that it is not to be reproduced, copied, or loaned HOSE KIT-JAYCO 8136A ANG. $\pm 1/2^{\circ}$ in any manner that may constitute a detriment directly or PAGE: DWG NO.: 1 OF 3 P7547 REMOVE ALL BURRS AND APP'D BY DATE: indirectly to Days Corporation. Acceptance of this will be SHARP EDGES .015 MAX construed as an agreement of the above.



ASPIRE-ANTHEM HOSE LAYOUT

Formalia com 55169 COUNTY ROAD 3	#		REVISI	ONS		BY:			TITLE		USED ON:	
Equalizer SS169 COUNTY ROAD 3	Â	ADD	COLOR	&	LENGTH	PSF	08/25/16	TO EDAMOEO		<u>RA HOSE (</u>	CHART ASPIRE, /	<u>anthem</u>
	В		Added jack	fittings.	ı	SJ	5/8/17	.XXX ± 0.010	SIZE SCA A 1:	LE MATERIAL	NOTED	
NOTICE — This drawing, including principles of design, is the property of Days Corporation, Elkhart, Indiana, with the								.XX ± 0.010	DRW BY:	IDATE:	PART NAME:	
agreement that it is not to be reproduced, copied, or loaned								.X ± 0.030 ANG. ± 1/2*	SJ	3/2/15	HOSE KIT-JAY	CO 8136A
in any manner that may constitute a detriment directly or indirectly to Days Corporation. Acceptance of this will be								REMOVE ALL BURRS AND	APP'D BY		PAGE: DWG NO.:	REV:
construed as an agreement of the above.								SHARP EDGES .015 MAX	_	_	2 OF 3 P754	ŀ7 В



CORNERSTONE HOSE LAYOUT

Formalizary 55169 COUNTY ROAD 3	#	REVISIONS	BY:			TITLE	D4 11005 0114DT	USED ON:	
Equalizer Soles County Road 3 ELKHART, IN 46515	Α	ADD COLOR & LENGTH	PSF	08/25/16	TO! FDANIOFO		RA HOSE CHART	CORNERS	IONE
NOTICE - This drawing, including principles of design, is the	В	Added jack fittings.	SJ	5/8/17	.XXX ± 0.010	ISIZE ISCAI IA 11:	LE MATERIAL N	OTED	
property of Days Corporation, Elkhart, Indiana, with the			_		.XX ± 0.010 .X ± 0.030	DRW BY:	DATE: PA	RT NAME:	
agreement that it is not to be reproduced, copied, or loaned in any manner that may constitute a detriment directly or	-		+		ANG. ± 1/2*			<u>OSE KIT-JAYCO</u>	
indirectly to Days Corporation. Acceptance of this will be			+		REMOVE ALL BURRS AND SHARP EDGES .015 MAX			GE: DWG NO.: OF 3 P7547	7 REV:
construed as an agreement of the above.					SHARP EDGES .UIS MAX	_	1- 13	OF 3 P7547	, IR I

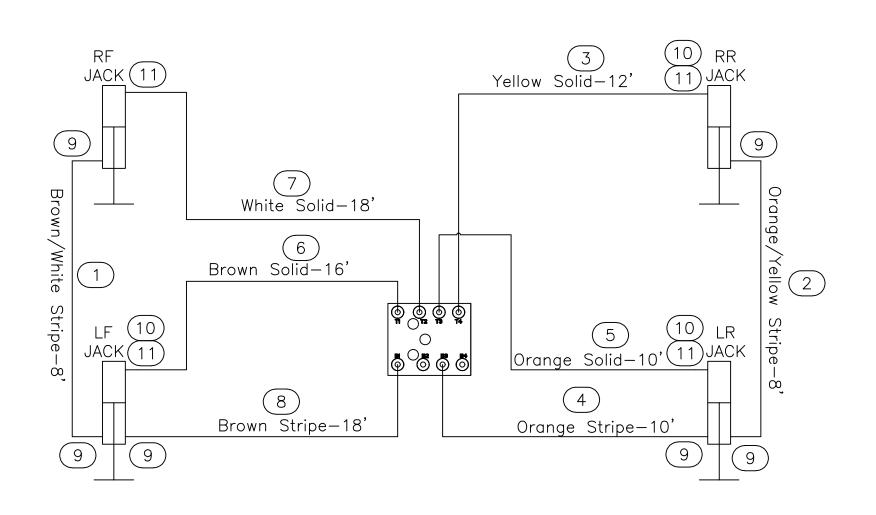
	7952 PARTS LIST								
ITEM	PART#	DESCRIPTION	QUAN	COLOR CODE	LOCATION				
1	2463	HOSE-8'	1	BROWN STRIPE/WHITE STRIPE	BOTTOM OF LF JACK TO BOTTOM OF RF JACK				
2	2463	HOSE-8'	1	ORANGE STRIPE/YELLOW STRIPE	BOTTOM OF LR JACK TO BOTTOM OF RR JACK				
3	2467	HOSE-12'	1	YELLOW SOLID	PUMP PORT T4 TO TOP OF RR JACK				
4	2465	HOSE-10'	1	ORANGE STRIPE	PUMP PORT B3 TO BOTTOM OF LR JACK				
5	2465	HOSE-10'	1	ORANGE SOLID	PUMP PORT T3 TO TOP OF LR JACK				
6	2471	HOSE-16'	1	BROWN SOLID	PUMP PORT T1 TO TOP OF LF JACK				
7	2473	HOSE-18'	1	WHITE SOLID	PUMP PORT T2 TO TOP OF RF JACK				
8	2473	HOSE-18'	1	BROWN STRIPE	PUMP PORT B1 TO BOTTOM OF LF JACK				

REQUIRED	JACK	FITTINGS

ITEM	PART#	DESCRIPTION	QUAN
9	1124	FITTING-#4 JIC X #4 OR MALE 90	6
10	1190	FITTING-#4 X #4 JIC SWIVEL 90	3
11	1403	FITTING-RESTRICTOR #6 X #4-042" ORIFICE	4



L'and l'acom 55169 COUNTY ROAD 3	[#]	REVISIONS	BY:	DATE:		TITLE		USED ON:
Equalizer 55169 COUNTY ROAD 3 ELKHART, IN 46515	Α	Added fittings and hose descriptons on sheet 2.	SJ	5/8/17				RT SENECA
	В	Changed hose arrangement & lengths.	SJ	5/26/17	.XXX ± 0.010	SIZE SCA A 1:	LE MATERIAL	NOTED
NOTICE — This drawing, including principles of design, is the property of Days Corporation, Elkhart, Indiana, with the	С	Brown stripe hose was 16'.	SJ	5/26/17	.XX ± 0.010	DRW BY:	IDATE:	PART NAME:
agreement that it is not to be reproduced, copied, or loaned					.X ± 0.030 ANG. ± 1/2*	ISJ BI.	12/10/14	HOSE KIT-JAYCO 8736A
in any manner that may constitute a detriment directly or indirectly to Days Corporation. Acceptance of this will be					REMOVE ALL BURRS AND	APP'D BY		PAGE: DWG NO.: REV:
construed as an agreement of the above.					SHARP EDGES .015 MAX	_	_	1 0F 2 P7952 C

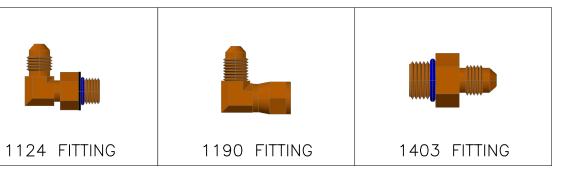


FORM OF THE STATE OF STATE OF THE STATE OF T	#	REVISIONS	BY:	DATE:	UNLESS OTHERWISE	TITLE	USED ON:
Equalizer S5169 COUNTY ROAD 3 ELKHART, IN 46515	Α	Added fittings and hose descriptons on sheet 2.	SJ	5/8/17	SPECIFIED: TOLERANCES:	JAYCO HOSE CHA	RT SENECA
	В	Changed hose arrangement & lengths.	SJ	5/26/17	.XXX ± 0.010	SIZE SCALE MATERIAL A 1: 1 A	NOTED
NOTICE — This drawing, including principles of design, is the property of Days Corporation, Elkhart, Indiana, with the	С	Brown stripe hose was 16'.	SJ	5/26/17	.XX ± 0.010	DRW BY: DATE:	PART NAME:
agreement that it is not to be reproduced, copied, or loaned					.X ± 0.030 ANG. ± 1/2*	SJ 12/10/14	HÖSE KIT-JAYCO 8736A
in any manner that may constitute a detriment directly or indirectly to Days Corporation. Acceptance of this will be					REMOVE ALL BURRS AND	APP'D BY DATE:	DACE: DWC NO : DEV
construed as an agreement of the above.					SHARP EDGES .015 MAX	[-	2 OF 2 P 7952 C

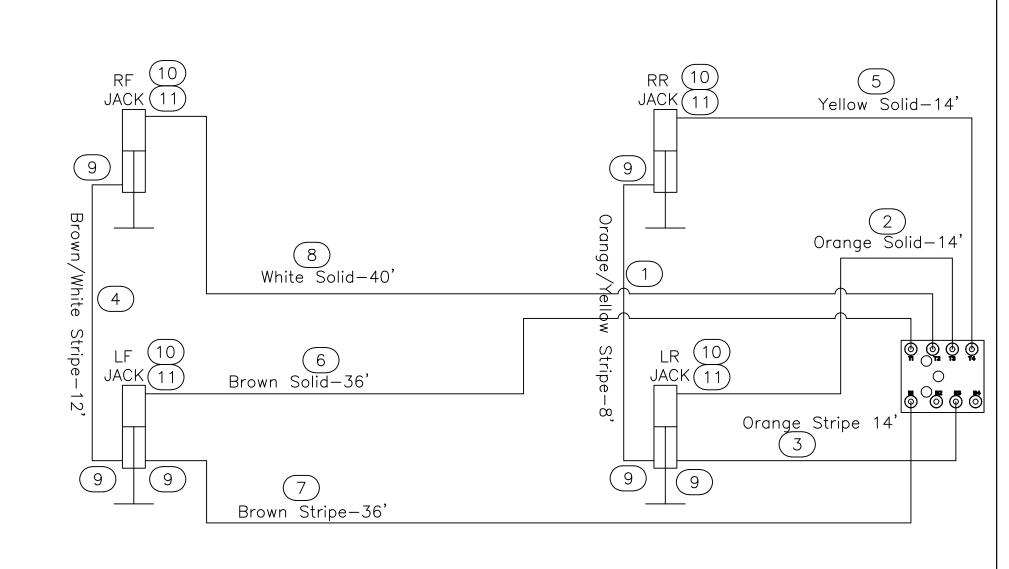
	70091 PARTS LIST								
ITEM	PART#	DESCRIPTION	QUAN	COLOR CODE	LOCATION				
1	2463	HOSE-8'	1	ORANGE STRIPE/YELLOW STRIPE	BOTTOM OF LR JACK TO BOTTOM OF RR JACK				
2	2469	HOSE-14'	1	ORANGE SOLID	PUMP PORT T3 TO TOP OF LR JACK				
3	2469	HOSE-14'	1	ORANGE STRIPE	PUMP PORT B3 TO BOTTOM OF LR JACK				
4	2467	HOSE-12'	1	BROWN STRIPE/WHITE STRIPE	BOTTOM OF LF JACK TO BOTTOM OF RF JACK				
5	2469	HOSE-14'	1	YELLOW SOLID	PUMP PORT T4 TO TOP OF RR JACK				
6	2486	HOSE-36'	1	BROWN SOLID	PUMP PORT T1 TO TOP OF LF JACK				
7	2486	HOSE-36'	1	BROWN STRIPE	PUMP PORT B1 TO BOTTOM OF LF JACK				
8	2490	HOSE-40'	1	WHITE SOLID	PUMP PORT T2 TO TOP OF RF JACK				

REQUIRED	JACK	FITTINGS

ITEM	PART#	DESCRIPTION	QUAN
9	1124	FITTING-#4 JIC X #4 OR MALE 90	6
10	1190	FITTING-#4 X #4 JIC SWIVEL 90	4
11	1403	FITTING-RESTRICTOR #6 X #4-042" ORIFICE	4



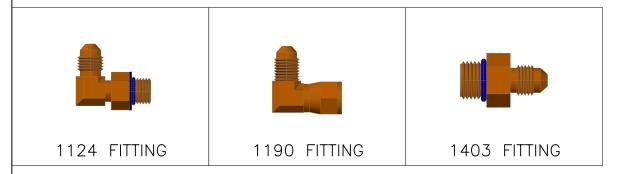
Francisco 55169 COUNTY ROAD 3	T#	REVISIONS	BY:	DATE:	UNLESS OTHERWISE	TITLE		USED ON:
Equalizer 55169 COUNTY ROAD 3 ELKHART, IN 46515	A	Changed hose 4 from 10' to 12'	SJ	1/23/18				RT PRECEPT/EMBLEM
	В	ORA. & ORA. STRP were 8', WHITE was 32', BRN & BRN STRP were 30'	SJ	3/21/18	.XXX ± 0.010	SIZE SCA A 1:	LE MATERIAL	NOTED
NOTICE — This drawing, including principles of design, is the property of Days Corporation, Elkhart, Indiana, with the	С	Changed WHITE SOLID from 34' to 36'	SJ	8/26/19	.XX ± 0.010	DRW BY:	IDATE:	PART NAME:
agreement that it is not to be reproduced, copied, or loane	ı D	All hoses except the crossovers increased by 4'	SJ	10/28/20	.X ± 0.030 ANG. ± 1/2*		9/22/17	HOSE KIT-JAYCO PRECEPT/EMBLEM 242-252WB
in any manner that may constitute a detriment directly or indirectly to Days Corporation. Acceptance of this will be					REMOVE ALL BURRS AND	APP'D BY		PAGE: DWG NO.: REV:
construed as an agreement of the above.					SHARP EDGES .015 MAX	_	_	1 0F 2 P70091 D



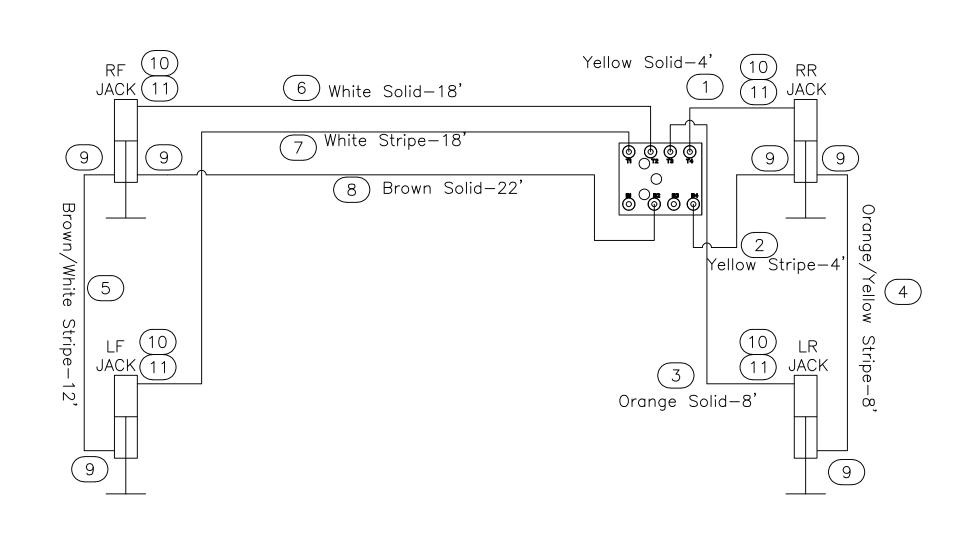
Formalia on 55169 COUNTY ROAD 3	#	REVISIONS	BY:	DATE:		TITLE		USED ON:
Equalizer 55169 COUNTY ROAD 3 ELKHART, IN 46515	Α	Changed hose 4 from 10' to 12'	SJ	1/23/18	TOLEDANIOEO		<u>HOSE CHA</u>	RT PRECEPT/EMBLEM
	В	ORA. & ORA. STRP were 8', WHITE was 32', BRN & BRN STRP were 30'	SJ	3/21/18	.XXX ± 0.010	SIZE SCAI	LE MATERIAL	NOTED
NOTICE — This drawing, including principles of design, is the property of Days Corporation, Elkhart, Indiana, with the	C	Changed WHITE SOLID from 34' to 36'	SJ	8/26/19	.XX ± 0.010	DRW BY:	IDATE:	I PART NAME:
agreement that it is not to be reproduced, copied, or loaned	О	All hoses except the crossovers increased by 4'	SJ	10/28/20	.X ± 0.030 ANG. ± 1/2°	SJ"	9/22/17	HOSE KIT-JAYCO PRECEPT/EMBLEM 242-252WB
in any manner that may constitute a detriment directly or indirectly to Days Corporation. Acceptance of this will be					REMOVE ALL BURRS AND			PAGE: DWG NO.: REV:
construed as an agreement of the above.					SHARP EDGES .015 MAX	_	_	<u> 2 </u>

	70109 PARTS LIST										
ITEM	PART#	DESCRIPTION	QUAN	COLOR CODE	LOCATION						
1	2459	HOSE-4'	1	YELLOW SOLID	PUMP PORT T4 TO TOP OF RR JACK						
2	2459	HOSE-4'	1	YELLOW STRIPE	PUMP PORT B4 TO BOTTOM OF RR JACK						
3	2463	HOSE-8'	1	ORANGE SOLID	PUMP PORT T3 TO TOP OF LR JACK						
4	2463	HOSE-8'	1	ORANGE STRIPE/YELLOW STRIPE	BOTTOM OF LR JACK TO BOTTOM OF RR JACK						
5	2467	HOSE-12'	1	BROWN STRIPE/WHITE STRIPE	BOTTOM OF LF JACK TO BOTTOM OF RF JACK						
6	2473	HOSE-18'	1	WHITE SOLID	PUMP PORT T2 TO TOP OF RF JACK						
7	2473	HOSE-18'	1	WHITE STRIPE	PUMP PORT B2 TO BOTTOM OF RF JACK						
8	2476	HOSE-22'	1	BROWN SOLID	PUMP PORT T1 TO TOP OF LF JACK						

	REQUIRED JACK FITTINGS									
1										
ITEM	PART#	DESCRIPTION	QUAN							
a	1124	FITTING-#4 JIC X #4 OR MALE 90		1						
		" "	\perp	_						
10	1190	FITTING-#4 X #4 JIC SWIVEL 90	4							
14		" "	+	1						
11	1403	FITTING-RESTRICTOR #6 X #4-042" ORIFICE	4							



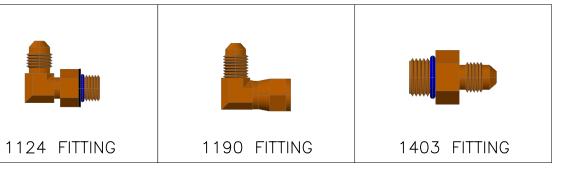
Formula Road 55169 COUNTY ROAD 3	#	REVISIONS	BY:	DATE:	UNLESS OTHERWISE	TITLE USED ON:
Equalizer SS169 COUNTY ROAD 3 ELKHART, IN 46515	A	Brown Solid changes from 20' to 22'	SJ	10/4/19	SPECIFIED: TOLERANCES:	JAYCO HOSE CHART ALANTE
NOTICE - This drawing, including principles of design, is the					.XXX ± 0.010 .XX ± 0.010	SIZE SCALE MATERIAL A 1: 1 A S NOTED
property of Days Corporation, Elkhart, Indiana, with the agreement that it is not to be reproduced, copied, or loaned	\vdash		+		$.x \pm 0.030$	DRW BY: DATE: PART NAME: SJ 1/23/18 HOSE KIT-JAYCO ALANTE 158-178WB
in any manner that may constitute a detriment directly or indirectly to Days Corporation. Acceptance of this will be					ANG. ± 1/2* REMOVE ALL BURRS AND	APP'D BY DATE: PAGE: DWG NO.: REV:
construed as an agreement of the above.					SHARP EDGES .015 MAX	- - 1 0F 2 P70109 A



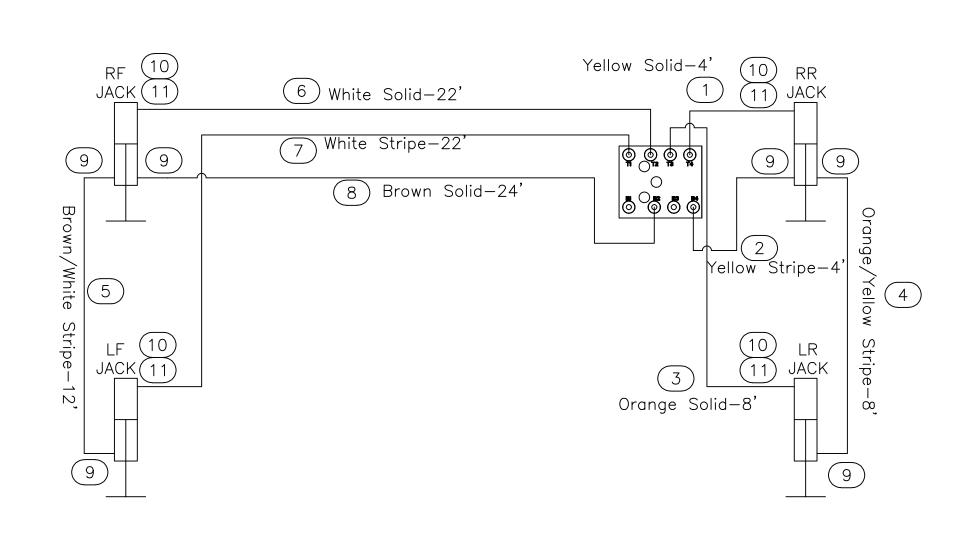
Formalia com 55169 COUNTY ROAD 3	#	REVISIONS	BY:	DATE:	UNLESS OTHERWISE	TITLE USED ON:
Equalizer 55169 COUNTY ROAD 3 ELKHART, IN 46515	Α	Brown Solid changes from 20' to 22'	S	10/4/19	SPECIFIED: TOLERANCES:	JAYCO HOSE CHART ALANTE
NOTICE - This drawing, including principles of design, is the					.XXX ± 0.010	SIZE SCALE MATERIAL A 1: 1 A S NOTED
property of Days Corporation, Elkhart, Indiana, with the	Ш		\perp		.XX ± 0.010 .X ± 0.030	DRW BY: DATE: PART NAME:
agreement that it is not to be reproduced, copied, or loaned in any manner that may constitute a detriment directly or	Ш				ANG. ± 1/2*	SJ 1/23/18 HOSE KIT-JAYCO ALANTE 158-178WB
indirectly to Days Corporation. Acceptance of this will be	Ш				REMOVE ALL BURRS AN	
construed as an agreement of the above.					SHARP EDGES .015 MAX	2 OF 2 P70109 A

	70110 PARTS LIST										
ITEM	PART#	DESCRIPTION	QUAN	COLOR CODE	LOCATION						
1	2459	HOSE-4'	1	YELLOW SOLID	PUMP PORT T4 TO TOP OF RR JACK						
2	2459	HOSE-4'	1	YELLOW STRIPE	PUMP PORT B4 TO BOTTOM OF RR JACK						
3	2463	HOSE-8'	1	ORANGE SOLID	PUMP PORT T3 TO TOP OF LR JACK						
4	2463	HOSE-8'	1	ORANGE STRIPE/YELLOW STRIPE	BOTTOM OF LR JACK TO BOTTOM OF RR JACK						
5	2467	HOSE-12'	1	BROWN STRIPE/WHITE STRIPE	BOTTOM OF LF JACK TO BOTTOM OF RF JACK						
6	2476	HOSE-22'	1	WHITE SOLID	PUMP PORT T2 TO TOP OF RF JACK						
7	2476	HOSE-22'	1	WHITE STRIPE	PUMP PORT B2 TO BOTTOM OF RF JACK						
8	2478	HOSE-24'	1	BROWN SOLID	PUMP PORT T1 TO TOP OF LF JACK						

ITEM	PART#	DESCRIPTION	QUAN
9	1124	FITTING-#4 JIC X #4 OR MALE 90	6
10	1190	FITTING-#4 X #4 JIC SWIVEL 90	4
11	1403	FITTING-RESTRICTOR #6 X #4-042" ORIFICE	4



Formal Agence 55169 COUNTY ROAD 3	L# I	REVISIONS	BY:	DATE:		TITLE USED ON:
Equalizer 55169 COUNTY ROAD 3 ELKHART, IN 46515					SPECIFIED:	JAYCO HOSE CHART ALANTE
4	П				TOLERANCES: .XXX ± 0.010	SIZE SCALE MATERIAL
NOTICE — This drawing, including principles of design, is the	\vdash		\vdash		.XX ± 0.010	A 1: 1AS NOTED
property of Days Corporation, Elkhart, Indiana, with the	\sqcup		\sqcup		.x ± 0.030	DRW BY: DATE: PART NAME:
agreement that it is not to be reproduced, copied, or loaned	Ш				ANG. ± 1/2*	DRW BY: DATE: PART NAME: SJ 1/24/18 HOSE KIT-JAYCO ALANTE 190-228WB
in any manner that may constitute a detriment directly or indirectly to Days Corporation. Acceptance of this will be					REMOVE ALL BURRS AND	
construed as an agreement of the above.					SHARP EDGES .015 MAX	(- - 1 OF 2 P70110 -



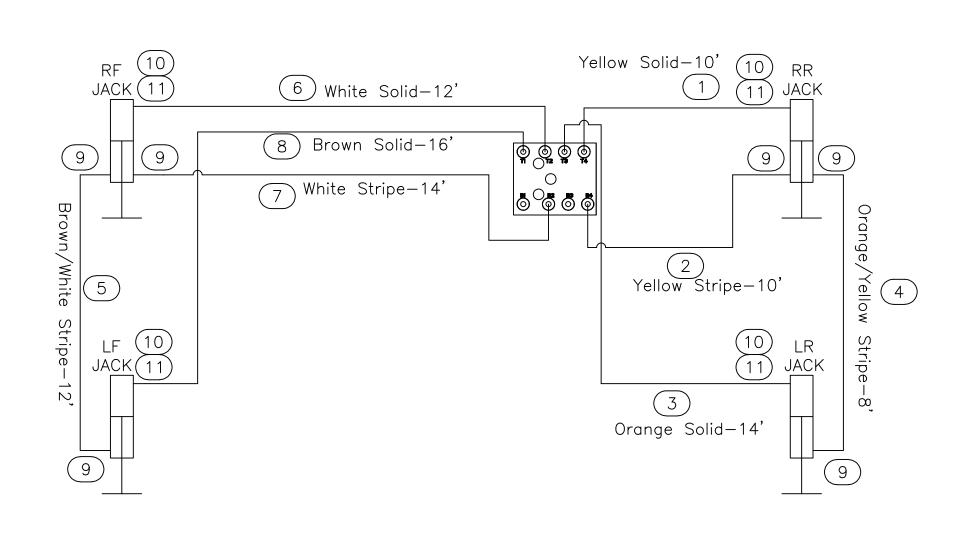
Popular Line com 55169 COUNTY ROAD 3	#	REVISIONS	BY:	DATE:	UNLESS OTHERWISE	TITLE	USED ON:
Equalizer 55169 COUNTY ROAD 3 ELKHART, IN 46515					SPECIFIED: TOLERANCES:	JAYCO HOSE CHA	RT ALANTE
NOTION This descript including actual law of decision in the					.XXX ± 0.010	SIZE SCALE MATERIAL A 1: 1 A	NOTED
NOTICE — This drawing, including principles of design, is the property of Days Corporation, Elkhart, Indiana, with the					.XX ± 0.010 .X ± 0.030	DRW BY: DATE:	PART NAME:
agreement that it is not to be reproduced, copied, or loaned in any manner that may constitute a detriment directly or					ANG. ± 1/2*	SJ 1/24/18	HOSE KIT-JAYCO ALANTE 190-228WB
indirectly to Days Corporation. Acceptance of this will be					REMOVE ALL BURRS AND		PAGE: DWG_NO.: REV:
construed as an agreement of the above.					SHARP EDGES .015 MAX	9- -	2 OF 2 P70110 -

	70111 PARTS LIST										
ITEM	PART#	DESCRIPTION	QUAN	COLOR CODE	LOCATION						
1	2465	HOSE-10'	1	YELLOW SOLID	PUMP PORT T4 TO TOP OF RR JACK						
2	2465	HOSE-10'	1	YELLOW STRIPE	PUMP PORT B4 TO BOTTOM OF RR JACK						
3	2469	HOSE-14'	1	ORANGE SOLID	PUMP PORT T3 TO TOP OF LR JACK						
4	2463	HOSE-8'	1	ORANGE STRIPE/YELLOW STRIPE	BOTTOM OF LR JACK TO BOTTOM OF RR JACK						
5	2467	HOSE-12'	1	BROWN STRIPE/WHITE STRIPE	BOTTOM OF LF JACK TO BOTTOM OF RF JACK						
6	2467	HOSE-12'	1	WHITE SOLID	PUMP PORT T2 TO TOP OF RF JACK						
7	2469	HOSE-14'	1	WHITE STRIPE	PUMP PORT B2 TO BOTTOM OF RF JACK						
8	2471	HOSE-16'	1	BROWN SOLID	PUMP PORT T1 TO TOP OF LF JACK						

	REQUIRED JACK FITTINGS											
ITEM	PART#	DESCRIPTION	QUAN									
9	1124	FITTING-#4 JIC X #4 OR MALE 90	6									
10	1190	FITTING-#4 X #4 JIC SWIVEL 90	4									
11	1403	FITTING-RESTRICTOR #6 X #4-042" ORIFICE	4									



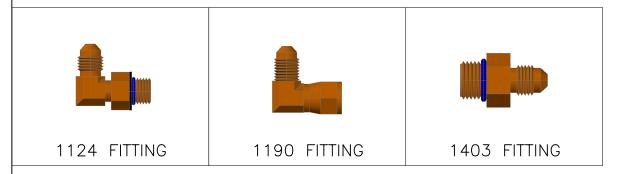
Foundament 55169 COUNTY ROAD 3	#	REVISIONS	BY:	DATE:	UNLESS OTHERWISE	TITLE USED ON:
Equalizer S5169 COUNTY ROAD 3 ELKHART, IN 46515	Α	WHITE STRIPE HOSE WAS 12'	SJ	3/21/18	SPECIFIED: TOLERANCES:	JAYCO HOSE CHART ALANTE
NOTICE - This drawing, including principles of design, is the	\Box				.XXX ± 0.010	SIZE SCALE MATERIAL A 1: 1 A S NOTED
property of Days Corporation, Elkhart, Indiana, with the	\vdash		_		.XX ± 0.010 .X ± 0.030	DRW BY: DATE: PART NAME: SJ 1/24/18 HOSE KIT-JAYCO ALANTE 190-FRONT PUMP
agreement that it is not to be reproduced, copied, or loaned in any manner that may constitute a detriment directly or	\vdash		_		ANG. ± 1/2*	
indirectly to Days Corporation. Acceptance of this will be	\vdash		-		REMOVE ALL BURRS AND SHARP EDGES .015 MAX	PAGE: DWG NO.: REV:
construed as an agreement of the above.					SHARP EDGES .015 MAX	



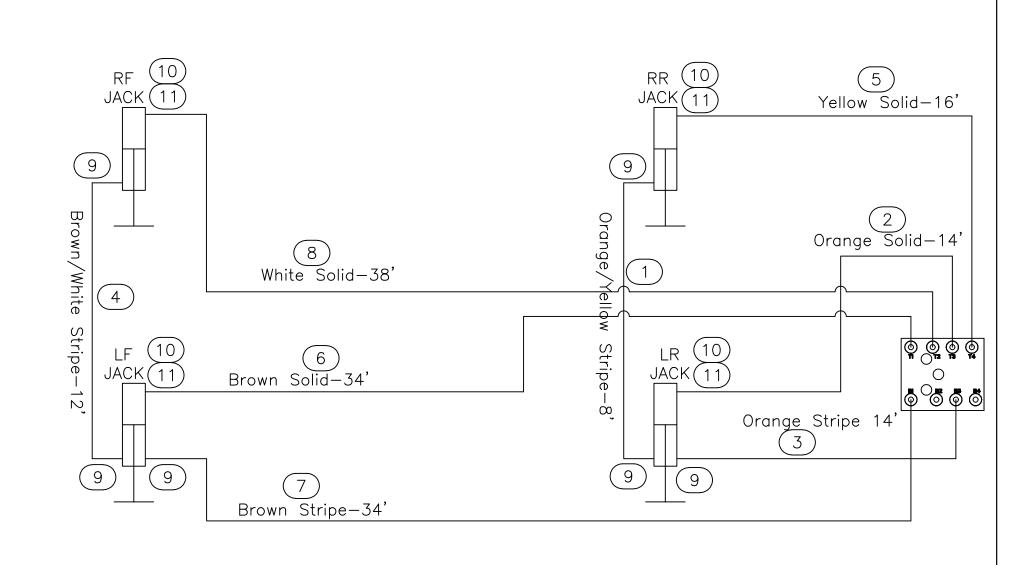
Formalia com 55169 COUNTY ROAD 3	#	REVISIONS	BY:	DATE:	UNLESS OTHERWISE	TITLE USED ON:
Equalizer 55169 COUNTY ROAD 3 ELKHART, IN 46515	Α	WHITE STRIPE HOSE WAS 12'	SJ	3/21/18	SPECIFIED: TOLERANCES:	JAYCO HOSE CHART ALANTE
NOTICE — This drawing, including principles of design, is the					.XXX ± 0.010	SIZE SCALE MATERIAL A 1: 1 AS NOTED
property of Days Corporation, Elkhart, Indiana, with the	\sqcup				.XX ± 0.010 .X ± 0.030	DRW BY: DATE: PART NAME:
agreement that it is not to be reproduced, copied, or loaned in any manner that may constitute a detriment directly or	\sqcup				ANG. ± 1/2*	SJ 1/24/18 HOSE KIT-JAYCO ALANTE 190-FRONT PUMP
indirectly to Days Corporation. Acceptance of this will be	Ш		Ш		REMOVE ALL BURRS ANI	
construed as an agreement of the above.					SHARP EDGES .015 MA	<u> </u>

			7	70112 PARTS LIST	
ITEM	PART#	DESCRIPTION	QUAN	COLOR CODE	LOCATION
1	2463	HOSE-8'	1	ORANGE STRIPE/YELLOW STRIPE	BOTTOM OF LR JACK TO BOTTOM OF RR JACK
2	2469	HOSE-14'	1	ORANGE SOLID	PUMP PORT T3 TO TOP OF LR JACK
3	2469	HOSE-14'	1	ORANGE STRIPE	PUMP PORT B3 TO BOTTOM OF LR JACK
4	2467	HOSE-12'	1	BROWN STRIPE/WHITE STRIPE	BOTTOM OF LF JACK TO BOTTOM OF RF JACK
5	2471	HOSE-16'	1	YELLOW SOLID	PUMP PORT T4 TO TOP OF RR JACK
6	2484	HOSE-34'	1	BROWN SOLID	PUMP PORT T1 TO TOP OF LF JACK
7	2484	HOSE-34'	1	BROWN STRIPE	PUMP PORT B1 TO BOTTOM OF LF JACK
8	2488	HOSE-38'	1	WHITE SOLID	PUMP PORT T2 TO TOP OF RF JACK

	REQUIRED JACK FITTINGS								
ITEM	PART#	DESCRIPTION	QUAN						
9	1124	FITTING-#4 JIC X #4 OR MALE 90	6						
10	1190	FITTING-#4 X #4 JIC SWIVEL 90	4						
11	1403	FITTING-RESTRICTOR #6 X #4-042" ORIFICE	4						



Equalizer 55169 COUNTY ROAD 3 ELKHART, IN 46515	#	REVISIONS	BY:	DATE:	UNLESS OTHERWISE	TITLE		USED ON:
Eyuuuzu Elkhart, in 46515	A	ORA. & ORA. STRP were 8', YEL was 10',	SJ	3/21/18				RT PRECEPT/EMBLEM
NOTICE THE RESIDENCE OF	Ш	BRN. & BRN. STRP were 26', WHITE was 28'] .XXX ± 0.010	SIZE SCA	LE MATERIAL	NOTED
NOTICE — This drawing, including principles of design, is the property of Days Corporation, Elkhart, Indiana, with the	В	BROWN STRIPE changed from 28' to 30'	SJ	5/2/18	$.XX \pm 0.010$	DRW BY:	IDATE:	PART NAME:
agreement that it is not to be reproduced, copied, or loaned	С	BROWN SOLID changed from 28' to 30'	SJ	7/9/18	.X ± 0.030 ANG. ± 1/2*	ISJ B1:	1/23/18	HOSE KIT-JAYCO PRECEPT/EMBLEM 190-228WB
in any manner that may constitute a detriment directly or indirectly to Days Corporation. Acceptance of this will be		WHITE SOLID changed from 30' to 34'	SJ		REMOVE ALL BURRS AND	APP'D BY	DATE:	PAGE: DWG NO.: REV:
construed as an agreement of the above.	E	All hoses except the crossovers increased by 4'	SJ	10/28/20	SHARP EDGES .015 MAX	_	-	1 0F 2 P70112 E



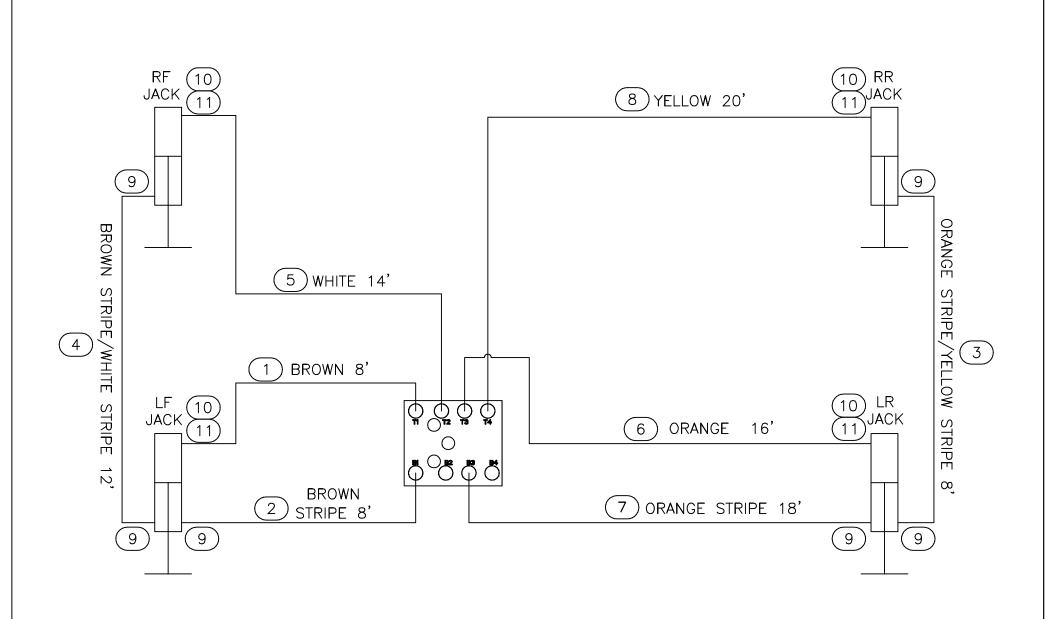
Formalia on 55169 COUNTY ROAD 3	#	REVISIONS	BY:	DATE:	UNLESS OTHERWISE	TITLE		USED ON:
Equalizer 55169 COUNTY ROAD 3 ELKHART, IN 46515	Ā	ORA. & ORA. STRP were 8', YEL was 10',	SJ	3/21/18	SPECIFIED:		<u>) HOSE CHA</u>	RT PRECEPT / EMBLEM
		BRN. & BRN. STRP were 26', WHITE was 28'			TOLERANCES: .XXX ± 0.010	SIZE SCA	LE MATERIAL	NOTED
NOTICE — This drawing, including principles of design, is the property of Days Corporation, Elkhart, Indiana, with the	В	BROWN STRIPE changed from 28' to 30'	SJ	5/2/18	.XX ± 0.010	DRW BY:	IDATE:	PART NAME:
agreement that it is not to be reproduced, copied, or loaned	C	BROWN SOLID changed from 28' to 30'	SJ	7/9/18	.X ± 0.030 ANG. ± 1/2*	SJ BI:	1/23/18	HOSE KIT-JAYCO PRECEPT/EMBLEM 190-228WB
in any manner that may constitute a detriment directly or indirectly to Days Corporation. Acceptance of this will be	۵	WHITE SOLID changed from 30' to 34'	SJ		REMOVE ALL BURRS ANI	APP'D B	7 7	PAGE: DWG NO.: REV:
construed as an agreement of the above.	E	All hoses except the crossovers increased by 4'	SJ	10/28/20	SHARP EDGES .015 MAX	-	_	<u> 2 0F 2 P70112 </u>

			-/	70239 PARTS LIST	
ITEM	PART#	DESCRIPTION	QUAN	COLOR CODE	LOCATION
1	2463	HOSE-8'	1	BROWN SOLID	PUMP PORT T1 TO TOP OF LF JACK
2	2463	HOSE-8'	1	BROWN STRIPE	PUMP PORT B1 TO BOTTOM OF LF JACK
3	2463	HOSE-8'	1	ORANGE STRIPE/YELLOW STRIPE	BOTTOM OF LR JACK TO BOTTOM OF RR JACK
4	2467	HOSE-12'	1	BROWN STRIPE/WHITE STRIPE	BOTTOM OF LF JACK TO BOTTOM OF RF JACK
5	2469	HOSE-14'	1	WHITE SOLID	PUMP PORT T2 TO TOP OF RF JACK
6	2471	HOSE-16'	1	ORANGE SOLID	PUMP PORT T3 TO TOP OF LR JACK
7	2473	HOSE-18'	1	ORANGE STRIPE	PUMP PORT B3 TO BOTTOM OF LR JACK
8	2475	HOSE-20'	1	YELLOW SOLID	PUMP PORT T4 TO TOP OF RR JACK

	REQUIRED JACK FITTINGS										
ITEM	PART#	DESCRIPTION	QUAN								
9	1124	FITTING-#4 JIC X #4 OR MALE 90	6								
10	1190	FITTING-#4 X #4 JIC SWIVEL 90	4								
11	1403	FITTING-RESTRICTOR #6 X #4-042" ORIFICE	4								



Formalia on 55169 COUNTY ROAD 3	#	REVISIONS	BY:	DATE:	UNLESS OTHERWISE	TITLE		USED ON:
Equalizer 55169 COUNTY ROAD 3 ELKHART, IN 46515					SPECIFIED: TOLERANCES:) HOSE CHA	.RT ALANTE 190 WB DS FRONT PUMP
4					.XXX ± 0.010		LE MATERIAL	
NOTICE — This drawing, including principles of design, is the property of Days Corporation, Elkhart, Indiana, with the					$.XX \pm 0.010$	A 1:	IDATE:	PART NAME:
agreement that it is not to be reproduced, copied, or loaned					$.X \pm 0.030$ ANG. $\pm 1/2^{\circ}$	DRW BY:	6/21/19	HOSE KIT-JAYCO ALANTE 190-FRONT DS PUMP
in any manner that may constitute a detriment directly or indirectly to Days Corporation. Acceptance of this will be					REMOVE ALL BURRS AND	APP'D BY		PAGE: DWG NO.: REV:
construed as an agreement of the above.					SHARP EDGES .015 MAX	<u> </u>	_	1 0F 2 P70239



Formalia on 55169 COUNTY ROAD 3	#	REVISIONS	BY:	DATE:		TITLE		USED ON:
Equalizer SS169 COUNTY ROAD 3 ELKHART, IN 46515					TOI EDANIOEO		HOSE CHA	ART ALANTE 190 WB DS FRONT PUMP
NOTICE - This drawing, including principles of design, is the					.XXX ± 0.010	SIZE SCA Δ 1·	LE MATERIAL 1	NOTED
property of Days Corporation, Elkhart, Indiana, with the	\perp		\sqcup		.XX ± 0.010 .X ± 0.030	DRW BY:	DATE:	PART NAME:
agreement that it is not to be reproduced, copied, or loaned in any manner that may constitute a detriment directly or	\Box		\sqcup		ANG. ± 1/2°	DRW BY:	6/21/19	HOSE KIT-JAYCO ALANTE 190-FRONT DS PUMP
indirectly to Days Corporation. Acceptance of this will be			$\perp \perp$		REMOVE ALL BURRS AND		DATE:	PAGE: DWG_NO.: REV:
construed as an agreement of the above.					SHARP EDGES .015 MAX	-	-	2 0F 2 P70239 -

2

1

